

Department of the Treasury


Internal Revenue Service

Publication 463 Cat. No. 11081L

Travel, Entertainment, Gift, and Car Expenses

For use in preparing **2007** Returns

This publication is referenced in an endnote at the Bradford Tax Institute. CLICK HERE to go to the home page.



Get forms and other information faster and easier by:

Internet • www.irs.gov

Contents

| What's New | 2 |
|--|----------|
| Reminder | 2 |
| Introduction | 2 |
| 1. Travel | 2 |
| Traveling Away From Home | 3 |
| Tax Home | 3 |
| Family Home | 3 |
| Temporary Assignment or Job | 4 |
| What Travel Expenses Are Deductible? | 4 |
| Meals | 5 |
| Travel in the United States | 6 |
| Travel Outside the United | - |
| States | 7 8 |
| Conventions | 9 |
| 2. Entertainment | 9 |
| Directly-Related Test | 9 |
| | 10 |
| | 11 11 |
| What Entertainment Expenses | |
| Are Deductible? | 12 |
| What Entertainment Expenses Are Not Deductible? | 10 |
| | 13 |
| 3. Gifts | 13 |
| | 14 |
| | 15 |
| | 15 16 |
| | 24 |
| | 24 |
| 5. Recordkeeping | |
| How To Prove Expenses | 25 |
| What Are Adequate Records? | 25 |
| What If I Have Incomplete | |
| Records? | 26 |
| Separating and Combining Expenses | 27 |
| How Long To Keep | |
| Records and Receipts | |
| Examples of Records | 27 |
| 6. How To Report | |
| Where To Report | 21 |
| Employer | 28 |
| Reimbursements | |
| Accountable Plans | |
| Rules for Independent | 52 |
| Contractors and Clients | 32 |
| Completing Forms 2106 and 2106-EZ | 32 |
| | 32 33 |
| | 34 |
| 7. How To Get Tax Help | 40 |
| Appendices | |
| Index | |
| | - |

What's New

Standard mileage rate. For 2007, the standard mileage rate for the cost of operating your car for business use is 481/2 cents per mile.

Car expenses and use of the standard mileage rate are explained in chapter 4.

Limit on depreciation and section 179 deduction. For 2007, the first-year limit on depreciation and section 179 deduction for most vehicles has increased to \$3,060. For trucks and vans, the first-year limit remains \$3,260. There is no longer a higher limit for electric cars. Depreciation limits are explained in chapter 4.

Reminder

Photographs of missing children. The Internal Revenue Service is a proud partner with the National Center for Missing and Exploited Children. Photographs of missing children selected by the Center may appear in this publication on pages that would otherwise be blank. You can help bring these children home by looking at the photographs and calling 1-800-THE-LOST (1-800-843-5678) if you recognize a child.

Introduction

You may be able to deduct the ordinary and necessary business-related expenses you have for

- Travel.
- Entertainment,
- · Gifts. or
- Transportation.

An ordinary expense is one that is common and accepted in your field of trade, business, or profession. A necessary expense is one that is helpful and appropriate for your business. An expense does not have to be required to be considered necessary.

This publication explains:

- · What expenses are deductible,
- How to report them on your return,
- · What records you need to prove your expenses, and
- · How to treat any expense reimbursements you may receive.

Who should use this publication. You should read this publication if you are an employee or a sole proprietor who has business-related travel, entertainment, gift, or transportation expenses.

Users of employer-provided vehicles. If an employer-provided vehicle was available for your use, you received a fringe benefit. Generally, your employer must include the value of the use or availability in your income as pay. However, there are exceptions if the use of the vehicle qualifies as a working condition fringe benefit (such as the use of a qualified nonpersonal use vehicle).

A working condition fringe benefit is any property or service provided to you by your employer for which you could deduct the cost as an employee business expense if you had paid for it.

A qualified nonpersonal use vehicle is one that is not likely to be used more than minimally for personal purposes because of its design. See Qualified nonpersonal use vehicles under Actual Car Expenses in chapter 4.

For information on how to report your car expenses that your employer did not provide or reimburse you for (such as when you pay for gas and maintenance for a car your employer provides), see Vehicle Provided by Your Employer in chapter 6.

Who does not need to use this publication. Partnerships, corporations, trusts, and employers who reimburse their employees for business expenses should refer to their tax form instructions and chapter 11 of Publication 535, Business Expenses, for information on deducting travel, meals, and entertainment expenses.

If you are an employee, you will not need to read this publication if all of the following are true.

- You fully accounted to your employer for your work-related expenses.
- · You received full reimbursement for your expenses.
- Your employer required you to return any excess reimbursement and you did so.
- There is no amount shown with a code "L" in box 12 of your Form W-2, Wage and Tax Statement.

If you meet all of these conditions, there is no need to show the expenses or the reimbursements on your return. If you would like more information on reimbursements and accounting to your employer, see chapter 6.

TIP

If you meet these conditions and your employer included reimbursements on your Form W-2 in error, ask your employer for a corrected Form W-2.

Volunteers. If you perform services as a volunteer worker for a qualified charity, you may be able to deduct some of your costs as a charitable contribution. See Out-of-Pocket Expenses in Giving Services in Publication 526, Charitable Contributions, for information on the expenses you can deduct.

Comments and suggestions. We welcome your comments about this publication and your suggestions for future editions.

You can write to us at the following address:

Internal Revenue Service Individual Forms and Publications Branch SE:W:CAR:MP:T:I 1111 Constitution Ave. NW. IR-6526 Washington, DC 20224

We respond to many letters by telephone. Therefore, it would be helpful if you would include your daytime phone number, including the area code, in your correspondence.

You can email us at *taxforms@irs.gov. (The asterisk must be included in the address.) Please put "Publications Comment" on the subject line. Although we cannot respond individually to each email, we do appreciate your feedback and will consider your comments as we revise our tax products.

Ordering forms and publications. Visit www.irs.gov/formspubs to download forms and publications, call 1-800-829-3676, or write to the address below and receive a response within 10 days after your request is received.

National Distribution Center P.O. Box 8903 Bloomington, IL 61702-8903

Tax questions. If you have a tax question, check the information available on www.irs.gov or call 1-800-829-1040. We cannot answer tax questions sent to either of the above addresses.

Useful Items

You may want to see:

Publication

- 225 Farmer's Tax Guide
- 529 **Miscellaneous Deductions**
- □ 535 **Business Expenses**
- □ 946 How To Depreciate Property
- 1542 Per Diem Rates

Form (and Instructions)

- Schedule A (Form 1040) Itemized Deductions
- Schedule C (Form 1040) Profit or Loss From Business
- Schedule C-EZ (Form 1040) Net Profit From Business
- **Schedule F (Form 1040)** Profit or Loss From Farming
- **2106** Employee Business Expenses
- □ 2106-EZ Unreimbursed Employee **Business Expenses**
- **4562** Depreciation and Amortization See chapter 7, How To Get Tax Help, for information about getting these publications and forms.

Travel

If you temporarily travel away from your tax home, you can use this chapter to determine if you have deductible travel expenses.

- This chapter discusses:
- Traveling away from home,
- · Temporary assignment or job, and

• What travel expenses are deductible.

It also discusses the standard meal allowance, rules for travel inside and outside the United States, luxury water travel, and deductible convention expenses.

Travel expenses defined. For tax purposes, travel expenses are the ordinary and necessary expenses of traveling away from home for your business, profession, or job.

An ordinary expense is one that is common and accepted in your field of trade, business, or profession. A necessary expense is one that is helpful and appropriate for your business. An expense does not have to be required to be considered necessary.

You will find examples of deductible travel expenses in Table 1-1, later.

Traveling Away From Home

You are traveling away from home if:

- Your duties require you to be away from the general area of your tax home (defined later) substantially longer than an ordinary day's work, and
- You need to sleep or rest to meet the demands of your work while away from home.

This rest requirement is not satisfied by merely napping in your car. You do not have to be away from your tax home for a whole day or from dusk to dawn as long as your relief from duty is long enough to get necessary sleep or rest.

Example 1. You are a railroad conductor. You leave your home terminal on a regularly scheduled round-trip run between two cities and return home 16 hours later. During the run, you have 6 hours off at your turnaround point where you eat two meals and rent a hotel room to get necessary sleep before starting the return trip. You are considered to be away from home.

Example 2. You are a truck driver. You leave your terminal and return to it later the same day. You get an hour off at your turnaround point to eat. Because you are not off to get necessary sleep and the brief time off is not an adequate rest period, you are not traveling away from home.

Members of the Armed Forces. If you are a member of the U.S. Armed Forces on a permanent duty assignment overseas, you are not traveling away from home. You cannot deduct your expenses for meals and lodging. You cannot deduct these expenses even if you have to maintain a home in the United States for your family members who are not allowed to accompany you overseas. If you are transferred from one permanent duty station to another, you may have deductible moving expenses, which are explained in Publication 521, Moving Expenses. A naval officer assigned to permanent duty aboard a ship that has regular eating and living facilities has a tax home aboard ship for travel expense purposes.

Tax Home

To determine whether you are traveling away from home, you must first determine the location of your tax home.

Generally, your tax home is your regular place of business or post of duty, regardless of where you maintain your family home. It includes the entire city or general area in which your business or work is located.

If you have more than one regular place of business, your tax home is your main place of business. See *Main place of business or work*, later.

If you do not have a regular or a main place of business because of the nature of your work, then your tax home may be the place where you regularly live. See *No main place of business or work*, later.

If you do not have a regular place of business or post of duty and there is no place where you regularly live, you are considered an itinerant (a transient) and your tax home is wherever you work. As an itinerant, you cannot claim a travel expense deduction because you are never considered to be traveling away from home.

Main place of business or work. If you have more than one place of work, consider the following when determining which one is your main place of business or work.

- The total time you ordinarily spend in each place.
- The level of your business activity in each place.
- Whether your income from each place is significant or insignificant.

Example. You live in Cincinnati where you have a seasonal job for 8 months each year and earn \$40,000. You work the other 4 months in Miami, also at a seasonal job, and earn \$15,000. Cincinnati is your main place of work because you spend most of your time there and earn most of your income there.

No main place of business or work. You may have a tax home even if you do not have a regular or main place of work. Your tax home may be the home where you regularly live.

Factors used to determine tax home. If you do not have a regular or main place of business or work, use the following three factors to determine where your tax home is.

- 1. You perform part of your business in the area of your main home and use that home for lodging while doing business in the area.
- 2. You have living expenses at your main home that you duplicate because your

business requires you to be away from that home.

 You have not abandoned the area in which both your historical place of lodging and your claimed main home are located; you have a member or members of your family living at your main home; or you often use that home for lodging.

If you satisfy all three factors, your tax home is the home where you regularly live. If you satisfy only two factors, you may have a tax home depending on all the facts and circumstances. If you satisfy only one factor, you are an itinerant; your tax home is wherever you work and you cannot deduct travel expenses.

Example 1. You are single and live in Boston in an apartment you rent. You have worked for your employer in Boston for a number of years. Your employer enrolls you in a 12-month executive training program. You do not expect to return to work in Boston after you complete your training.

During your training, you do not do any work in Boston. Instead, you receive classroom and on-the-job training throughout the United States. You keep your apartment in Boston and return to it frequently. You use your apartment to conduct your personal business. You also keep up your community contacts in Boston. When you complete your training, you are transferred to Los Angeles.

You do not satisfy factor (1) because you did not work in Boston. You satisfy factor (2) because you had duplicate living expenses. You also satisfy factor (3) because you did not abandon your apartment in Boston as your main home, you kept your community contacts, and you frequently returned to live in your apartment. You have a tax home in Boston.

Example 2. You are an outside salesperson with a sales territory covering several states. Your employer's main office is in Newark, but you do not conduct any business there. Your work assignments are temporary, and you have no way of knowing where your future assignments will be located. You have a room in your married sister's house in Dayton. You stay there for one or two weekends a year, but you do no work in the area. You do not pay your sister for the use of the room.

You do not satisfy any of the three factors listed earlier. You are an itinerant and have no tax home.

Tax Home Different From Family Home

If you (and your family) do not live at your tax home (defined earlier), you cannot deduct the cost of traveling between your tax home and your family home. You also cannot deduct the cost of meals and lodging while at your tax home. See *Example 1* that follows. If you are working temporarily in the same city where you and your family live, you may be considered as traveling away from home. See *Example 2*, below.

Example 1. You are a truck driver and you and your family live in Tucson. You are employed by a trucking firm that has its terminal in Phoenix. At the end of your long runs, you return to your home terminal in Phoenix and spend one night there before returning home. You cannot deduct any expenses you have for meals and lodging in Phoenix or the cost of traveling from Phoenix to Tucson. This is because Phoenix is your tax home.

Example 2. Your family home is in Pittsburgh, where you work 12 weeks a year. The rest of the year you work for the same employer in Baltimore. In Baltimore, you eat in restaurants and sleep in a rooming house. Your salary is the same whether you are in Pittsburgh or Baltimore.

Because you spend most of your working time and earn most of your salary in Baltimore, that city is your tax home. You cannot deduct any expenses you have for meals and lodging there. However, when you return to work in Pittsburgh, you are away from your tax home even though you stay at your family home. You can deduct the cost of your roundtrip between Baltimore and Pittsburgh. You can also deduct your part of your family's living expenses for meals and lodging while you are living and working in Pittsburgh.

Temporary Assignment or Job

You may regularly work at your tax home and also work at another location. It may not be practical to return to your tax home from this other location at the end of each work day.

Temporary assignment vs. indefinite assignment. If your assignment or job away from your main place of work is temporary, your tax home does not change. You are considered to be away from home for the whole period you are away from your main place of work. You can deduct your travel expenses if they otherwise qualify for deduction. Generally, a temporary assignment in a single location is one that is realistically expected to last (and does in fact last) for one year or less.

However, if your assignment or job is indefinite, the location of the assignment or job becomes your new tax home and you cannot deduct your travel expenses while there. An assignment or job in a single location is considered indefinite if it is realistically expected to last for more than one year, whether or not it actually lasts for more than one year.

If your assignment is indefinite, you must include in your income any amounts you receive from your employer for living expenses, even if they are called travel allowances and you account to your employer for them. You may be able to deduct the cost of relocating to your new tax home as a moving expense. See Publication 521 for more information. Exception for federal crime investigations or prosecutions. If you are a federal employee participating in a federal crime investigation or prosecution, you are not subject to the one-year rule. This means you may be able to deduct travel expenses even if you are away from your tax home for more than one year provided you meet the other requirements for deductibility.

For you to qualify, the Attorney General (or his or her designee) must certify that you are traveling:

- For the federal government,
- In a temporary duty status, and
- To investigate or prosecute, or provide support services for the investigation or prosecution of a federal crime.

Determining temporary or indefinite. You must determine whether your assignment is temporary or indefinite when you start work. If you expect an assignment or job to last for one year or less, it is temporary unless there are facts and circumstances that indicate otherwise. An assignment or job that is initially temporary may become indefinite due to changed circumstances. A series of assignments to the same location, all for short periods but that together cover a long period, may be considered an indefinite assignment.

The following examples illustrate whether an assignment or job is temporary or indefinite.

Example 1. You are a construction worker. You live and regularly work in Los Angeles. You are a member of a trade union in Los Angeles that helps you get work in the Los Angeles area. Because of a shortage of work, you took a job on a construction project in Fresno. Your job was scheduled to end in 8 months. The job actually lasted 10 months.

You realistically expected the job in Fresno to last 8 months. The job actually did last less than 1 year. The job is temporary and your tax home is still in Los Angeles.

Example 2. The facts are the same as in *Example 1,* except that you realistically expected the work in Fresno to last 18 months. The job actually was completed in 10 months.

Your job in Fresno is indefinite because you realistically expected the work to last longer than 1 year, even though it actually lasted less than 1 year. You cannot deduct any travel expenses you had in Fresno because Fresno became your tax home.

Example 3. The facts are the same as in *Example 1,* except that you realistically expected the work in Fresno to last 9 months. After 8 months, however, you were asked to remain for 7 more months (for a total actual stay of 15 months).

Initially, you realistically expected the job in Fresno to last for only 9 months. However, due to changed circumstances occurring after 8 months, it was no longer realistic for you to expect that the job in Fresno would last for one year or less. You can only deduct your travel expenses for the first 8 months. You cannot deduct any travel expenses you had after that time because Fresno became your tax home when the job became indefinite. Going home on days off. If you go back to your tax home from a temporary assignment on your days off, you are not considered away from home while you are in your hometown. You cannot deduct the cost of your meals and lodging there. However, you can deduct your travel expenses, including meals and lodging, while traveling between your temporary place of work and your tax home. You can claim these expenses up to the amount it would have cost you to stay at your temporary place of work.

If you keep your hotel room during your visit home, you can deduct the cost of your hotel room. In addition, you can deduct your expenses of returning home up to the amount you would have spent for meals had you stayed at your temporary place of work.

Probationary work period. If you take a job that requires you to move, with the understanding that you will keep the job if your work is satisfactory during a probationary period, the job is indefinite. You cannot deduct any of your expenses for meals and lodging during the probationary period.

What Travel Expenses Are Deductible?

Once you have determined that you are traveling away from your tax home, you can determine what travel expenses are deductible.

You can deduct ordinary and necessary expenses you have when you travel away from home on business. The type of expense you can deduct depends on the facts and your circumstances.

Table 1-1 summarizes travel expenses you may be able to deduct. You may have other deductible travel expenses that are not covered there, depending on the facts and your circumstances.



When you travel away from home on business, you should keep records of

all the expenses you have and any advances you receive from your employer. You can use a log, diary, notebook, or any other written record to keep track of your expenses. The types of expenses you need to record, along with supporting documentation, are described in Table 5-1 (see chapter 5).

Separating costs. If you have one expense that includes the costs of meals, entertainment, and other services (such as lodging or transportation), you must allocate that expense between the cost of meals and entertainment and the cost of other services. You must have a reasonable basis for making this allocation. For example, you must allocate your expenses if a hotel includes one or more meals in its room charge.

Travel expenses for another individual. If a spouse, dependent, or other individual goes with you (or your employee) on a business trip or to a business convention, you generally cannot deduct his or her travel expenses.

Employee. You can deduct the travel expenses of someone who goes with you if that person:

1. Is your employee,

Table 1-1. Travel Expenses You Can Deduct

This chart summarizes expenses you can deduct when you travel away from home for business purposes.

| IF you have expenses for | THEN you can deduct the cost of |
|---|---|
| transportation | travel by airplane, train, bus, or car between your home and your business destination. If you were provided with a ticket or you are riding free as a result of a frequent traveler or similar program, your cost is zero. If you travel by ship, see <i>Luxury Water Travel</i> and <i>Cruise</i> <i>Ships</i> (under <i>Conventions</i>) for additional rules and limits. |
| taxi, commuter bus, and airport limousine | fares for these and other types of transportation that take you between: The airport or station and your hotel, and The hotel and the work location of your customers or clients, your business meeting place, or your temporary work location. |
| baggage and shipping | sending baggage and sample or display material between your regular and temporary work locations. |
| car | operating and maintaining your car when traveling away from home on business. You can deduct actual expenses or the standard mileage rate, as well as business-related tolls and parking. If you rent a car while away from home on business, you can deduct only the business-use portion of the expenses. |
| lodging and meals | your lodging and meals if your business trip is overnight or long enough that you need to stop for sleep or rest to properly perform your duties. Meals include amounts spent for food, beverages, taxes, and related tips. See <i>Meals</i> for additional rules and limits. |
| cleaning | dry cleaning and laundry. |
| telephone | business calls while on your business trip. This includes business communication by fax machine or other communication devices. |
| tips | tips you pay for any expenses in this chart. |
| other | other similar ordinary and necessary expenses related to your business travel. These expenses might include transportation to or from a business meal, public stenographer's fees, computer rental fees, and operating and maintaining a house trailer. |

- 2. Has a bona fide business purpose for the travel, and
- 3. Would otherwise be allowed to deduct the travel expenses.

Business associate. If a business associate travels with you and meets the conditions in (2) and (3) above, you can deduct the travel expenses you have for that person. A business associate is someone with whom you could reasonably expect to actively conduct business. A business associate can be a current or prospective (likely to become) customer, client, supplier, employee, agent, partner, or professional advisor.

Bona fide business purpose. A bona fide business purpose exists if you can prove a real business purpose for the individual's presence. Incidental services, such as typing notes or assisting in entertaining customers, are not enough to make the expenses deductible.

Example. Jerry drives to Chicago on business and takes his wife, Linda, with him. Linda is not Jerry's employee. Linda occasionally types notes, performs similar services, and accompanies Jerry to luncheons and dinners. The performance of these services does not establish that her presence on the trip is necessary to the conduct of Jerry's business. Her expenses are not deductible.

Jerry pays \$199 a day for a double room. A single room costs \$149 a day. He can deduct the total cost of driving his car to and from Chicago, but only \$149 a day for his hotel room. If he uses public transportation, he can deduct only his fare.

Meals

You can deduct the cost of meals in either of the following situations.

- It is necessary for you to stop for substantial sleep or rest to properly perform your duties while traveling away from home on business.
- The meal is business-related entertainment.

Business-related entertainment is discussed in chapter 2. The following discussion deals only with meals that are not business-related enter-tainment.

Lavish or extravagant. You cannot deduct expenses for meals that are lavish or extravagant. An expense is not considered lavish or extravagant if it is reasonable based on the facts and circumstances. Expenses will not be disallowed merely because they are more than a fixed dollar amount or take place at deluxe restaurants, hotels, nightclubs, or resorts. **50% limit on meals.** You can figure your meals expense using either of the following methods.

- Actual cost.
- The standard meal allowance.

Both of these methods are explained below. But, regardless of the method you use, you generally can deduct only 50% of the unreimbursed cost of your meals.

If you are reimbursed for the cost of your meals, how you apply the 50% limit depends on whether your employer's reimbursement plan was accountable or nonaccountable. If you are not reimbursed, the 50% limit applies whether the unreimbursed meal expense is for business travel or business entertainment. Chapter 2 discusses the 50% limit in more detail, and chapter 6 discusses accountable and nonaccountable plans.

Actual Cost

You can use the actual cost of your meals to figure the amount of your expense before reimbursement and application of the 50% deduction limit. If you use this method, you must keep records of your actual cost.

Standard Meal Allowance

Generally, you can use the "standard meal allowance" method as an alternative to the actual cost method. It allows you to use a set amount for your daily meals and incidental expenses (M&IE), instead of keeping records of your actual costs. The set amount varies depending on where and when you travel. In this publication, "standard meal allowance" refers to the federal rate for M&IE, discussed later under *Amount of standard meal allowance*. If you use the standard meal allowance, you still must keep records to prove the time, place, and business purpose of your travel. See the recordkeeping rules for travel in chapter 5.

Incidental expenses. The term "incidental expenses" means:

- Fees and tips given to porters, baggage carriers, bellhops, hotel maids, stewards or stewardesses and others on ships, and hotel servants in foreign countries,
- Transportation between places of lodging or business and places where meals are taken, if suitable meals can be obtained at the temporary duty site, and
- Mailing costs associated with filing travel vouchers and payment of employer-sponsored charge card billings.

Incidental expenses do not include expenses for laundry, cleaning and pressing of clothing, lodging taxes, or the costs of telegrams or telephone calls.

Incidental expenses only method. You can use an optional method (instead of actual cost) for deducting incidental expenses only. The amount of the deduction is \$3 a day for incidental expenses paid or incurred for travel away from home in 2007. You can use this method

only if you did not pay or incur any meal expenses. You cannot use this method on any day that you use the standard meal allowance. This method is subject to the proration rules for partial days. See Travel for days you depart and return, later in this chapter.



Federal employees should refer to the Federal Travel Regulations at www. gsa.gov. Click on "Federal Travel Regulation (FTR)" for changes affecting claims for reimbursement of these expenses.

50% limit may apply. If you use the standard meal allowance method for meal expenses and you are not reimbursed or you are reimbursed under a nonaccountable plan, you can generally deduct only 50% of the standard meal allowance. If you are reimbursed under an accountable plan and you are deducting amounts that are more than your reimbursements, you can deduct only 50% of the excess amount. The 50% limit is discussed in more detail in chapter 2, and accountable and nonaccountable plans are discussed in chapter 6.



There is no optional standard lodging amount similar to the standard meal allowance. Your allowable lodging expense deduction is your actual cost.

Who can use the standard meal allowance. You can use the standard meal allowance whether you are an employee or self-employed, and whether or not you are reimbursed for your traveling expenses.

Use of the standard meal allowance for other travel. You can use the standard meal allowance to figure your meal expenses when you travel in connection with investment and other income-producing property. You can also use it to figure your meal expenses when you travel for qualifying educational purposes. You cannot use the standard meal allowance to figure the cost of your meals when you travel for medical or charitable purposes.

Amount of standard meal allowance. The standard meal allowance is the federal M&IE rate. For travel in 2007, the rate for most small localities in the United States is \$39 a day from January 1, 2007, through December 31, 2007.

Most major cities and many other localities in the United States are designated as high-cost areas, qualifying for higher standard meal allowances. These rates are listed in Publication 1542, which is available on the Internet at www. irs.gov.



You can also find this information (organized by state) on the Internet at www.gsa.gov. Click on "Per Diem Rates," then select "2007" for the period January 1, 2007 - September 30, 2007, and select "2008" for the period October 1, 2007 - December 31, 2007. However, you can apply the rates in effect before October 1, 2007, for expenses of all travel within the United States for 2007 instead of the updated rates. You must consistently use either the rates for the first 9 months of

ber 1, 2007, through December 31, 2007. If you travel to more than one location in one day, use the rate in effect for the area where you stop for sleep or rest. If you work in the transportation industry, however, see Special rate for transportation workers, later.

2007 or the updated rates for the period of Octo-

Standard meal allowance for areas outside the continental United States. The standard meal allowance rates above do not apply to travel in Alaska, Hawaii, or any other location outside the continental United States. The Department of Defense establishes per diem rates for Alaska, Hawaii, Puerto Rico, American Samoa, Guam, Midway, the Northern Mariana Islands, the U.S. Virgin Islands, Wake Island and other non-foreign areas outside the continental United States. The Department of State establishes per diem rates for all other foreign areas.



You can access per diem rates for non-foreign areas outside the continental United States at:

http://perdiem.hqda.pentagon.mil/perdiem/ perdiemrates.html. You can access all other foreign per diem rates at:

www.state.gov/travelandbusiness.

Special rate for transportation workers. You can use a special standard meal allowance if you work in the transportation industry. You are in the transportation industry if your work:

- · Directly involves moving people or goods by airplane, barge, bus, ship, train, or truck, and
- · Regularly requires you to travel away from home and, during any single trip, usually involves travel to areas eligible for different standard meal allowance rates.

If this applies to you, you can claim a standard meal allowance of \$52 a day (\$58 for travel outside the continental United States) from January 1, 2007, through December 31, 2007.

Using the special rate for transportation workers eliminates the need for you to determine the standard meal allowance for every area where you stop for sleep or rest. If you choose to use the special rate for any trip, you must use the special rate (and not use the regular standard meal allowance rates) for all trips you take that year.

Travel for days you depart and return. For both the day you depart for and the day you return from a business trip, you must prorate the standard meal allowance (figure a reduced amount for each day). You can do so by one of two methods.

- Method 1: You can claim 3/4 of the standard meal allowance.
- Method 2: You can prorate using any method that you consistently apply and that is in accordance with reasonable business practice.

Example. Jen is employed in New Orleans as a convention planner. In March, her employer sent her on a 3-day trip to Washington, DC, to attend a planning seminar. She left her home in New Orleans at 10 a.m. on Wednesday and arrived in Washington, DC, at 5:30 p.m. After spending two nights there, she flew back to New Orleans on Friday and arrived back home at 8:00 p.m. Jen's employer gave her a flat amount to cover her expenses and included it with her wages.

Under Method 1, Jen can claim 21/2 days of the standard meal allowance for Washington, DC: 3/4 of the daily rate for Wednesday and

Friday (the days she departed and returned), and the full daily rate for Thursday.

Under Method 2, Jen could also use any method that she applies consistently and that is in accordance with reasonable business practice. For example, she could claim 3 days of the standard meal allowance even though a federal employee would have to use Method 1 and be limited to only 21/2 days.

Travel in the United States

The following discussion applies to travel in the United States. For this purpose, the United States includes the 50 states and the District of Columbia. The treatment of your travel expenses depends on how much of your trip was business related and on how much of your trip occurred within the United States. See Part of Trip Outside the United States, later.

Trip Primarily for Business

You can deduct all of your travel expenses if your trip was entirely business related. If your trip was primarily for business and, while at your business destination, you extended your stay for a vacation, made a personal side trip, or had other personal activities, you can deduct your business-related travel expenses. These expenses include the travel costs of getting to and from your business destination and any business-related expenses at your business destination.

Example. You work in Atlanta and take a business trip to New Orleans. On your way home, you stop in Mobile to visit your parents. You spend \$1,070 for the 9 days you are away from home for travel, meals, lodging, and other travel expenses. If you had not stopped in Mobile, you would have been gone only 6 days, and your total cost would have been \$920. You can deduct \$920 for your trip, including the cost of round-trip transportation to and from New Orleans. The deduction for your meals is subject to the 50% limit on meals mentioned earlier.

Trip Primarily for Personal Reasons

If your trip was primarily for personal reasons, such as a vacation, the entire cost of the trip is a nondeductible personal expense. However, you can deduct any expenses you have while at your destination that are directly related to your business.

A trip to a resort or on a cruise ship may be a vacation even if the promoter advertises that it is primarily for business. The scheduling of incidental business activities during a trip, such as viewing videotapes or attending lectures dealing with general subjects, will not change what is really a vacation into a business trip.

Part of Trip Outside the United States

If part of your trip is outside the United States, use the rules described later in this chapter under Travel Outside the United States for that part of the trip. For the part of your trip that is inside the United States, use the rules for travel in the United States. Travel outside the United States does not include travel from one point in the United States to another point in the United States. The following discussion can help you determine whether your trip was entirely within the United States.

Public transportation. If you travel by public transportation, any place in the United States where that vehicle makes a scheduled stop is a point in the United States. Once the vehicle leaves the last scheduled stop in the United States on its way to a point outside the United States, you apply the rules under *Travel Outside the United States*.

Example. You fly from New York to Puerto Rico with a scheduled stop in Miami. You return to New York nonstop. The flight from New York to Miami is in the United States, so only the flight from Miami to Puerto Rico is outside the United States. Because there are no scheduled stops between Puerto Rico and New York, all of the return trip is outside the United States.

Private car. Travel by private car in the United States is travel between points in the United States, even though you are on your way to a destination outside the United States.

Example. You travel by car from Denver to Mexico City and return. Your travel from Denver to the border and from the border back to Denver is travel in the United States, and the rules in this section apply. The rules under *Travel Outside the United States* apply to your trip from the border to Mexico City and back to the border.

Travel Outside the United States

If any part of your business travel is outside the United States, some of your deductions for the cost of getting to and from your destination may be limited. For this purpose, the United States includes the 50 states and the District of Columbia.

How much of your travel expenses you can deduct depends in part upon how much of your trip outside the United States was business related.

Travel Entirely for Business or Considered Entirely for Business

You can deduct all your travel expenses of getting to and from your business destination if your trip is entirely for business or considered entirely for business.

Travel entirely for business. If you travel outside the United States and you spend the entire time on business activities, you can deduct all of your travel expenses.

Travel considered entirely for business. Even if you did not spend your entire time on business activities, your trip is considered entirely for business if you meet at least one of the following four exceptions.

Exception 1 - No substantial control. Your trip is considered entirely for business if you did not have substantial control over arranging the trip. The fact that you control the timing of your trip does not, by itself, mean that you have substantial control over arranging your trip.

You do not have substantial control over your trip if you:

- Are an employee who was reimbursed or paid a travel expense allowance,
- Are not related to your employer, and
- Are not a managing executive.

"Related to your employer" is defined later in chapter 6 under *Per Diem and Car Allowances.*

A "managing executive" is an employee who has the authority and responsibility, without being subject to the veto of another, to decide on the need for the business travel.

A self-employed person generally has substantial control over arranging business trips.

Exception 2 - Outside United States no more than a week. Your trip is considered entirely for business if you were outside the United States for a week or less, combining business and nonbusiness activities. One week means seven consecutive days. In counting the days, do not count the day you leave the United States, but do count the day you return to the United States.

Example. You traveled to Brussels primarily for business. You left Denver on Tuesday and flew to New York. On Wednesday, you flew from New York to Brussels, arriving the next morning. On Thursday and Friday, you had business discussions, and from Saturday until Tuesday, you were sightseeing. You flew back to New York, arriving Wednesday afternoon. On Thursday, you flew back to Denver.

Although you were away from your home in Denver for more than a week, you were not outside the United States for more than a week. This is because the day you depart does not count as a day outside the United States.

You can deduct your cost of the round-trip flight between Denver and Brussels. You can also deduct the cost of your stay in Brussels for Thursday and Friday while you conducted business. However, you cannot deduct the cost of your stay in Brussels from Saturday through Tuesday because those days were spent on nonbusiness activities.

Exception 3 - Less than 25% of time on personal activities. Your trip is considered entirely for business if:

- You were outside the United States for more than a week, and
- You spent less than 25% of the total time you were outside the United States on nonbusiness activities.

For this purpose, count both the day your trip began and the day it ended.

Example. You flew from Seattle to Tokyo, where you spent 14 days on business and 5 days on personal matters. You then flew back to Seattle. You spent one day flying in each direction.

Because only 5/21 (less than 25%) of your total time abroad was for nonbusiness activities, you can deduct as travel expenses what it would have cost you to make the trip if you had not engaged in any nonbusiness activity. The amount you can deduct is the cost of the

round-trip plane fare and 16 days of meals (subject to the 50% limit), lodging, and other related expenses.

Exception 4 - Vacation not a major consid eration. Your trip is considered entirely for business if you can establish that a personal vacation was not a major consideration, even if you have substantial control over arranging the trip.

Travel Primarily for Business

If you travel outside the United States primarily for business but spend some of your time on other activities, you generally cannot deduct all of your travel expenses. You can only deduct the business portion of your cost of getting to and from your destination. You must allocate the costs between your business and other activities to determine your deductible amount. See *Travel allocation rules*, later.

You do not have to allocate your travel expenses if you meet one of the four exceptions listed earlier under Travel considered entirely for business. In those cases, you can deduct the total cost of getting to and from your destination.

Travel allocation rules. If your trip outside the United States was primarily for business, you must allocate your travel time on a day-to-day basis between business days and nonbusiness days. The days you depart from and return to the United States are both counted as days outside the United States.

To figure the deductible amount of your round-trip travel expenses, use the following fraction. The numerator (top number) is the total number of business days outside the United States. The denominator (bottom number) is the total number of travel days outside the United States.

Counting business days. Your business days include transportation days, days your presence was required, days you spent on business, and certain weekends and holidays.

Transportation day. Count as a business day any day you spend traveling to or from a business destination. However, if because of a nonbusiness activity you do not travel by a direct route, your business days are the days it would take you to travel a reasonably direct route to your business destination. Extra days for side trips or nonbusiness activities cannot be counted as business days.

Presence required. Count as a business day any day your presence is required at a particular place for a specific business purpose. Count it as a business day even if you spend most of the day on nonbusiness activities.

Day spent on business. If your principal activity during working hours is pursuit of your trade or business, count the day as a business day. Also, count as a business day any day you are prevented from working because of circumstances beyond your control.

Certain weekends and holidays. Count weekends, holidays, and other necessary standby days as business days if they fall between business days. But if they follow your business meetings or activity and you remain at

your business destination for nonbusiness or personal reasons, do not count them as business days.

Example 1. Your tax home is New York City. You travel to Quebec, where you have a business appointment on Friday. You have another appointment on the following Monday. Because your presence was required on both Friday and Monday, they are business days. Because the weekend is between business days, Saturday and Sunday are counted as business days. This is true even though you use the weekend for sightseeing, visiting friends, or other nonbusiness activity.

Example 2. If, in *Example 1*, you had no business in Quebec after Friday, but stayed until Monday before starting home, Saturday and Sunday would be nonbusiness days.

Nonbusiness activity on the way to or from your business destination. If you stopped for a vacation or other nonbusiness activity either on the way from the United States to your business destination, or on the way back to the United States from your business destination, you must allocate part of your travel expenses to the nonbusiness activity.

The part you must allocate is the amount it would have cost you to travel between the point where travel outside the United States begins and your nonbusiness destination and a return to the point where travel outside the United States ends.

You determine the nonbusiness portion of that expense by multiplying it by a fraction. The numerator of the fraction is the number of nonbusiness days during your travel outside the United States and the denominator is the total number of days you spend outside the United States.

Example. You live in New York. On May 4 you flew to Paris to attend a business conference that began on May 5. The conference ended at noon on May 14. That evening you flew to Dublin where you visited with friends until the afternoon of May 21, when you flew directly home to New York. The primary purpose for the trip was to attend the conference.

If you had not stopped in Dublin, you would have arrived home the evening of May 14. You did not meet any of the exceptions that would allow you to consider your travel entirely for business. May 4 through May 14 (11 days) are business days and May 15 through May 21 (7 days) are nonbusiness days.

You can deduct the cost of your meals (subject to the 50% limit), lodging, and other business-related travel expenses while in Paris.

You cannot deduct your expenses while in Dublin. You also cannot deduct $^{7}/_{18}$ of what it would have cost you to travel round-trip between New York and Dublin.

You paid \$450 to fly from New York to Paris, \$200 to fly from Paris to Dublin, and \$500 to fly from Dublin back to New York. Round trip airfare from New York to Dublin would have been \$850.

You figure the deductible part of your air travel expenses by subtracting $^{7/_{18}}$ of the round-trip fare and other expenses you would have had in traveling directly between New York and Dublin (\$850 \times $^{7/_{18}}$ = \$331) from your total expenses in traveling from New York to Paris to

Dublin and back to New York (\$450 + \$200 + \$500 = \$1,150).

Your deductible air travel expense is 819 (1,150 - 331).

Nonbusiness activity at, near, or beyond business destination. If you had a vacation or other nonbusiness activity at, near, or beyond your business destination, you must allocate part of your travel expenses to the nonbusiness activity.

The part you must allocate is the amount it would have cost you to travel between the point where travel outside the United States begins and your business destination and a return to the point where travel outside the United States ends.

You determine the nonbusiness portion of that expense by multiplying it by a fraction. The numerator of the fraction is the number of nonbusiness days during your travel outside the United States and the denominator is the total number of days you spend outside the United States.

None of your travel expenses for nonbusiness activities at, near, or beyond your business destination are deductible.

Example. Assume that the dates are the same as in the previous example but that instead of going to Dublin for your vacation, you fly to Venice, Italy, for a vacation.

You cannot deduct any part of the cost of your trip from Paris to Venice and return to Paris. In addition, you cannot deduct $7/_{18}$ of the airfare and other expenses from New York to Paris and back to New York.

You can deduct ^{11/18} of the round-trip plane fare and other travel expenses from New York to Paris, plus your meals (subject to the 50% limit), lodging, and any other business expenses you had in Paris. (Assume these expenses total \$900). If the round-trip plane fare and other travel-related expenses (such as food during the trip) are \$800 from New York to Paris, you can deduct travel costs of \$489 (¹¹/₁₈ × \$800), plus the full \$900 for the expenses you had in Paris.

Other methods. You can use another method of counting business days if you establish that it more clearly reflects the time spent on other than business activities outside the United States.

Travel Primarily for Personal Reasons

If you travel outside the United States primarily for vacation or for investment purposes, the entire cost of the trip is a nondeductible personal expense. If you spend some time attending brief professional seminars or a continuing education program, you can deduct your registration fees and other expenses you have that are directly related to your business.

Example. The university from which you graduated has a continuing education program for members of its alumni association. This program consists of trips to various foreign countries where academic exercises and conferences are set up to acquaint individuals in most occupations with selected facilities in several regions of the world. However, none of the

conferences are directed toward specific occupations or professions. It is up to each participant to seek out specialists and organizational settings appropriate to his or her occupational interests.

Three-hour sessions are held each day over a 5-day period at each of the selected overseas facilities where participants can meet with individual practitioners. These sessions are composed of a variety of activities including workshops, mini-lectures, role playing, skill development, and exercises. Professional conference directors schedule and conduct the sessions. Participants can choose those sessions they wish to attend.

You can participate in this program since you are a member of the alumni association. You and your family take one of the trips. You spend about 2 hours at each of the planned sessions. The rest of the time you go touring and sightseeing with your family. The trip lasts less than 1 week.

Your travel expenses for the trip are not deductible since the trip was primarily a vacation. However, registration fees and any other incidental expenses you have for the five planned sessions you attended that are directly related and beneficial to your business are deductible business expenses. These expenses should be specifically stated in your records to ensure proper allocation of your deductible business expenses.

Luxury Water Travel

If you travel by ocean liner, cruise ship, or other form of luxury water transportation for business purposes, there is a daily limit on the amount you can deduct. The limit is twice the highest federal per diem rate allowable at the time of your travel. (Generally, the federal per diem is the amount paid to federal government employees for daily living expenses when they travel away from home, but in the United States, for business purposes.)

Daily limit on luxury water travel. The highest federal per diem rate allowed and the daily limit for luxury water travel in 2007 is shown in the following table.

| 2007 Dates | Highest Federal <u>Per Diem</u> | Daily Limit on Luxury Water Travel |
|--------------------|---------------------------------------|--|
| Jan. 1 – March 31 | \$365 | \$730 |
| April 1 – April 30 | 289 | 578 |
| May 1 – May 31 | 278 | 556 |
| June 1 – August 31 | 288 | 576 |
| Sept. 1 - Sept. 30 | 338 | 676 |
| Oct. 1 - Nov. 30 | 375 | 750 |
| Dec. 1 – Dec. 31 | 381 | 762 |

Example. Caroline, a travel agent, traveled by ocean liner from New York to London, England, on business in May. Her expense for the 6-day cruise was \$3,900. Caroline's deduction for the cruise cannot exceed \$3,336 (6 days \times \$556 daily limit).

Meals and entertainment. If your expenses for luxury water travel include separately stated amounts for meals or entertainment, those amounts are subject to the 50% limit on meals

and entertainment before you apply the daily limit. For a discussion of the 50% limit, see chapter 2.

Example. In the previous example, Caroline's luxury water travel had a total cost of \$3,900. Of that amount, \$1,700 was separately stated as meals and entertainment. Caroline, who is self-employed, is not reimbursed for any of her travel expenses. Caroline figures her deductible travel expenses as follows.

| Meals and entertainment \$1,700 50% limit ×.50 Allowable meals & entertainment \$850 Other travel expenses +2,200 Allowable cost before the daily limit | |
|---|---------|
| Daily limit for May 2007 \$ 556 Times number of days × 6 Maximum luxury water travel deduction | |
| Amount of allowable deduction | \$3,050 |

Caroline's deduction for her cruise is limited to \$3,050, even though the limit on luxury water travel is higher.

Not separately stated. If your meal or entertainment charges are not separately stated or are not clearly identifiable, you do not have to allocate any portion of the total charge to meals or entertainment.

Exceptions

The daily limit on luxury water travel (discussed earlier) does not apply to expenses you have to attend a convention, seminar, or meeting on board a cruise ship. See Cruise Ships under Conventions Held Outside the North American Area.

Conventions

You can deduct your travel expenses when you attend a convention if you can show that your attendance benefits your trade or business. You cannot deduct the travel expenses for your family

If the convention is for investment, political, social, or other purposes unrelated to your trade or business, you cannot deduct the expenses.



Your appointment or election as a delegate does not, in itself, determine whether you can deduct travel expenses. You can deduct your travel expenses

only if your attendance is connected to your own trade or business.

Convention agenda. The convention agenda or program generally shows the purpose of the convention. You can show your attendance at the convention benefits your trade or business by comparing the agenda with the official duties and responsibilities of your position. The agenda does not have to deal specifically with your official duties and responsibilities; it will be enough if the agenda is so related to your position that it shows your attendance was for business purposes.

Conventions Held Outside the North American Area

You cannot deduct expenses for attending a convention, seminar, or similar meeting held outside the North American area unless:

- The meeting is directly related to vour trade or business, and
- · It is as reasonable to hold the meeting outside the North American area as in it.

If the meeting meets these requirements, you also must satisfy the rules for deducting expenses for business trips in general, discussed earlier under Travel Outside the United States.

North American area. The North American area includes the following locations.

American Samoa Antigua and Barbuda Aruba Bahamas Baker Island Barbados Bermuda Canada Costa Rica Dominica Dominican Republic Grenada Guam Guvana Honduras Howland Island Jamaica Jarvis Island

Kingman Reef Marshall Islands Mexico Micronesia Midway Islands Netherlands Antilles¹ Northern Mariana Islands Palau Palmyra Atoll Puerto Rico Saint Lucia² Trinidad and Tobago USA U.S. Virgin Islands Wake Island

Johnston Island

¹For expenses in attending a convention that began after March 21, 2007.

²Not included in the North American area with respect to conventions that began after April 4, 2007, except with respect to nonrefundable contractual obligations in existence on that date.

The North American area also includes U.S. islands, cays, and reefs that are possessions of the United States and not part of the fifty states or the District of Columbia.

Reasonableness test. The following factors are taken into account to determine if it was reasonable to hold the meeting outside the North American area.

- · The purpose of the meeting and the activities taking place at the meeting.
- · The purposes and activities of the sponsoring organizations or groups.
- The homes of the active members of the sponsoring organizations and the places at which other meetings of the sponsoring organizations or groups have been or will be held.
- Other relevant factors you may present.

Cruise Ships

You can deduct up to \$2,000 per year of your expenses of attending conventions, seminars, or similar meetings held on cruise ships. All ships that sail are considered cruise ships.

You can deduct these expenses only if all of the following requirements are met.

1. The convention, seminar, or meeting is directly related to your trade or business.

- 2. The cruise ship is a vessel registered in the United States.
- 3. All of the cruise ship's ports of call are in the United States or in possessions of the United States.
- 4. You attach to your return a written statement signed by you that includes information about:
 - a. The total days of the trip (not including the days of transportation to and from the cruise ship port),
 - b. The number of hours each day that you devoted to scheduled business activities, and
 - c. A program of the scheduled business activities of the meeting.
- 5. You attach to your return a written statement signed by an officer of the organization or group sponsoring the meeting that includes:
 - a. A schedule of the business activities of each day of the meeting, and
 - b. The number of hours you attended the scheduled business activities.

2.

Entertainment

You may be able to deduct business-related entertainment expenses you have for entertaining a client, customer, or employee. The rules and definitions are summarized in Table 2-1.

You can deduct entertainment expenses only if they are both ordinary and necessary and meet one of the following tests.

- Directly-related test.
- Associated test.

Both of these tests are explained later.

An ordinary expense is one that is common and accepted in your field of trade, business, or profession. A necessary expense is one that is helpful and appropriate for your business. An expense does not have to be required to be considered necessary.

The amount you can deduct for entertainment expenses may be limited. Generally, you can deduct only 50% of your unreimbursed entertainment expenses. This limit is discussed later under 50% Limit.

Directly-Related Test

To meet the directly-related test for entertainment expenses (including entertainment-related meals), you must show that:

Table 2–1 When Are Entertainment Expenses Deductible?

| | 1 |
|-----------------|---|
| General rule | You can deduct ordinary and necessary expenses to entertain a client, customer, or employee if the expenses meet the directly-related test or the associated test. |
| Definitions | Entertainment includes any activity generally considered to provide entertainment, amusement, or recreation, and includes meals provided to a customer or client. An ordinary expense is one that is common and accepted in your field of business, trade, or profession. A necessary expense is one that is helpful and appropriate, |
| Tests to be met | Directly-related test |
| | Entertainment took place in a clear business setting, or Main purpose of entertainment was the active conduct of business, and You did engage in business with the person during the entertainment period, and You had more than a general expectation of getting income or some other specific business benefit. |
| | Associated test |
| | Entertainment is associated with your trade or business, and Entertainment directly precedes or follows a substantial business discussion. |
| Other rules | You cannot deduct the cost of your meal as an entertainment expense if you are claiming the meal as a travel expense. You cannot deduct expenses that are lavish or extravagant under the circumstances. You generally can deduct only 50% of your unreimbursed entertainment expenses (see 50% Limit). |

- · The main purpose of the combined business and entertainment was the active conduct of business,
- · You did engage in business with the person during the entertainment period, and
- You had more than a general expectation of getting income or some other specific business benefit at some future time.

Business is generally not considered to be the main purpose when business and entertainment are combined on hunting or fishing trips, or on vachts or other pleasure boats. Even if you show that business was the main purpose, you generally cannot deduct the expenses for the use of an entertainment facility. See Entertainment facilities under What Entertainment Expenses Are Not Deductible? later in this chapter.

You must consider all the facts, including the nature of the business transacted and the reasons for conducting business during the entertainment. It is not necessary to devote more time to business than to entertainment. However, if the business discussion is only incidental to the entertainment, the entertainment expenses do not meet the directly-related test.



You do not have to show that business income or other business benefit actually resulted from each entertainment expense.

Clear business setting. If the entertainment takes place in a clear business setting and is for your business or work, the expenses are considered directly related to your business or work. The following situations are examples of entertainment in a clear business setting.

- · Entertainment in a hospitality room at a convention where business goodwill is created through the display or discussion of business products.
- · Entertainment that is mainly a price rebate on the sale of your products (such as a restaurant owner providing an occasional free meal to a loyal customer).
- Entertainment of a clear business nature occurring under circumstances where there is no meaningful personal or social relationship between you and the persons entertained. An example is entertainment of business and civic leaders at the opening of a new hotel or play when the purpose is to get business publicity rather than to create or maintain the goodwill of the persons entertained.

Expenses not considered directly related. Entertainment expenses generally are not considered directly related if you are not there or in situations where there are substantial distractions that generally prevent you from actively conducting business. The following are examples of situations where there are substantial distractions.

- A meeting or discussion at a nightclub, theater, or sporting event.
- A meeting or discussion during what is essentially a social gathering, such as a cocktail party.
- · A meeting with a group that includes persons who are not business associates at places such as cocktail lounges, country clubs, golf clubs, athletic clubs, or vacation resorts.

Associated Test

Even if your expenses do not meet the directly-related test, they may meet the associated test.

To meet the associated test for entertainment expenses (including entertainment-related meals), you must show that the entertainment is:

- · Associated with the active conduct of your trade or business, and
- · Directly before or after a substantial business discussion (defined later).

Associated with trade or business. Generally, an expense is associated with the active conduct of your trade or business if you can show that you had a clear business purpose for having the expense. The purpose may be to get new business or to encourage the continuation of an existing business relationship.

Substantial business discussion. Whether a business discussion is substantial depends on the facts of each case. A business discussion will not be considered substantial unless you can show that you actively engaged in the discussion, meeting, negotiation, or other business transaction to get income or some other specific business benefit.

The meeting does not have to be for any specified length of time, but you must show that the business discussion was substantial in relation to the meal or entertainment. It is not necessary that you devote more time to business than to entertainment. You do not have to discuss business during the meal or entertainment.

Meetings at conventions. You are considered to have a substantial business discussion if you attend meetings at a convention or similar event, or at a trade or business meeting sponsored and conducted by a business or professional organization. However, your reason for attending the convention or meeting must be to further your trade or business. The organization that sponsors the convention or meeting must schedule a program of business activities that is the main activity of the convention or meeting.

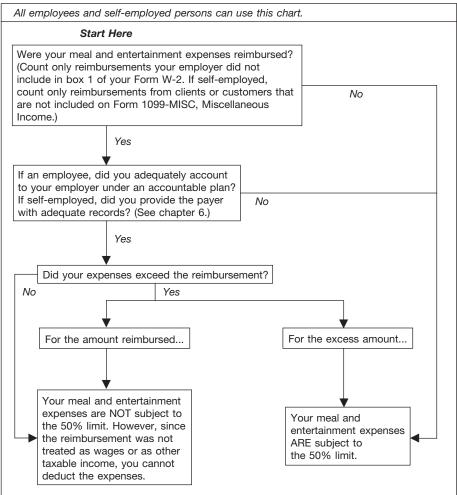
Directly before or after business discussion. If the entertainment is held on the same day as the business discussion, it is considered to be held directly before or after the business discussion.

If the entertainment and the business discussion are not held on the same day, you must consider the facts of each case to see if the associated test is met. Among the facts to consider are the place, date, and duration of the business discussion. If you or your business associates are from out of town, you must also consider the dates of arrival and departure, and the reasons the entertainment and the discussion did not take place on the same day.

Example. A group of business associates comes from out of town to your place of business to hold a substantial business discussion. If you entertain those business guests on the evening before the business discussion, or on the evening of the day following the business discussion, the entertainment generally is considered to be held directly before or after the

Figure A. Does the 50% Limit Apply to Your Expenses?

There are exceptions to these rules. See Exceptions to the 50% Limit.



discussion. The expense meets the associated test.

50% Limit

In general, you can deduct only 50% of your business-related meal and entertainment expenses. (If you are subject to the Department of Transportation's "hours of service" limits, you can deduct a higher percentage. See *Individuals subject to "hours of service" limits*, later.)

The 50% limit applies to employees or their employers, and to self-employed persons (including independent contractors) or their clients, depending on whether the expenses are reimbursed.

Figure A summarizes the general rules explained in this section.

The 50% limit applies to business meals or entertainment expenses you have while:

- Traveling away from home (whether eating alone or with others) on business,
- Entertaining customers at your place of business, a restaurant, or other location, or
- Attending a business convention or reception, business meeting, or business luncheon at a club.

Included expenses. Expenses subject to the 50% limit include:

- Taxes and tips relating to a business meal or entertainment activity,
- Cover charges for admission to a nightclub,
- Rent paid for a room in which you hold a dinner or cocktail party, and
- Amounts paid for parking at a sports arena.

However, the cost of transportation to and from a business meal or a business-related entertainment activity is not subject to the 50% limit.

Application of 50% limit. The 50% limit on meal and entertainment expenses applies if the expense is otherwise deductible and is not covered by one of the exceptions discussed later.

The 50% limit also applies to certain meal and entertainment expenses that are not business related. It applies to meal and entertainment expenses you have for the production of income, including rental or royalty income. It also applies to the cost of meals included in deductible educational expenses.

When to apply the 50% limit. You apply the 50% limit after determining the amount that would otherwise qualify for a deduction. You first

have to determine the amount of meal and entertainment expenses that would be deductible under the other rules discussed in this publication.

Example 1. You spend \$200 for a business-related meal. If \$110 of that amount is not allowable because it is lavish and extravagant, the remaining \$90 is subject to the 50% limit. Your deduction cannot be more than \$45 ($50\% \times$ \$90).

Example 2. You purchase two tickets to a concert and give them to a client. You purchased the tickets through a ticket agent. You paid \$200 for the two tickets, which had a face value of \$80 each (\$160 total). Your deduction cannot be more than \$80 ($50\% \times 160).

Exceptions to the 50% Limit

Generally, business-related meal and entertainment expenses are subject to the 50% limit. *Figure A* can help you determine if the 50% limit applies to you.

Expenses not subject to 50% limit. Your meal or entertainment expense is not subject to the 50% limit if the expense meets one of the following exceptions.

1 - Employee's reimbursed expenses. If you are an employee, you are not subject to the 50% limit on expenses for which your employer reimburses you under an accountable plan. Accountable plans are discussed in chapter 6.

2 - **Self-employed.** If you are self-employed, your deductible meal and entertainment expenses are not subject to the 50% limit if all of the following requirements are met.

- You have these expenses as an independent contractor.
- Your customer or client reimburses you or gives you an allowance for these expenses in connection with services you perform.
- You provide adequate records of these expenses to your customer or client. (See chapter 5.)

In this case, your client or customer is subject to the 50% limit on the expenses.

Example. You are a self-employed attorney who adequately accounts for meal and entertainment expenses to a client who reimburses you for these expenses. You are not subject to the directly-related or associated test, nor are you subject to the 50% limit. If the client can deduct the expenses, the client is subject to the 50% limit.

If you (the contractor) have expenses for meals and entertainment related to providing services for a client but do not adequately account for and seek reimbursement from the client for those expenses, you are subject to the directly-related or associated test and to the 50% limit.

3 - Advertising expenses. You are not subject to the 50% limit if you provide meals, entertainment, or recreational facilities to the general public as a means of advertising or promoting goodwill in the community. For example, neither

the expense of sponsoring a television or radio show nor the expense of distributing free food and beverages to the general public is subject to the 50% limit.

4 - Sale of meals or entertainment. You are not subject to the 50% limit if you actually sell meals, entertainment, goods and services, or use of facilities to the public. For example, if you run a nightclub, your expense for the entertainment you furnish to your customers, such as a floor show, is not subject to the 50% limit.

5 - Charitable sports event. You are not subject to the 50% limit if you pay for a package deal that includes a ticket to a gualified charitable sports event. For the conditions the sports event must meet, see Exception for events that benefit charitable organizations under What Entertainment Expenses Are Deductible?, later.

Individuals subject to "hours of service" limits. You can deduct a higher percentage of your meal expenses while traveling away from your tax home if the meals take place during or incident to any period subject to the Department of Transportation's "hours of service" limits. The percentage is 75% for 2007.

Individuals subject to the Department of Transportation's "hours of service" limits include the following persons.

- · Certain air transportation workers (such as pilots, crew, dispatchers, mechanics, and control tower operators) who are under Federal Aviation Administration regulations.
- · Interstate truck operators and bus drivers who are under Department of Transportation regulations.
- · Certain railroad employees (such as engineers, conductors, train crews, dispatchers, and control operations personnel) who are under Federal Railroad Administration regulations.
- · Certain merchant mariners who are under Coast Guard regulations.

What Entertainment **Expenses** Are Deductible?

This section explains different types of entertainment expenses that you may be able to deduct.

Entertainment. Entertainment includes any activity generally considered to provide entertainment, amusement, or recreation. Examples include entertaining guests at nightclubs; at social, athletic, and sporting clubs; at theaters; at sporting events; on yachts; or on hunting, fishing, vacation, and similar trips.

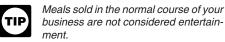
Entertainment also may include meeting personal, living, or family needs of individuals, such as providing meals, a hotel suite, or a car to customers or their families.

A meal as a form of entertainment. Entertainment includes the cost of a meal you provide to a customer or client, whether the meal is a part of other entertainment or by itself. A meal expense includes the cost of food, beverages,

taxes, and tips for the meal. To deduct an entertainment-related meal, you or your employee must be present when the food or beverages are provided.



You cannot claim the cost of your meal both as an entertainment expense and as a travel expense.



Deduction may depend on your type of business. Your kind of business may determine if a particular activity is considered entertainment. For example, if you are a dress designer and have a fashion show to introduce your new designs to store buyers, the show generally is not considered entertainment. This is because fashion shows are typical in your business. But, if you are an appliance distributor and hold a fashion show for the spouses of your retailers, the show generally is considered entertainment.

Separating costs. If you have one expense that includes the costs of entertainment, and other services (such as lodging or transportation), you must allocate that expense between the cost of entertainment and the cost of other services. You must have a reasonable basis for making this allocation. For example, you must allocate your expenses if a hotel includes entertainment in its lounge on the same bill with your room charge.

Taking turns paying for meals or entertainment. If a group of business acquaintances take turns picking up each others' meal or entertainment checks without regard to whether any business purposes are served, no member of the group can deduct any part of the expense.

Lavish or extravagant expenses. You cannot deduct expenses for entertainment that are lavish or extravagant. An expense is not considered lavish or extravagant if it is reasonable considering the facts and circumstances. Expenses will not be disallowed just because they are more than a fixed dollar amount or take place at deluxe restaurants, hotels, nightclubs, or resorts.

Allocating between business and nonbusiness. If you entertain business and nonbusiness individuals at the same event, you must divide your entertainment expenses between business and nonbusiness. You can deduct only the business part. If you cannot establish the part of the expense for each person participating, allocate the expense to each participant on a pro rata basis.

Example. You entertain a group of individuals that includes yourself, three business prospects, and seven social guests. Only 4/11 of the expense qualifies as a business entertainment expense. You cannot deduct the expenses for the seven social guests because those costs are nonbusiness expenses.

Trade association meetings. You can deduct entertainment expenses that are directly related to and necessary for attending business meetings or conventions of certain exempt organizations if the expenses of your attendance are related to your active trade or business. These

organizations include business leagues, chambers of commerce, real estate boards, trade associations, and professional associations.

Entertainment tickets. Generally, you cannot deduct more than the face value of an entertainment ticket, even if you paid a higher price. For example, you cannot deduct service fees you pay to ticket agencies or brokers or any amount over the face value of the tickets you pay to scalpers.

Exception for events that benefit charitable organizations. Different rules apply when the cost of a ticket to a sports event benefits a charitable organization. You can take into account the full cost you pay for the ticket, even if it is more than the face value, if all of the following conditions apply.

- The event's main purpose is to benefit a qualified charitable organization.
- The entire net proceeds go to the charity.
- · The event uses volunteers to perform substantially all the event's work.

The 50% limit on entertainment does TIP not apply to any expense for a package deal that includes a ticket to such a charitable sports event.

Example 1. You purchase tickets to a golf tournament organized by the local volunteer fire company. All net proceeds will be used to buy new fire equipment. The volunteers will run the tournament. You can deduct the entire cost of the tickets as a business expense if they otherwise qualify as an entertainment expense.

Example 2. You purchase tickets to a college football game through a ticket broker. After having a business discussion, you take a client to the game. Net proceeds from the game go to colleges that qualify as charitable organizations. However, since the colleges also pay individuals to perform services, such as coaching and recruiting, you can only use the face value of the tickets in determining your business deduction.

Skyboxes and other private luxury boxes. If you rent a skybox or other private luxury box for more than one event at the same sports arena, you generally cannot deduct more than the price of a nonluxury box seat ticket.

To determine whether a skybox has been rented for more than one event, count each game or other performance as one event. For example, renting a skybox for a series of playoff games is considered renting it for more than one event. All skyboxes you rent in the same arena, along with any rentals by related parties, are considered in making this determination.

Related parties include:

- · Family members (spouses, ancestors, and lineal descendants),
- · Parties who have made a reciprocal arrangement involving the sharing of skyboxes,
- Related corporations,
- A partnership and its principal partners, and
- · A corporation and a partnership with common ownership.

Example. You pay \$3,000 to rent a 10-seat skybox at Team Stadium for three baseball games. The cost of regular nonluxury box seats at each event is \$30 a seat. You can deduct (subject to the 50% limit) \$900 ((10 seats \times \$30 each) \times 3 events).

Food and beverages in skybox seats. If expenses for food and beverages are separately stated, you can deduct these expenses in addition to the amounts allowable for the skybox, subject to the requirements and limits that apply. The amounts separately stated for food and beverages must be reasonable. You cannot inflate the charges for food and beverages to avoid the limited deduction for skybox rentals.

What Entertainment Expenses Are Not Deductible?

This section explains different types of entertainment expenses that you generally may not be able to deduct.

Club dues and membership fees. You cannot deduct dues (including initiation fees) for membership in any club organized for:

- · Business,
- Pleasure,
- Recreation, or
- Other social purpose.

This rule applies to any membership organization if one of its principal purposes is either:

- To conduct entertainment activities for members or their guests, or
- To provide members or their guests with access to entertainment facilities, discussed later.

The purposes and activities of a club, not its name, will determine whether or not you can deduct the dues. You cannot deduct dues paid to:

- Country clubs,
- Golf and athletic clubs,
- Airline clubs,
- · Hotel clubs, and
- Clubs operated to provide meals under circumstances generally considered to be conducive to business discussions.

Entertainment facilities. Generally, you cannot deduct any expense for the use of an entertainment facility. This includes expenses for depreciation and operating costs such as rent, utilities, maintenance, and protection.

An entertainment facility is any property you own, rent, or use for entertainment. Examples include a yacht, hunting lodge, fishing camp, swimming pool, tennis court, bowling alley, car, airplane, apartment, hotel suite, or home in a vacation resort.

Out-of-pocket expenses. You can deduct out-of-pocket expenses, such as for food and

beverages, catering, gas, and fishing bait, that you provided during entertainment at a facility. These are not expenses for the use of an entertainment facility. However, these expenses are subject to the directly-related and associated tests and to the 50% limit, all discussed earlier.

Expenses for spouses. You generally cannot deduct the cost of entertainment for your spouse or for the spouse of a customer. However, you can deduct these costs if you can show that you had a clear business purpose, rather than a personal or social purpose, for providing the entertainment.

Example. You entertain a customer. The cost is an ordinary and necessary business expense and is allowed under the entertainment rules. The customer's spouse joins you because it is impractical to entertain the customer without the spouse. You can deduct the cost of entertaining the customer's spouse. If your spouse joins the party because the customer's spouse is present, the cost of the entertainment for your spouse is also deductible.

Gift or entertainment. Any item that might be considered either a gift or entertainment generally will be considered entertainment. However, if you give a customer packaged food or beverages that you intend the customer to use at a later date, treat it as a gift.

If you give a customer tickets to a theater performance or sporting event and you do not go with the customer to the performance or event, you have a choice. You can treat the tickets as either a gift or entertainment, whichever is to your advantage.

You can change your treatment of the tickets at a later date by filing an amended return. Generally, an amended return must be filed within 3 years from the date the original return was filed or within 2 years from the time the tax was paid, whichever is later.

If you go with the customer to the event, you must treat the cost of the tickets as an entertainment expense. You cannot choose, in this case, to treat the tickets as a gift.

3.

Gifts

If you give gifts in the course of your trade or business, you can deduct all or part of the cost. This chapter explains the limits and rules for deducting the costs of gifts.

\$25 limit. You can deduct no more than \$25 for business gifts you give directly or indirectly to each person during your tax year. A gift to a company that is intended for the eventual personal use or benefit of a particular person or a limited class of people will be considered an indirect gift to that particular person or to the individuals within that class of people who receive the gift.

If you give a gift to a member of a customer's family, the gift is generally considered to be an

indirect gift to the customer. This rule does not apply if you have a bona fide, independent business connection with that family member and the gift is not intended for the customer's eventual use.

If you and your spouse both give gifts, both of you are treated as one taxpayer. It does not matter whether you have separate businesses, are separately employed, or whether each of you has an independent connection with the recipient. If a partnership gives gifts, the partnership and the partners are treated as one taxpayer.

Example. Bob Jones sells products to Local Company. He and his wife, Jan, gave Local Company three cheese packages to thank them for their business. They paid \$80 for each package, or \$240 total. Three of Local Company's executives took the packages home for their families' use. Bob and Jan have no independent business relationship with any of the executives' other family members. They can deduct a total of \$75 (\$25 limit \times 3) for the cheese packages.

Incidental costs. Incidental costs, such as engraving on jewelry, or packaging, insuring, and mailing, are generally not included in determining the cost of a gift for purposes of the \$25 limit.

A cost is incidental only if it does not add substantial value to the gift. For example, the cost of gift wrapping is an incidental cost. However, the purchase of an ornamental basket for packaging fruit is not an incidental cost if the value of the basket is substantial compared to the value of the fruit.

Exceptions. The following items are not considered gifts for purposes of the \$25 limit.

- 1. An item that costs \$4 or less and:
 - a. Has your name clearly and permanently imprinted on the gift, and
 - b. Is one of a number of identical items you widely distribute. Examples include pens, desk sets, and plastic bags and cases.
- 2. Signs, display racks, or other promotional material to be used on the business premises of the recipient.

Gift or entertainment. Any item that might be considered either a gift or entertainment generally will be considered entertainment. However, if you give a customer packaged food or beverages that you intend the customer to use at a later date, treat it as a gift.

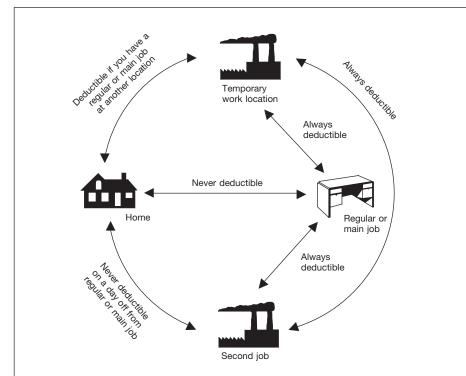
If you give a customer tickets to a theater performance or sporting event and you do not go with the customer to the performance or event, you have a choice. You can treat the cost of the tickets as either a gift expense or an entertainment expense, whichever is to your advantage.

You can change your treatment of the tickets at a later date by filing an amended return. Generally, an amended return must be filed within 3 years from the date the original return was filed or within 2 years from the time the tax was paid, whichever is later.

If you go with the customer to the event, you must treat the cost of the tickets as an entertainment expense. You cannot choose, in this case, to treat the cost of the tickets as a gift expense.

Figure B. When Are Transportation Expenses Deductible?

Most employees and self-employed persons can use this chart. (Do not use this chart if your home is your principal place of business. See *Office in the home*.)



Home: The place where you reside. Transportation expenses between your home and your main or regular place of work are personal commuting expenses.

Regular or main job: Your principal place of business. If you have more than one job, you must determine which one is your regular or main job. Consider the time you spend at each, the activity you have at each, and the income you earn at each.

Temporary work location: A place where your work assignment is realistically expected to last (and does in fact last) one year or less. Unless you have a regular place of business, you can only deduct your transportation expenses to a temporary work location <u>outside</u> your metropolitan area.

Second job: If you regularly work at two or more places in one day, whether or not for the same employer, you can deduct your transportation expenses of getting from one workplace to another. You cannot deduct your transportation costs between your home and a second job on a day off from your main job.

4.

Transportation

This chapter discusses expenses you can deduct for business transportation when you are not traveling away from home as defined in chapter 1. These expenses include the cost of transportation by air, rail, bus, taxi, etc., and the cost of driving and maintaining your car.

Transportation expenses include the ordinary and necessary costs of all of the following.

- Getting from one workplace to another in the course of your business or profession when you are traveling within the city or general area that is your tax home. Tax home is defined in chapter 1.
- Visiting clients or customers.

- Going to a business meeting away from your regular workplace.
- Getting from your home to a temporary workplace when you have one or more regular places of work. These temporary workplaces can be either within the area of your tax home or outside that area.

Transportation expenses do not include expenses you have while traveling away from home overnight. Those expenses are travel expenses which are discussed in chapter 1. However, if you use your car while traveling away from home overnight, use the rules in this chapter to figure your car expense deduction. See *Car Expenses*, later.

Illustration of transportation expenses.

Figure B illustrates the rules that apply for deducting transportation expenses when you have a regular or main job away from your home. You may want to refer to it when deciding whether you can deduct your transportation expenses.

Temporary work location. If you have one or more regular work locations away from your home and you commute to a temporary work location in the same trade or business, you can deduct the expenses of the daily round-trip transportation between your home and the temporary location, regardless of distance.

If your employment at a work location is realistically expected to last (and does in fact last) for 1 year or less, the employment is temporary unless there are facts and circumstances that would indicate otherwise.

If your employment at a work location is realistically expected to last for more than 1 year or if there is no realistic expectation that the employment will last for 1 year or less, the employment is not temporary, regardless of whether it actually lasts for more than 1 year.

If employment at a work location initially is realistically expected to last for 1 year or less, but at some later date the employment is realistically expected to last more than 1 year, that employment will be treated as temporary (unless there are facts and circumstances that would indicate otherwise) until your expectation changes. It will not be treated as temporary after the date you determine it will last more than 1 year.

If the temporary work location is beyond the general area of your regular place of work and you stay overnight, you are traveling away from home. You may have deductible travel expenses as discussed in chapter 1.

No regular place of work. If you have no regular place of work but ordinarily work in the metropolitan area where you live, you can deduct daily transportation costs between home and a temporary work site outside that metropolitan area.

Generally, a metropolitan area includes the area within the city limits and the suburbs that are considered part of that metropolitan area.

You cannot deduct daily transportation costs between your home and temporary work sites within your metropolitan area. These are nondeductible commuting expenses.

Two places of work. If you work at two places in one day, whether or not for the same employer, you can deduct the expense of getting from one workplace to the other. However, if for some personal reason you do not go directly from one location to the other, you cannot deduct more than the amount it would have cost you to go directly from the first location to the second.

Transportation expenses you have in going between home and a part-time job on a day off from your main job are commuting expenses. You cannot deduct them.

Armed Forces reservists. A meeting of an Armed Forces reserve unit is a second place of business if the meeting is held on a day on which you work at your regular job. You can deduct the expense of getting from one workplace to the other as just discussed under *Two places of work*.

You usually cannot deduct the expense if the reserve meeting is held on a day on which you do not work at your regular job. In this case, your transportation generally is a nondeductible commuting expense. However, you can deduct your transportation expenses if the location of the meeting is temporary and you have one or more regular places of work. If you ordinarily work in a particular metropolitan area but not at any specific location and the reserve meeting is held at a temporary location outside that metropolitan area, you can deduct your transportation expenses.

If you travel away from home overnight to attend a guard or reserve meeting, you can deduct your travel expenses. These expenses are discussed in chapter 1.

If you travel more than 100 miles away from home in connection with your performance of services as a member of the reserves, you may be able to deduct some of your reserve-related travel costs as an adjustment to gross income rather than as an itemized deduction. For more information, see *Armed Forces Reservists Traveling More Than 100 Miles From Home* under *Special Rules*, in chapter 6.

Commuting expenses. You cannot deduct the costs of taking a bus, trolley, subway, or taxi, or of driving a car between your home and your main or regular place of work. These costs are personal commuting expenses. You cannot deduct commuting expenses no matter how far your home is from your regular place of work. You cannot deduct commuting expenses even if you work during the commuting trip.

Example. You sometimes use your cell phone to make business calls while commuting to and from work. Sometimes business associates ride with you to and from work, and you have a business discussion in the car. These activities do not change the trip from personal to business. You cannot deduct your commuting expenses.

Parking fees. Fees you pay to park your car at your place of business are nondeductible commuting expenses. You can, however, deduct business-related parking fees when visiting a customer or client.

Advertising display on car. Putting display material that advertises your business on your car does not change the use of your car from personal use to business use. If you use this car for commuting or other personal uses, you still cannot deduct your expenses for those uses.

Car pools. You cannot deduct the cost of using your car in a nonprofit car pool. Do not include payments you receive from the passengers in your income. These payments are considered reimbursements of your expenses. However, if you operate a car pool for a profit, you must include payments from passengers in your income. You can then deduct your car expenses (using the rules in this publication).

Hauling tools or instruments. Hauling tools or instruments in your car while commuting to and from work does not make your car expenses deductible. However, you can deduct any additional costs you have for hauling tools or instruments (such as for renting a trailer you tow with your car).

Union members' trips from a union hall. If you get your work assignments at a union hall and then go to your place of work, the costs of getting from the union hall to your place of work are nondeductible commuting expenses. Although you need the union to get your work assignments, you are employed where you work, not where the union hall is located. **Office in the home.** If you have an office in your home that qualifies as a principal place of business, you can deduct your daily transportation costs between your home and another work location in the same trade or business. (See Publication 587, Business Use of Your Home, for information on determining if your home office qualifies as a principal place of business.)

Examples of deductible transportation. The following examples show when you can deduct transportation expenses based on the location of your work and your home.

Example 1. You regularly work in an office in the city where you live. Your employer sends you to a one-week training session at a different office in the same city. You travel directly from your home to the training location and return each day. You can deduct the cost of your daily round-trip transportation between your home and the training location.

Example 2. Your principal place of business is in your home. You can deduct the cost of round-trip transportation between your qualifying home office and your client's or customer's place of business.

Example 3. You have no regular office, and you do not have an office in your home. In this case, the location of your first business contact is considered your office. Transportation expenses between your home and this first contact are nondeductible commuting expenses. Transportation expenses between your last business contact and your home are also nondeductible commuting expenses. Although you cannot deduct the costs of these trips, you can deduct the costs of going from one client or customer to another.

Car Expenses

If you use your car for business purposes, you ordinarily can deduct car expenses. You generally can use one of the two following methods to figure your deductible expenses.

- Standard mileage rate.
- Actual car expenses.

If you use actual expenses to figure your deduction for a car you lease, there are rules that affect the amount of your lease payments that you can deduct. See *Leasing a Car*, later.

In this publication, "car" includes a van, pickup, or panel truck. For the definition of "car" for depreciation purposes, see *Car defined* under *Actual Car Expenses*, later.

You may be entitled to a tax credit for an alternative motor vehicle that you place in service during the year. The vehicle must meet certain requirements, and you do not have to use it in your business to qualify for the credit. However, you must reduce your basis for depreciation of the alternative motor vehicle by the amount of the credit you claim. See Depreciation Deduction, later, under Actual Car Expenses. For more information on alternative motor vehicles, see Form 8910, Alternative Motor Vehicle Credit.

Rural mail carriers. If you are a rural mail carrier, you may be able to treat the qualified reimbursement you received as your allowable expense. Because the qualified reimbursement is treated as paid under an accountable plan, your employer should not include the reimbursement in your income.

If your vehicle expenses are more than the amount of your reimbursement, you can deduct the unreimbursed expenses as an itemized deduction on Schedule A (Form 1040). You must complete Form 2106 and attach it to your Form 1040, U.S. Individual Income Tax Return.

A "qualified reimbursement" is the reimbursement you receive that meets both of the following conditions.

- It is given as an equipment maintenance allowance (EMA) to employees of the U.S. Postal Service.
- It is at the rate contained in the 1991 collective bargaining agreement. Any later agreement cannot increase the qualified reimbursement amount by more than the rate of inflation.

See your employer for information on your reimbursement.



If you are a rural mail carrier and received a qualified reimbursement, you cannot use the standard mileage rate.

Standard Mileage Rate

You may be able to use the standard mileage rate to figure the deductible costs of operating your car for business purposes. For 2007, the standard mileage rate for the cost of operating your car for business use is $481/_2$ cents per mile.



If you use the standard mileage rate for a year, you cannot deduct your actual car expenses for that year. You cannot

deduct depreciation, lease payments, maintenance and repairs, gasoline (including gasoline taxes), oil, insurance, or vehicle registration fees. See Choosing the standard mileage rate and Standard mileage rate not allowed, later.

You generally can use the standard mileage rate whether or not you are reimbursed and whether or not any reimbursement is more or less than the amount figured using the standard mileage rate. See chapter 6 for more information on reimbursements.

Choosing the standard mileage rate. If you want to use the standard mileage rate for a car you own, you must choose to use it in the first year the car is available for use in your business. Then in later years, you can choose to use either the standard mileage rate or actual expenses.

If you want to use the standard mileage rate for a car you lease, you must use it for the entire lease period. For leases that began on or before December 31, 1997, the standard mileage rate must be used for the entire portion of the lease period (including renewals) that is after 1997.

You must make the choice to use the standard mileage rate by the due date (including extensions) of your return. You cannot revoke the choice. However, in later years, you can switch from the standard mileage rate to the actual expenses method. If you change to the actual expenses method in a later year, but before your car is fully depreciated, you have to estimate the remaining useful life of the car and use straight line depreciation.

For more information about depreciation included in the standard mileage rate, see *Exception* under *Methods of depreciation* under *Depreciation Deduction*, later.

Standard mileage rate not allowed. You cannot use the standard mileage rate if you:

- Use the car for hire (such as a taxi),
- Use five or more cars at the same time (as in fleet operations),
- Claimed a depreciation deduction for the car using any method other than straight line, for example, MACRS (as discussed later under *Depreciation Deduction*),
- Claimed a section 179 deduction (discussed later) on the car,
- Claimed the special depreciation allowance on the car,
- Claimed actual car expenses after 1997 for a car you leased, or
- Are a rural mail carrier who received a qualified reimbursement. (See *Rural mail carriers*, earlier.)

Five or more cars. If you own or lease five or more cars that are used for business at the same time, you cannot use the standard mileage rate for the business use of any car. However, you may be able to deduct your actual expenses for operating each of the cars in your business. See *Actual Car Expenses*, later, for information on how to figure your deduction.

You are not using five or more cars for business at the same time if you alternate using (use at different times) the cars for business.

The following examples illustrate the rules for when you can and cannot use the standard mileage rate for five or more cars.

Example 1. Marcia, a salesperson, owns three cars and two vans that she alternates using for calling on her customers. She can use the standard mileage rate for the business mileage of the three cars and the two vans because she does not use them at the same time.

Example 2. Tony and his employees use his four pickup trucks in his landscaping business. During the year, he traded in two of his old trucks for two newer ones. Tony can use the standard mileage rate for the business mileage of all six of the trucks he owned during the year.

Example 3. Chris owns a repair shop and an insurance business. He and his employees use his two pickup trucks and van for the repair shop. Chris alternates using his two cars for the insurance business. No one else uses the cars for business purposes. Chris can use the standard mileage rate for the business use of the pickup trucks, van, and the cars because he never has more than four vehicles used for business at the same time. **Example 4.** Maureen owns a car and four vans that are used in her housecleaning business. Her employees use the vans and she uses the car to travel to various customers. Maureen cannot use the standard mileage rate for the car or the vans. This is because all five vehicles are used in Maureen's business at the same time. She must use actual expenses for all vehicles.

Interest. If you are an employee, you cannot deduct any interest paid on a car loan. This applies even if you use the car 100% for business as an employee.

However, if you are self-employed and use your car in your business, you can deduct that part of the interest expense that represents your business use of the car. For example, if you use your car 60% for business, you can deduct 60% of the interest on Schedule C (Form 1040). You cannot deduct the part of the interest expense that represents your personal use of the car.

If you use a home equity loan to purchase your car, you may be able to deduct the interest. See Publication 936, Home Mortgage Interest Deduction, for more information.

Personal property taxes. If you itemize your deductions on Schedule A (Form 1040), you can deduct on line 7 state and local personal property taxes on motor vehicles. You can take this deduction even if you use the standard mileage rate or if you do not use the car for business.

If you are self-employed and use your car in your business, you can deduct the business part of state and local personal property taxes on motor vehicles on Schedule C, Schedule C-EZ, or Schedule F (Form 1040). If you itemize your deductions, you can include the remainder of your state and local personal property taxes on the car on Schedule A (Form 1040).

Parking fees and tolls. In addition to using the standard mileage rate, you can deduct any business-related parking fees and tolls. (Parking fees that you pay to park your car at your place of work are nondeductible commuting expenses.)

Sale, trade-in, or other disposition. If you sell, trade in, or otherwise dispose of your car, you may have a gain or loss on the transaction or an adjustment to the basis of your new car. See *Disposition of a Car*, later.

Actual Car Expenses

If you do not use the standard mileage rate, you may be able to deduct your actual car expenses.



deduction.

If you qualify to use both methods, you may want to figure your deduction both ways to see which gives you a larger

Actual car expenses include:

| Depreciation Licenses Gas Oil Tolls | Lease payments Insurance Garage rent Parking fees | Registration fees Repairs Tires |
|---|---|--|
|---|---|--|

If you have fully depreciated a car that you still use in your business, you can continue to claim your other actual car expenses. Continue to keep records, as explained later in chapter 5. **Business and personal use.** If you use your car for both business and personal purposes, you must divide your expenses between business and personal use. You can divide your expense based on the miles driven for each purpose.

Example. You are a sales representative for a clothing firm and drive your car 20,000 miles during the year: 12,000 miles for business and 8,000 miles for personal use. You can claim only 60% (12,000 \div 20,000) of the cost of operating your car as a business expense.

Employer-provided vehicle. If you use a vehicle provided by your employer for business purposes, you can deduct your actual unreimbursed car expenses. You cannot use the standard mileage rate. See *Vehicle Provided by Your Employer* in chapter 6.

Interest on car loans. If you are an employee, you cannot deduct any interest paid on a car loan. This interest is treated as personal interest and is not deductible. If you are self-employed and use your car in that business, see *Interest*, earlier, under *Standard Mileage Rate*.

Taxes paid on your car. If you are an employee, you can deduct personal property taxes paid on your car if you itemize deductions. Enter the amount paid on line 7 of Schedule A (Form 1040).

Sales taxes. Generally, sales taxes on your car are part of your car's basis and are recovered through depreciation, discussed later. However, to the extent the car is not used in your trade or business, you can choose to deduct the nonbusiness part of the sales tax deduction on Schedule A (Form 1040). You can only choose to deduct state and local sales taxes as an itemized deduction if you choose not to deduct state and local income taxes.

Fines and collateral. You cannot deduct fines you pay or collateral you forfeit for traffic violations.

Casualty and theft losses. If your car is damaged, destroyed, or stolen, you may be able to deduct part of the loss that is not covered by insurance. See Publication 547, Casualties, Disasters, and Thefts, for information on deducting a loss on your car.

Depreciation and section 179 deductions. Generally, the cost of a car, plus sales tax and improvements, is a capital expense. Because the benefits last longer than one year, you generally cannot deduct a capital expense. However, you can recover this cost through the section 179 deduction (the deduction allowed by section 179 of the Internal Revenue Code) and depreciation deductions. Depreciation allows you to recover the cost over more than one year by deducting part of it each year. The section 179 deduction and the depreciation deduction are discussed later.

Generally, there are limits on these deductions. Special rules apply if you use your car 50% or less in your work or business.

You can claim a section 179 deduction and use a depreciation method other than straight line only if you do not use the standard mileage rate to figure your business-related car expenses in the year you first place a car in service.

If you claim either a section 179 deduction or use a depreciation method other than straight line in the year you first place a car in service, you cannot use the standard mileage rate on that car in any future year.

Car defined. For depreciation purposes, a car is any four-wheeled vehicle (including a truck or van) that is made primarily for use on public streets, roads, and highways. Its unloaded gross vehicle weight (gross vehicle weight in the case of a truck or van) must not be more than 6,000 pounds. A car includes any part, component, or other item that is physically attached to it or is usually included in the purchase price.

A car does not include:

- An ambulance, hearse, or combination ambulance-hearse used directly in a business.
- · A vehicle used directly in the business of transporting persons or property for pay or hire, or
- A truck or van that is a qualified nonpersonal use vehicle.

Qualified nonpersonal use vehicles. These are vehicles that by their nature are not likely to be used more than a minimal amount for personal purposes. They include trucks and vans that have been specially modified so that they are not likely to be used more than a minimal amount for personal purposes, such as by installation of permanent shelving and painting the vehicle to display advertising or the company's name. Delivery trucks with seating only for the driver, or only for the driver plus a folding jump seat are qualified nonpersonal use vehicles.

More information. See Depreciation Deduction, later, for more information on how to depreciate your vehicle.

Section 179 Deduction

The section 179 deduction allows you to treat part or all of the business cost of a car as a current expense rather than taking depreciation deductions over a number of years.



The limit on total section 179 and depreciation deductions (discussed later) may reduce or eliminate any benefit from claiming the section 179 deduction.

You can claim the section 179 deduction only in the year you place the car in service. For this purpose, a car is placed in service when it is ready and available for a specific use, whether in a trade or business, a tax-exempt activity, a personal activity, or for the production of income. Even if you are not using the property, it is in service when it is ready and available for its specific use.

A car first used for personal purposes cannot qualify for the deduction in a later year when its use changes to business.

Example. In 2006 you bought a new car and placed it in service for personal purposes. This year, you began to use it for business. Changing its use to business use does not qualify the cost of your car for a section 179 deduction this year.

However, you can claim a depreciation deduction for the business use of the car. See Depreciation Deduction, later.

More than 50% business use requirement. You must use the property more than 50% for business to claim any section 179 deduction. If you used the property more than 50% for business, multiply the cost of the property by the percentage of business use. The result is the cost of the property that can qualify for the section 179 deduction.

Example. Peter purchased a car in April 2007 for \$19,500 and he used it 60% for business. The total cost of Peter's car that qualifies for the section 179 deduction is \$11,700 (\$19,500 cost \times 60% business use). But see Limit on total section 179 and depreciation deductions, discussed later.

Limits. There are limits on:

- The amount of the section 179 deduction,
- The section 179 deduction for sport utility and certain other vehicles, and
- The total amount of the section 179 deduction plus the depreciation deduction (discussed later) you can claim for a qualified property.

Limit on the amount of the section 179 deduction. For 2007, the total amount you can choose to deduct under section 179 generally cannot be more than \$125,000.

If the cost of your qualifying section 179 property placed in service in 2007 is over \$500,000, you must reduce the \$125,000 dollar limit (but not below zero) by the amount of cost over \$500,000. If the cost of your section 179 property placed in service during 2007 is \$625,000 or more, you cannot take a section 179 deduction.

The total amount you can deduct under section 179 each year after you apply the limits listed above cannot be more than the taxable income from the active conduct of any trade or business during the year.

If you are married and file a joint return, you and your spouse are treated as one taxpayer in determining any reduction to the dollar limit, regardless of which of you purchased the property or placed it in service.

If you and your spouse file separate returns, you are treated as one taxpayer for the dollar limit. You must allocate the dollar limit (after any reduction) between you.

For more information on the above section 179 deduction limits, see Publication 946.

Limit for sport utility and certain other vehicles. For sport utility and certain other vehicles placed in service in 2007, the portion of the vehicle's cost taken into account in figuring your section 179 deduction is limited to \$25,000. This rule applies to any 4-wheeled vehicle primarily designed or used to carry passengers over public streets, roads, or highways, that is not subject to any of the passenger automobile limits explained under Depreciation Limits, later, and that is rated at no more than 14,000 pounds gross vehicle weight. However, the \$25,000 limit does not apply to any vehicle:

- · Designed to have a seating capacity of more than nine persons behind the driver's seat,
- Equipped with a cargo area of at least 6 feet in interior length that is an open area or is designed for use as an open area but is enclosed by a cap and is not readily accessible directly from the passenger compartment, or
- · That has an integral enclosure, fully enclosing the driver compartment and load carrying device, does not have seating rearward of the driver's seat, and has no body section protruding more than 30 inches ahead of the leading edge of the windshield.

Limit on total section 179 and depreciation deductions. Generally, the total amount of section 179 and depreciation deductions that you can claim for a qualified car that you placed in service in 2007 is \$3,060. The limit is reduced if your business use of the car is less than 100%. See Depreciation Limits, later, for more information.

Example. In the earlier example under More than 50% business use requirement, Peter had a car with a qualifying cost (for purposes of the section 179 deduction) of \$11,700. However, Peter's total section 179 and depreciation deduction is limited to \$1,836 (\$3,060 limit x 60% business use).

Cost of car. For purposes of the section 179 deduction, the cost of the car does not include any amount figured by reference to any other property held by you at any time. For example, if you buy (for cash and a trade-in) a new car to use in your business, your cost for purposes of the section 179 deduction does not include your adjusted basis in the car you trade in for the new car. Your cost includes only the cash you paid.

Basis of car for depreciation. The amount of the section 179 deduction reduces your basis in your car. If you choose the section 179 deduction, you must subtract the amount of the deduction from the cost of your car. The resulting amount is the basis in your car that you use to figure your depreciation deduction.

When to choose. If you want to take the section 179 deduction, you must make the choice in the tax year you both purchase the car and place it in service for business or work.

How to choose. Employees use Form 2106 to make this choice and report the section 179 deduction. All others use Form 4562.

File the appropriate form with either of the following.

- Your original tax return filed for the year the property was placed in service (whether or not you file it timely).
- An amended return filed within the time prescribed by law. An election made on an amended return must specify the item of section 179 property to which the election applies and the part of the cost of each such item to be taken into account. The amended return must also include any resulting adjustments to taxable income.



You must keep records that show the specific identification of each piece of qualifying section 179 property. These records must show how you acquired the property, the person you acquired it from, and when you placed it in service.

Revoking an election. An election (or any specification made in the election) to take a section 179 deduction for 2007 can be revoked without IRS approval by filing an amended return. The amended return must be filed within the time prescribed by law. The amended return must also include any resulting adjustment to taxable income. Once made, the revocation is irrevocable.

Reduction in business use. To be eligible to claim the section 179 deduction, you must use your car more than 50% for business or work in the year you acquired it. If your business use of the car is 50% or less in a later tax year during the recovery period, you have to recapture (include in income) in that later year any excess depreciation. Any section 179 deduction claimed on the car is included in calculating the excess depreciation. For information on this calculation, see Excess depreciation later in this chapter under Car Used 50% or Less for Business.

Dispositions. If you dispose of a car on which you had claimed the section 179 deduction, the amount of that deduction is treated as a depreciation deduction for recapture purposes. You treat any gain on the disposition of the property as ordinary income up to the amount of the section 179 deduction and any allowable depreciation (unless you establish the amount actually allowed). For information on the disposition of a car, see Disposition of a Car, later.

Gulf Opportunity (GO) Zone Special Depreciation Allowance

You may be able to claim the special depreciation allowance for your car if it qualifies as Gulf Opportunity (GO) Zone property and was placed in service in 2007. The allowance is an additional depreciation deduction of 50% of the car's depreciable basis (after any section 179 deduction, but before figuring your regular depreciation deduction under MACRS). The GO Zone special depreciation allowance applies only for the first year the car is placed in service. To qualify for the allowance more than 50% of the use of the car must be in the active conduct of vour trade or business.

See Publication 4492, Information for Taxpayers Affected by Hurricanes Katrina, Rita, and Wilma, for the definition of the GO Zone.

Your combined section 179 deduction, GO Zone special depreciation allowance, and regular MACRS depreciation deduction is limited to the maximum allowable depreciation deduction for cars (\$3,060), or trucks and vans (\$3,260). See Depreciation Limits, later in this chapter.

You can elect not to claim the GO Zone special depreciation allowance for your car. If you make this election for your car, it applies to all property in the same class placed in service during the year.

Qualified GO Zone car. To be a qualified GO Zone car, the car must meet all of the following tests.

- You purchased the car on or after August 28, 2005, but only if no binding written contract to acquire the car existed before August 28, 2005,
- You placed the car in service in your trade or business in 2007,
- · Substantially all of the use of the car is in the GO Zone, and
- The original use of the car in the GO Zone began with you after August 28, 2005. Used cars can be qualified GO Zone property if not previously used within the GO Zone. Also, additional capital expenditures you incurred after August 25, 2005, to recondition or rebuild your car meet the original use test if the original use of the car in the GO Zone began with you.

Example. Dan purchased a new car for \$13,500 in June 2007, and used it 100% in his business. The car qualifies as GO Zone property. Dan's unadjusted basis is \$13,500. Dan chooses not to claim any section 179 deduction but he does choose to claim the GO Zone special depreciation allowance. Dan figures his special allowance as \$6,750 (\$13,500 x 50%).

Dan chooses the MACRS 200% declining balance method but does not need to figure his regular depreciation deduction under MACRS (discussed later) because his special allowance (\$6,750) exceeds the maximum depreciation deduction allowed (\$3,060) for the first year the car is placed in service. Dan reports \$3,060 as depreciation for his car in 2007. See Depreciation Limits later.

Claiming the GO Zone special depreci-ation allowance may result in a larger depreciation deduction in the year the car is placed in service, but subsequent year depreciation deductions may be smaller than if you had not claimed the GO Zone special depreciation allowance.

Depreciation Deduction

If you use actual car expenses to figure your deduction for a car you own and use in your business, you can claim a depreciation deduction: that is, you can deduct a certain amount each year as a recovery of your cost or other basis in your car.

You generally need to know the following things about the car you intend to depreciate.

- Your basis in the car.
- The date you place the car in service.
- The method of depreciation and recovery period you will use.

Basis. Your basis in a car for figuring depreciation is generally its cost. This includes any amount you borrow or pay in cash, other property, or services.

Generally, you figure depreciation using your basis. However, in some situations (such as use of the straight line method) you will use your adjusted basis (your basis reduced by depreciation allowed or allowable in earlier years). For one of these situations see Exception under Methods of depreciation, later.

If you change the use of a car from personal to business, your basis for depreciation is the lesser of the fair market value or your adjusted basis in the car on the date of conversion. Additional rules concerning basis are discussed later in this chapter under Unadjusted basis.

Placed in service. You generally place a car in service when it is available for use in your work or business, in an income-producing activity, or in a personal activity. Depreciation begins when the car is placed in service for use in your work or business or for the production of income.

For purposes of computing depreciation, if you first start using the car only for personal use and later convert it to business use, you place the car in service on the date of conversion.

Car placed in service and disposed of in the same year. If you place a car in service and dispose of it in the same tax year, you cannot claim any depreciation deduction for that car.

Methods of depreciation. Generally, you figure depreciation on cars using the Modified Accelerated Cost Recovery System (MACRS). MACRS is discussed later in this chapter.

Exception. If you used the standard mileage rate in the first year of business use and change to the actual expenses method in a later year, you cannot depreciate your car under the MACRS rules. You must use straight line depreciation over the estimated remaining useful life of the car.

To figure depreciation under the straight line method, you must reduce your basis in the car (but not below zero) by a set rate per mile for all miles for which you used the standard mileage rate. The rate per mile varies depending on the year(s) you used the standard mileage rate. For the rate(s) to use, see Depreciation adjustment when you used the standard mileage rate under Disposition of a Car, later.

This reduction of basis is in addition to those basis adjustments described later under Unadjusted basis. You must use your adjusted basis in your car to figure your depreciation deduction. For additional information on the straight line method of depreciation, see Publication 946.

More-than-50%-use test. Generally, you must use your car more than 50% for qualified business use (defined next) during the year to use MACRS. You must meet this more-than-50%-use test each year of the recovery period (6 years under MACRS) for your car.

If your business use is 50% or less, you must use the straight line method to depreciate your car. This is explained later under Car Used 50% or Less for Business.

Qualified business use. A qualified business use is any use in your trade or business. It does not include use for the production of income (investment use). However, you do combine vour business and investment use to compute your depreciation deduction for the tax year.

Use of your car by another person. Do not treat any use of your car by another person as use in your trade or business unless that use meets one of the following conditions.

It is directly connected with your business.

- It is properly reported by you as income to the other person (and, if you have to, you withhold tax on the income).
- It results in a payment of fair market rent. This includes any payment to you for the use of your car.

Business use changes. If you used your car more than 50% in qualified business use in the year you placed it in service, but 50% or less in a later year (including the year of disposition), you have to change to the straight line method of depreciation. See *Qualified business use 50% or less in a later year* under *Car Used 50% or Less for Business*, later.



Property does not cease to be used more than 50% in qualified business use by reason of a transfer at death.

Use for more than one purpose. If you use your car for more than one purpose during the tax year, you must allocate the use to the various purposes. You do this on the basis of mileage. Figure the percentage of qualified business use by dividing the number of miles you drive your car for business purposes during the year by the total number of miles you drive the car during the year for any purpose.

Change from personal to business use. If you change the use of a car from 100% personal use to business use during the tax year, you may not have mileage records for the time before the change to business use. In this case, you figure the percentage of business use for the year as follows.

- Determine the percentage of business use for the period following the change. Do this by dividing business miles by total miles driven during that period.
- 2. Multiply the percentage in (1) by a fraction. The numerator (top number) is the number of months the car is used for business and the denominator (bottom number) is 12.

Example. You use a car only for personal purposes during the first 6 months of the year. During the last 6 months of the year, you drive the car a total of 15,000 miles of which 12,000 miles are for business. This gives you a business use percentage of 80% (12,000 ÷ 15,000) for that period. Your business use for the year is 40% (80% × %12).

Limits. The amount you can claim for section 179 and depreciation deductions may be limited. The maximum amount you can claim depends on the year in which you placed your car in service. You have to reduce the maximum amount if you did not use the car exclusively for business. See *Depreciation Limits*, later.

Unadjusted basis. You use your unadjusted basis (often referred to as your basis or your basis for depreciation) to figure your depreciation using the MACRS depreciation chart, explained later under *Modified Accelerated Cost Recovery System (MACRS).* Your unadjusted basis for figuring depreciation is your original basis increased or decreased by certain amounts.

To figure your unadjusted basis, begin with your car's original basis, which generally is its

cost. Cost includes sales taxes (see *Sales taxes* earlier), destination charges, and dealer preparation. Increase your basis by any substantial improvements you make to your car, such as adding air conditioning or a new engine. Decrease your basis by any deductible casualty loss, section 179 deduction, special depreciation allowance, gas guzzler tax, clean fuel vehicle deduction, and alternative motor vehicle credit.

See Form 8910 for information on the alternative motor vehicle credit.

If your business use later falls to 50% or less, you may have to recapture (include in your income) any excess depreciation. See Car Used 50% or Less for Business, later, for more information.

If you acquired the car by gift or inheritance, see Publication 551, Basis of Assets, for information on your basis in the car.

Improvements. A major improvement to a car is treated as a new item of 5-year recovery property. It is treated as placed in service in the year the improvement is made. It does not matter how old the car is when the improvement is added. Follow the same steps for depreciating the improvement as you would for depreciating the original cost of the car. However, you must treat the improvement and the car as a whole when applying the limits on the depreciation deductions. Your car's depreciation deduction for the year (plus any section 179 deduction, special depreciation allowance, and depreciation on any improvements) cannot be more than the depreciation limit that applies for that year. See Depreciation Limits, later.

Car trade-in. If you traded one car (the "old car") in on another car (the "new car") in 2007, there are two ways you can treat the transaction.

- 1. You can elect to treat the transaction as a tax-free disposition of the old car and the purchase of the new car. If you make this election, you treat the old car as disposed of at the time of the trade-in. The depreciable basis of the new car is the adjusted basis of the old car (figured as if 100% of the car's use had been for business purposes) plus any additional amount you paid for the new car. You then figure your depreciation deduction for the new car beginning with the date you placed it in service. You make this election by completing Form 2106, Part II, Section D. This method is explained later, beginning at Effect of trade-in on basis.
- 2. If you do not make the election described in (1), you must figure depreciation separately for the remaining basis of the old car and for any additional amount you paid for the new car. You must apply two depreciation limits (see Depreciation Limits, later). The limit that applies to the remaining basis of the old car generally is the amount that would have been allowed had you not traded in the old car. The limit that applies to the additional amount you paid for the new car generally is the limit that applies for the tax year, reduced by the depreciation allowance for the remaining basis of the old car. You must use Form 4562 to compute your depreciation deduction. You cannot use Form 2106, Part II, Section D.

This method is explained in Publication 946.

If you elect to use the method described in (1), you must do so on a timely filed tax return (including extensions). Otherwise, you must use the method described in (2).

Effect of trade-in on basis. The discussion that follows applies to trade-ins of cars in 2007, where the election was made to treat the transaction as a tax-free disposition of the old car and the purchase of the new car. For information on how to figure depreciation for cars involved in a like-kind exchange (trade-in) in 2007, for which the election was not made, see Publication 946 and Temporary Regulations section 1.168(i)-6T(d)(3).

Traded car used only for business. If you trade in a car that you used only in your business for another car that will be used only in your business, your original basis in the new car is your adjusted basis in the old car, plus any additional amount you pay for the new car.

Example 1. Paul trades in a car that has an adjusted basis of \$5,000 for a new car. In addition, he pays cash of \$20,000 for the new car. His original basis of the new car is \$25,000 (his \$5,000 adjusted basis in the old car plus the \$20,000 cash paid). Paul's unadjusted basis is \$25,000 unless he claims the section 179 deduction, or has other increases or decreases to his original basis, discussed under *Unadjusted basis*, earlier.

Example 2. In October 2004, Marcia purchased a car for \$26,000 and placed it in service for 100% use in her business. Marcia did not claim a section 179 deduction but she did claim the special depreciation allowance. Marcia's unadjusted basis for the car was \$15,390 (\$26,000 – \$10,610 (50% special depreciation allowance, up to the maximum amount allowed)). For 2004 through 2006, Marcia figured her depreciation deduction using the MACRS depreciation chart for those years.

In September 2007, Marcia traded that car in and paid \$14,200 cash for a new car to be used 100% in her business. Marcia is allowed one-half of the MACRS depreciation amount figured for 2007 for her old car. (See *Disposition* of a Car, later.)

Marcia figures her basis in the new car as follows.

| Cost of old car Less total depreciation allowed: $2007 - (\$15,390 \times .1152) \times \frac{1}{2}$ | \$26,000 |
|--|----------|
| (Limit: \$1,675) \$ 88 | 6 |
| 2006—(\$15,390×.192) | |
| (Limit: \$2,850) 2,85 | 0 |
| $2005 - (\$15,390 \times .32)$ | |
| (Limit: \$4,800) 4,80 2004—(\$26,000 × .50) ¹ | 0 |
| (\$15,390 × .20) | |
| (Limit: \$10,610) 10,61 | 0 |
| Total depreciation allowed | -19,146 |
| Adjusted basis of old car and basis of part of new car that can be treated as | |
| newly purchased MACRS property | \$ 6,854 |

Additional basis (cash paid) for new car that is treated as newly purchased MACRS property ¹ 50% special depreciation allowance (\$26,000 × 50% = \$13,000). Unadjusted basis of the car: (\$26,000 -10,610 = 15,390. Regular depreciation: ($15,390 \times$.20 = \$3,078). Total depreciation (\$13,000 + \$3,078 = \$16,078) cannot exceed first year limit (\$10,610).

Traded car used partly in business. If you trade in a car that you used partly in your business for a new car that you will use in your business, you must make a "trade-in" adjustment for the personal use of the old car. This adjustment has the effect of reducing your basis in your old car, but not below zero, for purposes of figuring your depreciation deduction for the new car. (This adjustment is not used, however, when you determine the gain or loss on the later disposition of the new car. See Publication 544, Sales and Other Dispositions of Assets, for information on how to report the disposition of your car.)

To figure the unadjusted basis of your new car for depreciation, first add to your adjusted basis in the old car any additional amount you pay for the new car. Then subtract from that total the excess, if any, of:

- 1. The total of the amounts that would have been allowable as depreciation during the tax years before the trade if 100% of the use of the car had been business and investment use, over
- 2. The total of the amounts actually allowable as depreciation during those years.

For information about figuring depreciation, see Modified Accelerated Cost Recovery System (MACRS), which follows Example 2, later.

Example 1. In March, Mark traded his 2003 van (placed in service in June 2003) for a new 2007 model. He used the old van 75% for business and he used the new van 75% for business in 2007. Mark claimed actual expenses (including \$14,538 depreciation expense) for the business use of the old van since 2003. He did not claim a section 179 deduction for the old or the new van.

Mark paid \$19,500 for the 2003 van in June 2003. He paid an additional \$12,500 when he acquired the 2007 van. Mark was allowed 1/2 of the depreciation deduction amount (which is included in the \$14,538 depreciation expense total) for his old van for 2007, the year of disposition, as explained later under Disposition of a Car.

Mark figures the unadjusted basis for depreciating his new van as shown next.

| Cost of old van | \$19,500 |
|-------------------------------------|----------|
| Less: Total depreciation allowed on | |
| the business cost of old van | |
| from 2003-2007 | -14,538 |
| Adjusted basis of old van before | |
| trade-in adjustment | \$ 4,962 |

Trade-in adjustment:

| Depreciation at 100% business u | se: | |
|---------------------------------|--------|--|
| 2007—(\$9,750×.1152)×1/2 | | |
| (Limit: \$1,775) | \$ 562 | |
| 2006—(\$9,750×.1152) | | |
| (Limit: \$1,775) | 1,123 | |
| 2005—(\$9,750×.192) | | |
| (Limit: \$2,950) | 1,872 | |
| 2004—(\$9,750 × .32) | | |
| (Limit: \$4,900) | 3,120 | |
| | | |

| 2003—(\$19,500 × .50) ¹ | | |
|--|----------|-----------------|
| (\$9,750 x .20) | | |
| (Limit: \$10,710) | 10,710 | |
| Total | \$17,387 | |
| Less: Actual depreciation | | |
| allowed | -14,538 | |
| Excess of 100% over actual | \$ 2,849 | |
| Less: Lesser of excess amount (\$2,849) <i>or</i> adjusted basis of old van (\$6,460) | | <u>- 2,849</u> |
| Unadjusted basis of part of new that can be treated as newly purchased MACRS property | van | <u>\$ 2,113</u> |
| Additional basis (cash paid) for van that is treated as newly purchased MACRS property | new | <u>\$12,500</u> |

150% special depreciation allowance (\$19,500 x 50% = \$9,750). Unadjusted basis of the car: (\$19,500 - \$9,750 = \$9,750). Regular depreciation: (\$9,750 x .20 = \$1,950). Total depreciation (\$9,750 + \$1,950 = \$11,700) cannot exceed first year limit (\$10,710).

Example 2. Rob paid \$21,000 for a new car that he placed in service in 2004. He used it partly for business in 2004 (9,600 business miles of 15,000 total miles), 2005 (12,000 business miles of 16,000 total miles), and 2006 (14,400 miles of 18,000 total miles). He used the standard mileage rate in those years to claim the business use of his car. (See Depreciation adjustment when you used the standard mileage rate under Disposition of a Car, later.)

On January 3, 2007, Rob traded in this car and paid an additional \$10,000 for his new car. Rob figures the unadjusted basis for his new car as shown next.

| Cost of old car | | \$21,000 |
|----------------------------------|---------|----------|
| Less: Total depreciation allowed | d: | |
| 2006—14,400 mi. × .17 | \$2,448 | |
| 2005—12,000 mi. × .17 | 2,040 | |
| 2004— 9,600 mi. × .16 | 1,536 | - 6,024 |
| Adjusted basis of old car | | |
| before trade-in adjustment | | \$14,976 |
| | | |

de in adjustment

| Trade-in adjustment: | |
|---|----------------|
| Depreciation at 100% business use: | |
| 2006—18,000 mi. × .17 \$3,060 | |
| 2005—16,000 mi. × .17 2,720 | |
| 2004—15,000 mi. × .16 2,400 | |
| Total \$8,180 | |
| Less: Actual depreciation allowed - 6,024 | |
| Excess of 100% over actual \$2,156 | |
| Less: Lesser of excess amount (\$2,156) <i>or</i> adjusted basis of old car (\$14,976) | 2,156 |
| Unadjusted basis of part of new car that can be treated as newly purchased MACRS property | \$12,820 |
| Additional basis (cash paid) for new car that is treated as newly | |
| | #10 000 |

\$10,000 purchased MACRS property Modified Accelerated Cost Recovery System

(MACRS). The Modified Accelerated Cost Recovery System (MACRS) is the name given to the tax rules for getting back (recovering) through depreciation deductions the cost of property used in a trade or business or to produce income.

The maximum amount you can deduct is limited, depending on the year you placed your car in service. See Depreciation Limits, later.

Recovery period. Under MACRS, cars are classified as 5-year property. You actually depreciate the cost of a car, truck, or van over a period of 6 calendar years. This is because your car is generally treated as placed in service in the middle of the year and you claim depreciation for one-half of both the first year and the sixth year.

Depreciation deduction for certain Indian reservation property. Shorter recovery periods are provided under MACRS for qualified Indian reservation property placed in service on Indian reservations after 1993 and before 2008. The recovery period that applies for a business-use car is 3 years instead of 5 years. However, the depreciation limits, discussed later, will still apply.

For more information on the qualifications for this shorter recovery period and the percentages to use in figuring the depreciation deduction, see chapter 4 of Publication 946.

Depreciation methods. You can use one of the following methods to depreciate your car.

- The 200% declining balance method (200% DB) over a 5-year recovery period that switches to the straight line method when that method provides an equal or greater deduction.
- The 150% declining balance method (150% DB) over a 5-year recovery period that switches to the straight line method when that method provides an equal or greater deduction.
- The straight line method (SL) over a 5-year recovery period.

If you use Table 4-1 (discussed later TIP under MACRS depreciation chart) to determine your depreciation rate for 2007, you do not need to determine in what year using the straight line method provides an equal or greater deduction. This is because the chart has the switch to the straight line method built into its rates.

Before choosing a method, you may wish to consider the following facts.

- Using the straight line method provides equal yearly deductions throughout the recovery period.
- · Using the declining balance methods provides greater deductions during the earlier recovery years with the deductions generally getting smaller each year.

MACRS depreciation chart. A 2007 MACRS Depreciation Chart and instructions are included in this chapter as Table 4-1. Using this table will make it easy for you to figure the 2007 depreciation deduction for your car. A similar chart appears in the Instructions for Form 2106.



You may have to use the tables in Publication 946 instead of using this MACRS Depreciation Chart.

You must use the Depreciation Tables in Publication 946 rather than the 2007 MACRS Depreciation Chart in this publication if any one of the following three conditions applies to you.

1. You file your return on a fiscal year basis.

- 2. You file your return for a short tax year (less than 12 months).
- 3. During the year, all of the following conditions apply.
 - a. You placed some property in service from January through September.
 - b. You placed some property in service from October through December.
 - c. Your basis in the property you placed in service from October through December (excluding nonresidential real property, residential rental property, and property placed in service and disposed of in the same year) was more than 40% of your total bases in all property you placed in service during the year.

Depreciation in future years. If you use the percentages from the chart, you generally must continue to use them for the entire recovery period of your car. However, you cannot continue to use the chart if your basis in your car is adjusted because of a casualty. In that case, for the year of the adjustment and the remaining recovery period, figure the depreciation without the chart using your adjusted basis in the car at the end of the year of the adjustment and over the remaining recovery period. See Figuring the Deduction Without Using the Tables in chapter 4 of Publication 946.



In future vears, do not use the chart in this edition of the publication. Instead, use the chart in the publication or the form instructions for those future years.

Disposition of car during recovery period. If you dispose of the car before the end of the recovery period, you are generally allowed a half year of depreciation in the year of disposition unless you purchased the car during the last quarter of a year. See Depreciation deduction for the year of disposition under Disposition of a Car, later, for information on how to figure the depreciation allowed in the year of disposition.

How to use the 2007 chart. To figure your depreciation deduction for 2007, find the percentage in the column of the chart based on the date that you first placed the car in service and the depreciation method that you are using. Multiply the unadjusted basis of your car (defined earlier) by that percentage to determine the amount of your depreciation deduction. If you prefer to figure your depreciation deduction without the help of the chart, see Publication 946.



Your deduction cannot be more than the maximum depreciation limit for cars. See Depreciation Limits, later.

Example. Phil bought a used truck in February 2006 to use exclusively in his landscape business. He paid \$9,200 for the truck with no trade-in. Phil did not claim any section 179 deduction, the truck did not qualify for any special depreciation allowance, and he chose to use the 200% DB method to get the largest depreciation deduction in the early years.

Phil used the MACRS depreciation chart in 2006 to find his percentage. The unadjusted basis of his truck equals its cost because Phil used it exclusively for business. He multiplied

the unadjusted basis of his truck, \$9,200, by the percentage that applied, 20%, to figure his 2006 depreciation deduction of \$1,840.

In 2007, Phil used the truck for personal purposes when he repaired his father's cabin. His records show that the business use of his truck was 90% in 2007. Phil used Table 4-1 to find his percentage. Reading down the first column for the date placed in service and across to the 200% DB column, he locates his percentage, 32%. He multiplies the unadjusted basis of his truck, \$8,280 (\$9,200 cost \times 90% business use), by 32% to figure his 2007 depreciation deduction of \$2,650.

Depreciation Limits

There are limits on the amount you can deduct for depreciation of your car, truck, or van. The section 179 deduction is treated as depreciation for purposes of the limits. The maximum amount you can deduct each year depends on the year you place the car in service. These limits are shown in the following tables.

Maximum **Depreciation Deduction** for Cars

| Date Placed In Service | 1st Year | 2nd Year | 3rd Year | 4th & Later Years | |
|---|---------------------|-------------|-------------|-------------------------|--|
| 2007 | \$ 3,060 | \$4,900 | \$2,850 | \$1,775 | |
| 2006 | 2,960 | 4,800 | 2,850 | 1,775 | |
| 2005 | 2,960 | 4,700 | 2,850 | 1,675 | |
| 2004 | 10,610 ¹ | 4,800 | 2,850 | 1,675 | |
| 5/06/2003- 12/31/2003 | 10,710 ² | 4,900 | 2,950 | 1,775 | |
| 1/01/2003- 5/05/2003 | 7,660 ³ | 4,900 | 2,950 | 1,775 | |
| 2001-2002 | 7,660 ³ | 4,900 | 2,950 | 1,775 | |
| 2000 | 3,060 | 4,900 | 2,950 | 1,775 | |
| 1999 | 3,060 | 5,000 | 2,950 | 1,775 | |
| 1998 | 3,160 | 5,000 | 2,950 | 1,775 | |
| 1997 | 3,160 | 5,000 | 3,050 | 1,775 | |
| 1995–1996 | 3,060 | 4,900 | 2,950 | 1,775 | |
| ¹ \$2,960 if the car is not gualified property or if you elect | | | | | |

not to claim the special depreciation allowance.

2\$7.660 if you acquired the car before 5/6/2003, \$3.060 if the car is not qualified property or if you elect not to claim any special depreciation allowance.

3\$3,060 if you acquired the car before 9/11/2001, the car is not qualified property, or you elect not to claim the special depreciation allowance.

Trucks and vans. For 2007, the maximum depreciation deductions for trucks and vans and passenger vehicles such as minivans and sport utility vehicles that are built on a truck chassis are generally higher than those for cars. For trucks and vans placed in service before 2003, use the Maximum Depreciation Deduction for Cars table.

Maximum **Depreciation Deduction** for Trucks and Vans

| Date Placed In Service | 1st Year | 2nd Year | 3rd Year | 4th & Later Years |
|------------------------------|-----------------------|-------------|-------------|-------------------------|
| 2007 | \$ 3,260 | \$5,200 | \$3,050 | \$1,875 |
| 2005-2006 | 3,260 | 5,200 | 3,150 | 1,875 |
| 2004 | 10,910 ¹ | 5,300 | 3,150 | 1,875 |
| 2003 | 11,010 ^{2,3} | 5,400 | 3,250 | 1,975 |
| | | | | |

¹If the special depreciation allowance does not apply or you make the election not to claim the special depreciation allowance, the first year limit is \$3,260.

²If the special depreciation allowance does not apply or you make the election not to claim the special depreciation allowance, the first year limit is \$3,360.

³If the truck or van was acquired before 5/06/03, the truck or van is qualified property, and you claim the special depreciation allowance for the truck or van, the maximum deduction is \$7,960.

Exceptions for clean-fuel cars. The exceptions to the depreciation limits for electric cars and retrofit parts and components have expired. Use the Maximum Depreciation Deduction for Cars table.

Car used less than full year. The depreciation limits are not reduced if you use a car for less than a full year. This means that you do not reduce the limit when you either place a car in service or dispose of a car during the year. However, the depreciation limits are reduced if you do not use the car exclusively for business and investment purposes. See Reduction for personal use, later.

Example. Marie purchased a car in June 2007 for \$20,000 to use exclusively in her business. She does not claim the section 179 deduction and she chooses the 200% DB method of depreciation.

Marie's MACRS depreciation (using the rate from Table 4-1) is \$4,000 ($$20,000 \times 20\%$). However, the maximum amount she can deduct for depreciation is \$3,060. (See the Maximum Depreciation Deduction for Cars table earlier.)

Reduction for personal use. The depreciation limits are reduced based on your percentage of personal use. If you use a car less than 100% in your business or work, you must determine the depreciation deduction limit by multiplying the limit amount by the percentage of business and investment use during the tax vear.

Example. In April 2007, Karl, an outside dental supply salesman, purchased a new car for \$25,400 to make sales calls in a territory that extends 200 miles around his home base. He uses his car 85% for his business. Karl does not claim the section 179 deduction and he chooses the 200% DB method to figure his depreciation deduction.

In 2007, Karl figures his MACRS depreciation deduction to be \$4,318 ((\$25,400 x 85%) x 20%). However, Karl's deduction is limited to \$2,601. This is the depreciation limit (\$3,060) multiplied by the business use percentage (85%).

Karl continues to use his car 85% for business. Depreciation in the next 4 years continues to be subject to deduction limits. Karl figures his depreciation limits for those years as follows.

If you claim actual expenses for your car, use the chart below to find the depreciation method and percentage to use for your 2007 return.

First, using the left column, find the date you first placed the car in service. Then select the depreciation method and percentage from column (a), (b), or (c) following the rules explained in this chapter.

For cars placed in service before 2007, you must use the same method you used on last year's return unless a decline in your business use requires you to change to the straight line method. (See *Car Used 50% or Less for Business.*)

Multiply the unadjusted basis of your car by your business use percentage. Multiply the result by the percentage you found in the chart to find the amount of your depreciation deduction for 2007. (Also see *Depreciation Limits*.)

If you placed your car in service after September of any year and you placed other business property in service during the same year, you may have to use the Jan. 1—Sept. 30 percentage instead of the Oct. 1—Dec. 31 percentage for your car.

To find out if this applies to you, determine: 1) the basis of all business property you placed in service after September of that year and 2) the basis of all business property you placed in service during that entire year. If the basis of the property placed in service after September is not more than 40% of the basis of all property (certain property is excluded) placed in service for the entire year, use the percentage for Jan. 1—Sept. 30 for figuring depreciation for your car. See *Which Convention Applies*? in chapter 4 of Publication 946 for more details.

Example. You buy machinery (basis of \$32,000) in May 2007 and a new van (basis of \$20,000) in October 2007, both used 100% in your business. You use the percentage for Jan. 1—Sept. 30, 2007, to figure the depreciation for your van. This is because the \$20,000 basis of the property (van) placed in service after September is not more than 40% of the basis of all property placed in service during the year ($40\% \times ($32,000 + 20,000) = $20,800$).

| | (a) | (b) | (c) |
|---|--|--|---|
| Date Placed In Service | 200% Declining Balance (200% DB) ¹ | 150% Declining Balance (150% DB) ¹ | Straight Line (SL) |
| Oct. 1 — Dec. 31, 2007 | 200 DB 5.0% | 150 DB 3.75% | SL 2.5% |
| Jan. 1 — Sept. 30, 2007 | 200 DB 20.0 | 150 DB 15.0 | SL 10.0 |
| Oct. 1 — Dec. 31, 2006 | 200 DB 38.0 | 150 DB 28.88 | SL 20.0 |
| Jan. 1 — Sept. 30, 2006 | 200 DB 32.0 | 150 DB 25.5 | SL 20.0 |
| Oct. 1 — Dec. 31, 2005 | 200 DB 22.8 | 150 DB 20.21 | SL 20.0 |
| Jan. 1 — Sept. 30, 2005 | 200 DB 19.2 | 150 DB 17.85 | SL 20.0 |
| Oct. 1 — Dec. 31, 2004 | 200 DB 13.68 | 150 DB 16.4 | SL 20.0 |
| Jan. 1 — Sept. 30, 2004 | 200 DB 11.52 | 150 DB 16.66 | SL 20.0 |
| Oct. 1 — Dec. 31, 2003 | 200 DB 10.94 | 150 DB 16.41 | SL 20.0 |
| Jan. 1 — Sept. 30, 2003 | 200 DB 11.52 | 150 DB 16.66 | SL 20.0 |
| Oct. 1 — Dec. 31, 2002 | 200 DB 9.58 | 150 DB 14.35 | SL 17.5 |
| Jan. 1 — Sept. 30, 2002 | 200 DB 5.76 | 150 DB 8.33 | SL 10.0 |
| Prior to 2002 ² | | | |
| Oct. 1 — Dec. 31, 2005 Jan. 1 — Sept. 30, 2005 Oct. 1 — Dec. 31, 2004 Jan. 1 — Sept. 30, 2004 Oct. 1 — Dec. 31, 2003 Jan. 1 — Sept. 30, 2003 Oct. 1 — Dec. 31, 2002 Jan. 1 — Sept. 30, 2002 | 200 DB 22.8 200 DB 19.2 200 DB 13.68 200 DB 11.52 200 DB 10.94 200 DB 11.52 200 DB 19.58 | 150 DB 20.21 150 DB 17.85 150 DB 16.4 150 DB 16.66 150 DB 16.41 150 DB 16.66 150 DB 16.41 150 DB 16.45 | SL 20.0 SL 20.0 |

¹ You can use this column only if the business use of your car is more than 50%.

² If your car was subject to the maximum limits for depreciation and you have unrecovered basis in the car, you can continue to claim depreciation. See *Deductions in years after the recovery period* under *Depreciation Limits*.

| Year | Limit x Business Use | Depreciation |
|------------|----------------------|--------------|
| 2008 | \$4,900 × 85% | \$4,165 |
| 2009 | 2,850 × 85% | 2,423 |
| 2010, 2011 | 1,775 	imes 85% | 1,509 |

In 2012, using the rate from Table 4-1, Karl's MACRS deduction is \$1,244 (($$25,400 \times 85\%$) × 5.76%). Since that amount is less than the depreciation limit of \$1,509 ($$1,775 \times 85\%$), Karl's depreciation deduction for 2012 is \$1,244.

If Karl continues to use his car for business after 2012, he can continue to claim a depreciation deduction for his unrecovered basis. However, he cannot deduct more than \$1,775 multiplied by his business use percentage. See *Deductions in years after the recovery period,* later. **Section 179 deduction.** The section 179 deduction is treated as a depreciation deduction. If you place a car that is not a truck or van in service in 2007, use it only for business, and choose the section 179 deduction, the combined section 179 and depreciation deduction for that car for 2007 is limited to \$3,060.

Example. On September 4, 2007, Jack bought a used car for \$10,000 and placed it in service. He used it 80% for his business and he chooses to take a section 179 deduction for the car.

Before applying the limit, Jack figures his maximum section 179 deduction to be \$8,000. This is the cost of his qualifying property (up to

the maximum \$125,000 amount) multiplied by his business use ($10,000 \times 80\%$).

Jack then figures that his section 179 deduction for 2007 is limited to \$2,448 (80% of \$3,060). He then has an unadjusted basis of \$5,552 (($$10,000 \times 80\%$) – \$2,448) for determining his depreciation deduction. Since he has already reached the maximum limit for 2007, Jack will use the unadjusted basis to figure his depreciation deduction for 2008.

Deductions in years after the recovery period. If the depreciation limits apply to your car, you may have unrecovered basis in your car at the end of the recovery period. If you continue to use your car for business, you can deduct that unrecovered basis (subject to depreciation limits) after the recovery period ends. **Unrecovered basis.** This is your cost or other basis in the car reduced by any clean-fuel vehicle deduction, alternative motor vehicle credit, electric vehicle credit, and depreciation and section 179 deductions that would have been allowable if you had used the car 100% for business and investment use.

The recovery period. For 5-year property, your recovery period is 6 calendar years. A part year's depreciation is allowed in the first calendar year, a full year's depreciation is allowed in each of the next 4 calendar years, and a part year's depreciation is allowed in the 6th calendar year.

Under MACRS, your recovery period is the same whether you use declining balance or straight line depreciation. You determine your unrecovered basis in the 7th year after you placed the car in service.

How to treat unrecovered basis. If you continue to use your car for business after the recovery period, you can claim a depreciation deduction in each succeeding tax year until you recover your full basis in the car. The maximum amount you can deduct each year is determined by the date you placed the car in service and your business-use percentage. For example, no deduction is allowed for a year you use your car 100% for personal purposes.

Example. In May 2001, Bob bought and placed in service a car that he used exclusively in his business. The car cost \$31,500. Bob did not claim a section 179 deduction for the car. He continued to use the car 100% in his business throughout the recovery period (2001 through 2006). For those years, Bob used Table 4-1 and the Maximum Depreciation Deduction for Cars table (as explained earlier) to compute his depreciation deductions as shown in the following table.

| Year | MACRS % | MACRS Amount | Maximum Deduction | Deprec. Allowed |
|-------|------------|-----------------|----------------------|--------------------|
| 2001 | 20.00 | \$ 6,300 | \$ 3,060 | \$ 3,060 |
| 2002 | 32.00 | 10,080 | 4,900 | 4,900 |
| 2003 | 19.20 | 6,048 | 2,950 | 2,950 |
| 2004 | 11.52 | 3,629 | 1,775 | 1,775 |
| 2005 | 11.52 | 3,629 | 1,775 | 1,775 |
| 2006 | 5.76 | 1,814 | 1,775 | 1,775 |
| Total | | \$31,500 | \$16,235 | \$16,235 |

At the end of 2006, Bob had an unrecovered basis in the car of \$15,265. This was the \$31,500 original basis of his car less the \$16,235 depreciation deductions allowed during the recovery period.

Bob continued to use the car 100% for business in 2007. He can claim a depreciation deduction of \$1,775 (the maximum allowed for each subsequent year) for the year. If he continues to use the car 100% for business in 2008 and later years, Bob can deduct the lesser of \$1,775 or his remaining unrecovered basis in each of those years until his deductions total the \$13,490 unrecovered basis (\$15,265 - \$1,775 claimed in 2007).

If Bob's business use of the car was less than 100% during any year, his depreciation deduction would be less than the maximum amount allowable for that year. However, in determining his unrecovered basis in the car, he would still reduce his original basis by the maximum amount allowable. Bob's unrecovered basis at the beginning of 2007 would be \$15,265 (\$31,500 - \$16,235) in this example. This is true even if his actual depreciation deduction for any year was less than the maximum amount shown.

Car Used 50% or Less for Business

If you use your car 50% or less for qualified business use (defined earlier under *Depreciation Deduction*) either in the year the car is placed in service or in a later year, special rules apply. The rules that apply in these two situations are explained in the following paragraphs. (For this purpose, "car" was defined earlier under *Actual Car Expenses* and includes certain trucks and vans.)

Qualified business use 50% or less in year placed in service. If you use your car 50% or less for qualified business use, the following rules apply.

- You cannot take the section 179 deduction.
- You must figure depreciation using the straight line method over a 5-year recovery period. You must continue to use the straight line method even if your percentage of business use increases to more than 50% in a later year.

Instead of making the computation yourself, you can use column (c) of Table 4-1 to find the percentage to use.

Example. On May 22, 2007, Dan bought a car for \$17,500. He used it 40% for his consulting business. Because he did not use the car more than 50% for business, Dan cannot take any section 179 deduction and he must use the straight line method over a 5-year recovery period to recover the cost of his car.

Dan deducts \$700 in 2007. This is the lesser of:

- 1. \$700 ((\$17,500 cost \times 40% business use) \times 10% recovery percentage (from column (c), Table 4-1)), or
- 2. \$1,224 (\$3,060 maximum limit × 40% business use).

Qualified business use 50% or less in a later year. If you use your car more than 50% in qualified business use in the tax year it is placed in service but the business use drops to 50% or less in a later year, you can no longer use an accelerated depreciation method for that car.

For the year the business use drops to 50% or less and all later years in the recovery period, you must use the straight line depreciation method over a 5-year recovery period. In addition, for the year your business use drops to 50% or less, you must recapture (include in your gross income) any excess depreciation (discussed later). You also increase the adjusted basis of your car by the same amount.

Example. In June 2004, you purchased a car for exclusive use in your business. You met the more-than-50%-use test for the first 3 years of the recovery period (2004 through 2006) but

failed to meet it in the fourth year (2007). You determine your depreciation for 2007 using 20% (from column (c) of Table 4-1). You also will have to determine and include in your gross income any excess depreciation, discussed next.

Excess depreciation. You must include any excess depreciation in your gross income and add it to your car's adjusted basis for the first tax year in which you do not use the car more than 50% in qualified business use. Use Form 4797, Sales of Business Property, to figure and report the excess depreciation in your gross income.

Excess depreciation is:

- The amount of the depreciation deductions allowable for the car (including any section 179 deduction claimed and any special depreciation allowance claimed) for tax years in which you used the car more than 50% in gualified business use, minus
- The amount of the depreciation deductions that would have been allowable for those years if you had not used the car more than 50% in qualified business use for the year you placed it in service. This means the amount of depreciation figured using the straight line method.

Example. On September 25, 2004, you bought a car for \$20,500 and placed it in service. You did not claim the section 179 deduction but you did claim the 50% special depreciation allowance. You used the car exclusively in qualified business use for 2004, 2005, and 2006. For those years, you figured the special depreciation allowance and you used the appropriate MACRS Depreciation Chart to figure depreciation deductions totaling \$15,858 (\$10,610 for 2004, \$3,280 for 2005, and \$1,968 for 2006) under the 200% DB method.

During 2007, you used the car 30% for business and 70% for personal purposes. Since you did not meet the more-than-50%-use test, you must switch from the 200% DB depreciation method to the straight line depreciation method for 2007, and include in gross income for 2007 your excess depreciation determined as follows.

| Total depreciation claimed: (MACRS 200% DB method) | \$15,858 |
|---|----------|
| Minus total depreciation allowable: | |
| (Straight line method) | |
| 2004—50% of \$20,500, plus | |
| 10% of \$10,250 \$10,610 | |
| (Limit: \$10,610) | |
| 2005—20% of \$10,250 2,050 | |
| (Limit: \$4,900) | |
| 2006—20% of \$10,250 <u>2,050</u> | 14,710 |
| (Limit: \$2,950) | |
| Excess depreciation | \$1,148 |

In 2007, using Form 4797, you figure and report the \$1,148 excess depreciation you must include in your gross income. Your adjusted basis in the car is also increased by \$1,148. Your 2007 depreciation deduction is \$533 (\$10,250 (unadjusted basis) \times 30% (business use percentage) \times 20% (from column (c) of Table 4-1 on the line for Jan. 1— Sept. 30, 2004) limited to \$533 (\$1,775 x 30% business use)).

Leasing a Car

If you lease a car, truck, or van that you use in your business, you can use the standard mileage rate or actual expenses to figure your deductible expense. This section explains how to figure actual expenses for a leased car, truck, or van.

Deductible payments. If you choose to use actual expenses, you can deduct the part of each lease payment that is for the use of the car in your business. You cannot deduct any part of a lease payment that is for personal use of the car, such as commuting.

You must spread any advance payments over the entire lease period. You cannot deduct any payments you make to buy a car, even if the payments are called lease payments.

If you lease a car for 30 days or more, you may have to reduce your lease payment deduction by an "inclusion amount."

Inclusion Amounts

If you lease a car that you use in your business for a lease term of 30 days or more, you may have to include an inclusion amount in your income for each tax year you lease the car. To do this, you do not add an amount to income. Instead, you reduce your deduction for your lease payment. (This reduction has an effect similar to the limit on the depreciation deduction you would have on the car if you owned it.)

The inclusion amount is a percentage of part of the fair market value of the leased car multiplied by the percentage of business and investment use of the car for the tax year. It is prorated for the number of days of the lease term in the tax year.

The inclusion amount applies to each tax year that you lease the car if the fair market value (defined next) of the car when the lease began was more than the amounts shown in the following table.

| Year Lease Began | Fair Market Value* |
|------------------|--------------------|
| 2007 | \$15,500 |
| 2005-2006 | 15,200 |
| 2004 | 17,500 |
| 2003 | 18,000 |
| 1999-2002 | 15,500 |
| 1997-1998 | 15,800 |
| 1995-1996 | 15,500 |
| 1994 | 14,600 |
| 1993 | 14,300 |
| 1992 | 13,700 |
| 1991 | 13,400 |
| 1987-1990 | 12,800 |

*For 2007, the fair market value for trucks and vans is \$16,400.

Fair market value. Fair market value is the price at which the property would change hands between a buyer and a seller, neither having to buy or sell, and both having reasonable knowledge of all the necessary facts. Sales of similar property around the same date may be helpful in figuring the fair market value of the property.

Figure the fair market value on the first day of the lease term. If the capitalized cost of a car is specified in the lease agreement, use that amount as the fair market value. **Figuring the inclusion amount.** Inclusion amounts are listed in *Appendix A* for cars, in *Appendix B* for trucks and vans, and in *Appendix C* for electric cars leased after August 5, 1997, and before 2007. If the fair market value of the car is \$100,000 or less, use the appropriate appendix (depending on the year you first placed the car in service) to determine the inclusion amount. If the fair market value is more than \$100,000, see the Revenue Procedure(s) identified in the footnote of the appendices for the inclusion amount. Revenue Procedures are available at most IRS offices and many local libraries. You can also find them on the Internet at *www.irs.gov.*

For each tax year during which you lease the car for business, determine your inclusion amount by following these three steps.

- Locate the appendix that applies to you. To find the inclusion amount, do the following.
 - a. Find the line that includes the fair market value of the car on the first day of the lease term.
 - b. Go across the line to the column for the tax year in which the car is used under the lease to find the dollar amount. For the last tax year of the lease, use the dollar amount for the preceding year.
- 2. Prorate the dollar amount from (1)(b) for the number of days of the lease term included in the tax year.
- 3. Multiply the prorated amount from (2) by the percentage of business and investment use for the tax year. This is your inclusion amount.

Example. On January 17, 2006, you leased a car for 3 years and placed it in service for use in your business. The car had a fair market value of \$32,250 on the first day of the lease term. You use the car 75% for business and 25% for personal purposes during each year of the lease. Assuming you continue to use the car 75% for business, you use *Appendix A-5* to arrive at the following inclusion amounts for each year of the lease:

| Tax | Dollar | Proration | Business | Inclusion |
|------|--------|-----------|----------|-----------|
| year | amount | | _use_ | amount |
| 2006 | \$116 | 349/365 | 75% | \$83 |
| 2007 | 252 | 365/365 | 75% | 189 |
| 2008 | 374 | 366/366 | 75% | 281 |
| 2009 | 374 | 16/365 | 75% | 12 |

For each year of the lease that you deduct lease payments, you must reduce your deduction by the inclusion amount computed for that year.

Leased car changed from business to personal use. If you lease a car for business use and, in a later year, change it to personal use, follow the rules explained earlier under *Figuring the inclusion amount*. For the tax year in which you stop using the car for business, use the dollar amount for the previous tax year. Prorate the dollar amount for the number of days in the lease term that fall within the tax year.

Example. On August 16, 2006, Will leased an electric car with a fair market value of \$58,600 for 3 years. He used the car exclusively

in his own data processing business. On November 5, 2007, Will closed his business and went to work for a company where he is not required to use a car for business. Using *Appendix C-5*, Will computed his inclusion amount for 2006 and 2007 as shown in the following table and reduced his deductions for lease payments by those amounts.

| Tax | Dollar | | Business | Inclusion |
|--------------|-------------|--------------------|--------------|--------------|
| year | amount | Proration | use | amount |
| 2006 2007 | \$89 194 | 138/365 309/365 | 100% 100% | \$ 34 164 |

Leased car changed from personal to business use. If you lease a car for personal use and, in a later year, change it to business use, you must determine the car's fair market value on the date of conversion. Then figure the inclusion amount using the rules explained earlier under *Figuring the inclusion amount*. Use the fair market value on the date of conversion.

Example. In March 2005, Janice leased a car for 4 years for personal use. On June 1, 2007, she started working as a self-employed advertising consultant and started using the leased car for business purposes. Her records show that her business use for June 1 through December 31 was 60%. To figure her inclusion amount for 2007, Janice obtained an appraisal from an independent car leasing company that showed the fair market value of her 2005 car on June 1, 2007, was \$21,650. Using *Appendix A-6*, Janice computed her inclusion amount for 2007 as shown in the following table.

| Tax | Dollar | | Business | Inclusion |
|------|--------|-----------|----------|-----------|
| year | amount | Proration | use | amount |
| 2007 | \$44 | 214/365 | 60% | \$16 |

Reporting inclusion amounts. For information on reporting inclusion amounts, employees should see *Car rentals* under *Completing Forms 2106 and 2106-EZ* in chapter 6. Sole proprietors should see the instructions for Schedule C (Form 1040) and farmers should see the instructions for Schedule F (Form 1040).

Disposition of a Car

If you dispose of your car, you may have a taxable gain or a deductible loss. The portion of any gain that is due to depreciation (including any section 179 deduction, clean-fuel vehicle deduction, and special depreciation allowance) that you claimed on the car will be treated as ordinary income. However, you may not have to recognize a gain or loss if you dispose of the car because of a casualty, theft, or trade-in.

This section gives some general information about dispositions of cars. For information on how to report the disposition of your car, see Publication 544.

Casualty or theft. For a casualty or theft, a gain results when you receive insurance or other reimbursement that is more than your adjusted basis in your car. If you then spend all of the proceeds to acquire replacement property (a new car or repairs to the old car) within a specified period of time, you do not recognize any gain. Your basis in the replacement property is

its cost minus any gain that is not recognized. See Publication 547 for more information.

Trade-in. When you trade in an old car for a new one, the transaction is considered a like-kind exchange. Generally, no gain or loss is recognized. (For exceptions, see chapter 1 of Publication 544.) In a trade-in situation, your basis in the new property is generally your adjusted basis in the old property plus any additional amount you pay. (See *Unadjusted basis*, earlier.)

Depreciation adjustment when you used the standard mileage rate. If you used the standard mileage rate for the business use of your car, depreciation was included in that rate. The rate of depreciation that was allowed in the standard mileage rate is shown in the chart that follows. You must reduce your basis in your car (but not below zero) by the amount of this depreciation.



These rates do not apply for any year in which the actual expenses method was used.

| Year(s) | Depreciation Rate per Mile |
|-----------|-------------------------------|
| 2007 | \$.19 |
| 2005-2006 | .17 |
| 2003-2004 | .16 |
| 2001-2002 | .15 |
| 2000 | .14 |
| 1994-1999 | .12 |
| 1992-1993 | .111/2 |
| 1989-1991 | .11 |
| 1988 | .101/2 |
| 1987 | .10 |
| 1986 | .09 |
| 1983-1985 | .08 |
| 1982 | .071/2 |
| 1980-1981 | .07 |

For tax years after 1989, the depreciation rates apply to all business miles. For tax years before 1990, the depreciation rates apply to the first 15,000 miles.

Example. In 2002, you bought a car for exclusive use in your business. The car cost \$22,500. From 2002 through 2007, you used the standard mileage rate to figure your car expense deduction. You drove your car 14,100 miles in 2002, 16,300 miles in 2003, 15,600 miles in 2004, 16,700 miles in 2005, 15,100 miles in 2006, and 14,900 miles in 2007. Your depreciation is figured as follows.

| | Year | Miles x Rate | Depreciation |
|--------------------|------|---------------------|--------------|
| | 2002 | 14.100 × .15 | \$ 2,115 |
| | 2003 | 16,300 × .16 | 2,608 |
| | 2004 | $15,600 \times .16$ | 2,496 |
| | 2005 | $16,700 \times .17$ | 2,839 |
| | 2006 | $15,100 \times .17$ | 2,567 |
| | 2007 | 14,900 × .19 | 2,831 |
| Total depreciation | | | \$15,456 |

At the end of 2007, your adjusted basis in the car is 7,044 (22,500 - 15,456).

Depreciation deduction for the year of disposition. If you deduct actual car expenses and you dispose of your car before the end of its recovery period, you are allowed a reduced depreciation deduction for the year of disposition.

To figure the reduced depreciation deduction for a car disposed of in 2007, first determine the depreciation deduction for the full year using Table 4-1.

If you used a *Date Placed in Service* line for *Jan. 1—Sept. 30,* you can deduct one-half of the depreciation amount figured for the full year. Figure your depreciation deduction for the full year using the rules explained in this chapter and deduct 50% of that amount with your other actual car expenses.

If you used a *Date Placed in Service* line for *Oct.* 1—*Dec.* 31, you can deduct a percentage of the depreciation amount figured for the full year. The percentage you use is determined by the month you disposed of the car. Figure your depreciation deduction for the full year using the rules explained in this chapter and multiply the result by the percentage from the following table for the month that you disposed of the car.

| Month |
|-------|
| |

| Jan., Feb., March | 12.5% |
|-------------------|-------|
| April, May, June | 37.5% |
| July, Aug., Sept | 62.5% |
| Oct., Nov., Dec | 87.5% |

Percentage

Do not use this table if you are a fiscal year filer. See Sale or Other Disposition Before the Recovery Period Ends in chapter 4 of Publication 946.

5.

Recordkeeping

If you deduct travel, entertainment, gift, or transportation expenses, you must be able to prove (substantiate) certain elements of expense. This chapter discusses the records you need to keep to prove these expenses.

If you keep timely and accurate records, you will have support to show the IRS if your tax return is ever examined. You will also have proof of expenses that your employer may require if you are reimbursed under an accountable plan. These plans are discussed in chapter 6 under *Reimbursements*.

How To Prove Expenses

Table 5-1 is a summary of records you need to prove each expense discussed in this publication. You must be able to prove the elements listed across the top portion of the chart. You prove them by having the information and receipts (where needed) for the expenses listed in the first column.

You cannot deduct amounts that you approximate or estimate.

You should keep adequate records to prove your expenses or have sufficient evidence that will support your own statement. You must generally prepare a written record for it to be considered adequate. This is because written evidence is more reliable than oral evidence alone. However, if you prepare a record in a computer memory device with the aid of a logging program, it is considered an adequate record.

What Are Adequate Records?

You should keep the proof you need in an account book, diary, statement of expense, or similar record. You should also keep documentary evidence that, together with your record, will support each element of an expense.

Documentary evidence. You generally must have documentary evidence, such as receipts, canceled checks, or bills, to support your expenses.

Exception. Documentary evidence is not needed if any of the following conditions apply.

- You have meals or lodging expenses while traveling away from home for which you account to your employer under an accountable plan, and you use a per diem allowance method that includes meals and/or lodging. (Accountable plans and per diem allowances are discussed in chapter 6.)
- Your expense, other than lodging, is less than \$75.
- You have a transportation expense for which a receipt is not readily available.

Adequate evidence. Documentary evidence ordinarily will be considered adequate if it shows the amount, date, place, and essential character of the expense.

For example, a hotel receipt is enough to support expenses for business travel if it has all of the following information.

- The name and location of the hotel.
- The dates you stayed there.
- Separate amounts for charges such as lodging, meals, and telephone calls.

A restaurant receipt is enough to prove an expense for a business meal if it has all of the following information.

- The name and location of the restaurant.
- The number of people served.
- The date and amount of the expense.

If a charge is made for items other than food and beverages, the receipt must show that this is the case.

Canceled check. A canceled check, together with a bill from the payee, ordinarily establishes the cost. However, a canceled check by itself does not prove a business expense without other evidence to show that it was for a business purpose.

Duplicate information. You do not have to record information in your account book or other record that duplicates information shown on a receipt as long as your records and receipts complement each other in an orderly manner.

You do not have to record amounts your employer pays directly for any ticket or other travel item. However, if you charge these items to your employer, through a credit card or otherwise, you must keep a record of the amounts you spend.

Timely-kept records. You should record the elements of an expense or of a business use at or near the time of the expense or use and support it with sufficient documentary evidence. A timely-kept record has more value than a statement prepared later when generally there is a lack of accurate recall.

You do not need to write down the elements of every expense on the day of the expense. If you maintain a log on a weekly basis that accounts for use during the week, the log is considered a timely-kept record.

If you give your employer, client, or customer an expense account statement, it can also be considered a timely-kept record. This is true if you copy it from your account book, diary, statement of expense, or similar record.

Proving business purpose. You must generally provide a written statement of the business purpose of an expense. However, the degree of proof varies according to the circumstances in each case. If the business purpose of an expense is clear from the surrounding circumstances, then you do not need to give a written explanation.

Example. If you are a sales representative who calls on customers on an established sales route, you do not have to give a written explanation of the business purpose for traveling that route. You can satisfy the requirements by recording the length of the delivery route once, the date of each trip at or near the time of the trips, and the total miles you drove the car during the tax year. You could also establish the date of each trip with a receipt, record of delivery, or other documentary evidence.

Confidential information. You do not need to put confidential information relating to an element of a deductible expense (such as the place, business purpose, or business relationship) in your account book, diary, or other record. However, you do have to record the information elsewhere at or near the time of the expense and have it available to fully prove that element of the expense.

What If I Have Incomplete Records?

If you do not have complete records to prove an element of an expense, then you must prove the element with:

- Your own written or oral statement containing specific information about the element, and
- Other supporting evidence that is sufficient to establish the element.

If the element is the description of a gift, or the cost, time, place, or date of an expense, the supporting evidence must be either direct evidence or documentary evidence. Direct evidence can be written statements, or the oral testimony of your guests or other witnesses setting forth detailed information about the element. Documentary evidence can be receipts, paid bills, or similar evidence.

If the element is either the business relationship of your guests or the business purpose of the amount spent, the supporting evidence can be circumstantial, rather than direct. For example, the nature of your work, such as making deliveries, provides circumstantial evidence of

| IF you have expenses | THEN you must keep records that show details of the following elements | | | | | | | | |
|-------------------------|---|--|---|---|--|--|--|--|--|
| for | Amount | Business Purpose and Business Relationship | | | | | | | |
| Travel | Cost of each separate expense for travel, lodging, and meals. Incidental expenses may be totaled in reasonable categories such as taxis, fees and tips, etc. | Dates you left and returned for each trip and number of days spent on business. | Destination or area of your travel (name of city, town, or other designation). | <u>Purpose:</u> Business purpose for the expense or the business benefit gained or expected to be gained. <u>Relationship:</u> N/A | | | | | |
| Entertainment | Cost of each separate expense. Incidental expenses such as taxis, telephones, etc., may be totaled on a daily basis. | Date of entertainment. (Also see <i>Business</i> <i>Purpose.</i>) | Name and address or location of place of entertainment. Type of entertainment if not otherwise apparent. (Also see <i>Business</i> <i>Purpose</i> .) | <u>Purpose:</u> Business purpose for the expense or the business benefit gained or expected to be gained. For entertainment, the nature of the business discussion or activity. If the entertainment was directly before or after a business discussion: the date, place, nature, and duration of the business discussion, | | | | | |
| Gifts | Cost of the gift. | Date of the gift. | Description of the gift. | and the identities of the persons who took part in both the business discussion and the entertainment activity. | | | | | |
| | | | | <u>Relationship:</u> Occupations or other information (such as names, titles, or other designations) about the recipients that shows their business relationship to you. For entertainment, you must also prove that you or your employee was present if the entertainment was a business meal. | | | | | |
| Transportation | Cost of each separate expense. For car expenses, the cost of the car and any improvements, the date you started using it for business, the mileage for each business use, and the total miles for the year. | Date of the expense. For car expenses, the date of the use of the car. | Your business destination. | <u>Purpose:</u> Business purpose for the expense. <u>Relationship:</u> N/A | | | | | |

Table 5-1. How To Prove Certain Business Expenses

the use of your car for business purposes. Invoices of deliveries establish when you used the car for business.

Sampling. You can keep an adequate record for parts of a tax year and use that record to prove the amount of business or investment use for the entire year. You must demonstrate by other evidence that the periods for which an adequate record is kept are representative of the use throughout the tax year.

Example. You use your car to visit the offices of clients, meet with suppliers and other subcontractors, and pick up and deliver items to clients. There is no other business use of the car, but you and your family use the car for personal purposes. You keep adequate records during the first week of each month that show that 75% of the use of the car is for business. Invoices and bills show that your business use continues at the same rate during the later weeks of each month. Your weekly records are representative of the use of the car each month and are sufficient evidence to support the percentage of business use for the year.

Exceptional circumstances. You can satisfy the substantiation requirements with other evidence if, because of the nature of the situation in which an expense is made, you cannot get a receipt. This applies if all the following are true.

- You were unable to obtain evidence for an element of the expense or use that completely satisfies the requirements explained earlier under *What Are Adequate Records*.
- You are unable to obtain evidence for an element that completely satisfies the two rules listed earlier under *What if I Have Incomplete Records.*
- You have presented other evidence for the element that is the best proof possible under the circumstances.

Destroyed records. If you cannot produce a receipt because of reasons beyond your control, you can prove a deduction by reconstructing your records or expenses. Reasons beyond your control include fire, flood, and other casualty.

Separating and Combining Expenses

This section explains when expenses must be kept separate and when expenses can be combined.

Separating expenses. Each separate payment is generally considered a separate expense. For example, if you entertain a customer or client at dinner and then go to the theater, the dinner expense and the cost of the theater tickets are two separate expenses. You must record them separately in your records.

Season or series tickets. If you buy season or series tickets for business use, you must treat each ticket in the series as a separate item. To determine the cost of individual tickets, divide the total cost (but not more than face value) by the number of games or performances in the series. You must keep records to show whether you use each ticket as a gift or entertainment. Also, you must be able to prove the cost of nonluxury box seat tickets if you rent a skybox or other private luxury box for more than one event. See *Entertainment tickets* in chapter 2.

Combining items. You can make one daily entry in your record for reasonable categories of expenses. Examples are taxi fares, telephone calls, or other incidental travel costs. Meals should be in a separate category. You can include tips for meal-related services with the costs of the meals.

Expenses of a similar nature occurring during the course of a single event are considered a single expense. For example, if during entertainment at a cocktail lounge, you pay separately for each serving of refreshments, the total expense for the refreshments is treated as a single expense.

Car expenses. You can account for several uses of your car that can be considered part of a single use, such as a round trip or uninterrupted business use, with a single record. Minimal personal use, such as a stop for lunch on the way between two business stops, is not an interruption of business use.

Example. You make deliveries at several different locations on a route that begins and ends at your employer's business premises and that includes a stop at the business premises between two deliveries. You can account for these using a single record of miles driven.

Gift expenses. You do not always have to record the name of each recipient of a gift. A general listing will be enough if it is evident that you are not trying to avoid the \$25 annual limit on the amount you can deduct for gifts to any one person. For example, if you buy a large number of tickets to local high school basketball games and give one or two tickets to each of many customers, it is usually enough to record a general description of the recipients.

Allocating total cost. If you can prove the total cost of travel or entertainment but you cannot prove how much it cost for each person who participated in the event, you may have to allocate the total cost among you and your guests on a pro rata basis. To do so, you must establish the number of persons who participated in the event.

An allocation would be needed, for example, if you did not have a business relationship with all of your guests. See *Allocating between business and nonbusiness* in chapter 2.

If your return is examined. If your return is examined, you may have to provide additional information to the IRS. This information could be needed to clarify or to establish the accuracy or reliability of information contained in your records, statements, testimony, or documentary evidence before a deduction is allowed.

How Long To Keep Records and Receipts

You must keep records as long as they may be needed for the administration of any provision of the Internal Revenue Code. Generally, this means you must keep records that support your deduction (or an item of income) for 3 years from the date you file the income tax return on which the deduction is claimed. A return filed early is considered filed on the due date. For a more complete explanation of how long to keep records, get Publication 583, Starting a Business and Keeping Records.

You must keep records of the business use of your car for each year of the recovery period. See *More-than-50%-use test* in chapter 4 under *Depreciation Deduction.*

Reimbursed for expenses. Employees who give their records and documentation to their employers and are reimbursed for their expenses generally do not have to keep copies of this information. However, you may have to prove your expenses if any of the following conditions apply.

- You claim deductions for expenses that are more than reimbursements.
- Your expenses are reimbursed under a nonaccountable plan.
- Your employer does not use adequate accounting procedures to verify expense accounts.
- You are related to your employer as defined under *Per Diem and Car Allowances*, in chapter 6.

Reimbursements, adequate accounting, and nonaccountable plans are discussed in chapter 6.

Examples of Records

Examples of records that show the information you need to keep for different types of expenses are included in this publication as Table 6-2 and Table 6-3. They are part of the illustrated examples shown at the end of chapter 6.



How To Report

This chapter explains where and how to report the expenses discussed in this publication. It discusses reimbursements and how to treat them under accountable and nonaccountable plans. It also explains rules for independent contractors and clients, fee-basis officials, certain performing artists, Armed Forces reservists, and certain disabled employees. The chapter ends with illustrations of how to report travel, entertainment, gift, and car expenses on Forms 2106 and 2106-EZ.

Where To Report

This section provides general information on where to report the expenses discussed in this publication.

Self-employed. You must report your income and expenses on Schedule C or C-EZ (Form

1040) if you are a sole proprietor, or on Schedule F (Form 1040) if you are a farmer. You do not use Form 2106 or 2106-EZ.

If you claim car or truck expenses, you must provide certain information on the use of your vehicle. You provide this information on Schedule C, Schedule C-EZ, or Form 4562.

If you file Schedule C:

- Report your travel expenses, except meals, on line 24a,
- Report your deductible meals (actual cost or standard meal allowance) and entertainment on line 24b,
- Report your gift expenses and transportation expenses, other than car expenses, on line 27, and
- Report your car expenses on line 9. Complete Part IV of the form unless you have to file Form 4562 for depreciation or amortization.

If you file Schedule C-EZ, report the total of all business expenses on line 2. You can only include 50% of your meals and entertainment in that total. If you include car expenses, you must also complete Part III of the form.

If you file Schedule F:

- Report your car expenses on line 12. Attach Form 4562 and provide information on the use of your car in Part V of Form 4562.
- Report all other business expenses discussed in this publication on line 34. You can only include 50% of your meals and entertainment on that line.

See your forms instructions for more information on how to complete your tax return.

Both self-employed and an employee. If you are both self-employed and an employee, you must keep separate records for each business activity. Report your business expenses for self-employment on Schedule C, C-EZ, or F (Form 1040), as discussed earlier. Report your business expenses for your work as an employee on Form 2106 or 2106-EZ, as discussed next.

Employees. If you are an employee, you generally must complete Form 2106 to deduct your travel, transportation, and entertainment expenses. However, you can use the shorter Form 2106-EZ instead of Form 2106 if you meet all of the following conditions.

- You are an employee deducting expenses attributable to your job.
- You were not reimbursed by your employer for your expenses (amounts included in box 1 of your Form W-2 are not considered reimbursements).
- If you claim car expenses, you use the standard mileage rate.

For more information on how to report your expenses on Forms 2106 and 2106-EZ, see *Completing Forms 2106 and 2106-EZ*, later.

Gifts. If you did not receive any reimbursements (or the reimbursements were all included in box 1 of your Form W-2), the only business expense you are claiming is for gifts, and the

Special Rules discussed later do not apply to you, do not complete Form 2106 or 2106-EZ. Instead, claim the amount of your deductible gifts directly on line 21 of Schedule A (Form 1040).

Statutory employees. If you received a Form W-2 and the "Statutory employee" box in box 13 was checked, report your income and expenses related to that income on Schedule C or C-EZ (Form 1040). Do not complete Form 2106 or 2106-EZ.

Statutory employees include full-time life insurance salespersons, certain agent or commission drivers, traveling salespersons, and certain homeworkers.

If you are entitled to a reimbursement from your employer but you do not claim it, you cannot claim a deduction for the expenses to which that unclaimed reimbursement applies.

Reimbursement for personal expenses. If your employer reimburses you for nondeductible personal expenses, such as for vacation trips, your employer must report the reimbursement as wage income in box 1 of your Form

W-2. You cannot deduct personal expenses.

Income-producing property. If you have travel or transportation expenses related to income-producing property, report your deductible expenses on the form appropriate for that activity.

For example, if you have rental real estate income and expenses, report your expenses on Schedule E, Supplemental Income and Loss. See Publication 527, Residential Rental Property, for more information on the rental of real estate. If you have deductible investment-related transportation expenses, report them on Schedule A (Form 1040), line 23.

Vehicle Provided by Your Employer

If your employer provides you with a car, you may be able to deduct the actual expenses of operating that car for business purposes. The amount you can deduct depends on the amount that your employer included in your income and the business and personal miles you drove during the year. You cannot use the standard mileage rate.

Value reported on Form W-2. Your employer can figure and report either the actual value of your personal use of the car or the value of the car as if you used it only for personal purposes (100% income inclusion). Your employer must separately state the amount if 100% of the annual lease value was included in your income. If you are unsure of the amount included in your Form W-2, ask your employer.

Full value included in your income. You can deduct the value of the business use of an employer-provided car if your employer reported 100% of the value of the car in your income. On your 2007 Form W-2, the amount of the value will be included in box 1, Wages, tips, other compensation, and box 12.

To claim your expenses, complete Part II, Sections A and C, of Form 2106. Enter your actual expenses on line 23 of Section C and include the entire value of the employer-provided car on line 25. Complete the rest of the form.

Less than full value included in your income. If less than the full annual lease value of the car was included on your Form W-2, this means that your Form W-2 only includes the value of your personal use of the car. Do not enter this value on your Form 2106; it is not deductible.

If you paid any actual costs (that your employer did not provide or reimburse you for) to operate the car, you can deduct the business portion of those costs. Examples of costs that you may have are gas, oil, and repairs. Complete Part II, Sections A and C, of Form 2106. Enter your actual costs on line 23 of Section C and leave line 25 blank. Complete the rest of the form.

Reimbursements

This section explains what to do when you receive an advance or are reimbursed for any of the employee business expenses discussed in this publication.

If you received an advance, allowance, or reimbursement for your expenses, how you report this amount and your expenses depends on whether the reimbursement was paid to you under an accountable plan or a nonaccountable plan.

This section explains the two types of plans, how per diem and car allowances simplify proving the amount of your expenses, and the tax treatment of your reimbursements and expenses. It also covers rules for independent contractors.

No reimbursement. You are not reimbursed or given an allowance for your expenses if you are paid a salary or commission with the understanding that you will pay your own expenses. In this situation, you have no reimbursement or allowance arrangement, and you do not have to read this section on reimbursements. Instead, see *Completing Forms 2106 and 2106-EZ*, later, for information on completing your tax return.

Reimbursement, allowance, or advance. A reimbursement or other expense allowance arrangement is a system or plan that an employer uses to pay, substantiate, and recover the expenses, advances, reimbursements, and amounts charged to the employer for employee business expenses. Arrangements include per diem and car allowances.

A per diem allowance is a fixed amount of daily reimbursement your employer gives you for your lodging, meals, and incidental expenses when you are away from home on business. (The term "incidental expenses" is defined in chapter 1 under *Standard Meal Allowance.*) A car allowance is an amount your employer gives you for the business use of your car.

Your employer should tell you what method of reimbursement is used and what records you must provide.

Employers. If you are an employer and you reimburse employee business expenses, how you treat this reimbursement on your employee's Form W-2 depends in part on whether you have an accountable plan. Reimbursements treated as paid under an accountable

plan, as explained next, are not reported as pay. Reimbursements treated as paid under nonaccountable plans, as explained later, are reported as pay. See Publication 15 (Circular E), Employer's Tax Guide, for information on employee pay.

Accountable Plans

To be an accountable plan, your employer's reimbursement or allowance arrangement must include all of the following rules.

- Your expenses must have a business connection — that is, you must have paid or incurred deductible expenses while performing services as an employee of your employer.
- 2. You must adequately account to your employer for these expenses within a reasonable period of time.
- 3. You must return any excess reimbursement or allowance within a reasonable period of time.

"Adequate accounting" and "returning excess reimbursements" are discussed later.

An excess reimbursement or allowance is any amount you are paid that is more than the business-related expenses that you adequately accounted for to your employer.

The definition of reasonable period of time depends on the facts and circumstances of your situation. However, regardless of the facts and circumstances of your situation, actions that take place within the times specified in the following list will be treated as taking place within a reasonable period of time.

- You receive an advance within 30 days of the time you have an expense.
- You adequately account for your expenses within 60 days after they were paid or incurred.
- You return any excess reimbursement within 120 days after the expense was paid or incurred.
- You are given a periodic statement (at least quarterly) that asks you to either return or adequately account for outstanding advances and you comply within 120 days of the statement.

Employee meets accountable plan rules. If you meet the three rules for accountable plans, your employer should not include any reimbursements in your income in box 1 of your Form W-2. If your expenses equal your reimbursement, you do not complete Form 2106. You have no deduction since your expenses and reimbursement are equal.



If your employer included reimbursements in box 1 of your Form W-2 and you meet all the rules for accountable

plans, ask your employer for a corrected Form W-2.

Accountable plan rules not met. Even though you are reimbursed under an accountable plan, some of your expenses may not meet all the rules. Those expenses that fail to meet all the rules for accountable plans are treated as having been reimbursed under a nonaccountable plan (discussed later).

Reimbursement of nondeductible expenses. You may be reimbursed under your employer's accountable plan for expenses related to that employer's business, some of which are deductible as employee business expenses and some of which are not deductible. The reimbursements you receive for the nondeductible expenses do not meet rule (1) for accountable plans, and they are treated as paid under a nonaccountable plan.

Example. Your employer's plan reimburses you for travel expenses while away from home on business and also for meals when you work late at the office, even though you are not away from home. The part of the arrangement that reimburses you for the nondeductible meals when you work late at the office is treated as paid under a nonaccountable plan.

The employer makes the decision whether to reimburse employees under an accountable plan or a nonaccountable plan. If you are an employee who receives payments under a nonaccountable plan, you cannot convert these amounts to payments under an accountable plan by voluntarily accounting to your employer for the expenses and voluntarily returning excess reimbursements to the employer.

Adequate Accounting

One of the rules for an accountable plan is that you must adequately account to your employer for your expenses. You adequately account by giving your employer a statement of expense, an account book, a diary, or a similar record in which you entered each expense at or near the time you had it, along with documentary evidence (such as receipts) of your travel, mileage, and other employee business expenses. (See Table 5-1 in chapter 5 for details you need to enter in your record and documents you need to prove certain expenses.) A per diem or car allowance satisfies the adequate accounting requirement under certain conditions. See *Per diem and Car Allowances*, later.

You must account for all amounts you received from your employer during the year as advances, reimbursements, or allowances. This includes amounts you charged to your employer by credit card or other method. You must give your employer the same type of records and supporting information that you would have to give to the IRS if the IRS questioned a deduction on your return. You must pay back the amount of any reimbursement or other expense allowance for which you do not adequately account or that is more than the amount for which you accounted.

Per Diem and Car Allowances

If your employer reimburses you for your expenses using a per diem or a car allowance, you can generally use the allowance as proof for the amount of your expenses. A per diem or car allowance satisfies the adequate accounting requirements for the amount of your expenses only if all of the following conditions apply.

- Your employer reasonably limits payments of your expenses to those that are ordinary and necessary in the conduct of the trade or business.
- The allowance is similar in form to and not more than the federal rate (defined later).
- You prove the time (dates), place, and business purpose of your expenses to your employer (as explained in Table 5-1) within a reasonable period of time.
- You are not related to your employer (as defined next). If you are related to your employer, you must be able to prove your expenses to the IRS even if you have already adequately accounted to your employer and returned any excess reimbursement.

If the IRS finds that an employer's travel allowance practices are not based on reasonably accurate estimates of travel costs (including recognition of cost differences in different areas for per diem amounts), you will not be considered to have accounted to your employer. In this case, you must be able to prove your expenses to the IRS.

Related to employer. You are related to your employer if:

- Your employer is your brother or sister, half brother or half sister, spouse, ancestor, or lineal descendant,
- Your employer is a corporation in which you own, directly or indirectly, more than 10% in value of the outstanding stock, or
- 3. Certain relationships (such as grantor, fiduciary, or beneficiary) exist between you, a trust, and your employer.

You may be considered to indirectly own stock, for purposes of (2), if you have an interest in a corporation, partnership, estate, or trust that owns the stock or if a member of your family or your partner owns the stock.

The federal rate. The federal rate can be figured using any one of the following methods.

- 1. For per diem amounts:
 - a. The regular federal per diem rate.
 - b. The standard meal allowance.
 - c. The high-low rate.
- 2. For car expenses:
 - a. The standard mileage rate.
 - b. A fixed and variable rate (FAVR).



For per diem amounts, use the rate in effect for the area where you stop for sleep or rest.

Regular federal per diem rate. The regular federal per diem rate is the highest amount that the federal government will pay to its employees for lodging, meals, and incidental expenses (or meals and incidental expenses only) while they are traveling away from home in a particular area. The rates are different for different locations. Your employer should have these rates available. (Employers can get Publication 1542,

which gives the rates in the continental United States for the current year. Publication 1542 is available on the Internet at *www.irs.gov.*)

The standard meal allowance. The standard meal allowance (discussed in chapter 1) is the federal rate for meals and incidental expenses (M&IE). The rate for most small localities in the United States is \$39 a day from January 1, through December 31, 2007. Most major cities and many other localities qualify for higher rates. The rates for localities within the continental United States are listed in Publication 1542. You can also find this information on the Internet at *www.gsa.gov.*

You receive an allowance only for meals and incidental expenses when your employer does one of the following.

- Provides you with lodging (furnishes it in kind).
- Reimburses you, based on your receipts, for the actual cost of your lodging.
- Pays the hotel, motel, etc., directly for your lodging.
- Does not have a reasonable belief that you had (or will have) lodging expenses, such as when you stay with friends or relatives or sleep in the cab of your truck.
- Figures the allowance on a basis similar to that used in computing your compensation, such as number of hours worked or miles traveled.

High-low rate. This is a simplified method of computing the federal per diem rate for travel within the continental United States. It eliminates the need to keep a current list of the per diem rate for each city.

Under the high-low method, the per diem amount for travel during January through September of 2007 is \$246 (including \$58 for M&IE) for certain high-cost locations. All other areas have a per diem amount of \$148 (including \$45 for M&IE). (Employers can get Publication 1542 (Revised October 2007) on the Internet, which gives the areas eligible for the \$246 per diem amount under the high-low method for all or part of this period.)



Effective October 1, 2007, the per diem rate for certain high-cost locations decreased to \$237 (including \$58 for

CAULCED creased to \$237 (including \$58 for M&IE). The rate for all other locations increased to \$152 (including \$45 for M&IE). However, an employer can continue to use the rates described in the preceding paragraph for the remainder of 2007 if those rates and locations are used consistently during October, November, and December for all employees. Employers who did not use the high-low method during the first 9 months of 2007 cannot begin to use it before 2008. See Revenue Procedure 2007-63 for more information. Also see Publication 1542 (available on the Internet at www.irs.gov).

Prorating the standard meal allowance on partial days of travel. The standard meal allowance is for a full 24-hour day of travel. If you travel for part of a day, such as on the days you depart and return, you must prorate the full-day M&IE rate. This rule also applies if your employer uses the regular federal per diem rate or the high-low rate. You can use either of the following methods to figure the federal M&IE for that day.

- 1. Method 1:
 - a. For the day you depart, add 3/4 of the standard meal allowance amount for that day.
 - b. For the day you return, add ³/₄ of the standard meal allowance amount for the preceding day.
- Method 2: Prorate the standard meal allowance using any method that you consistently apply and that is in accordance with reasonable business practice. For example, an employer can treat 2 full days of per diem (that includes M&IE) paid for travel away from home from 9 a.m. of one day to 5 p.m. of the next day as being no more than the federal rate. This is true even though a federal employee would be limited to a reimbursement of M&IE for only 1¹/₂ days of the federal M&IE rate.

The standard mileage rate. This is a set rate per mile that you can use to compute your deductible car expenses. For 2007, the standard mileage rate for the cost of operating your car for business use is $48\frac{1}{2}$ cents per mile.

Fixed and variable rate (FAVR). This is an allowance your employer may use to reimburse your car expenses. Under this method, your employer pays an allowance that includes a combination of payments covering fixed and variable costs, such as a cents-per-mile rate to cover your variable operating costs (such as gas, oil, etc.) plus a flat amount to cover your fixed costs (such as depreciation (or lease payments), insurance, etc.). If your employer will request the necessary records from you.

Reporting your expenses with a per diem or car allowance. If your reimbursement is in the form of an allowance received under an accountable plan, the following facts affect your reporting.

- The federal rate.
- Whether the allowance or your actual expenses were more than the federal rate.

The following discussions explain where to report your expenses depending upon how the amount of your allowance compares to the federal rate.

Allowance less than or equal to the federal rate. If your allowance is less than or equal to the federal rate, the allowance will not be included in box 1 of your Form W-2. You do not need to report the related expenses or the allowance on your return if your expenses are equal to or less than the allowance.

However, if your actual expenses are more than your allowance, you can complete Form 2106 and deduct the excess amount on Schedule A (Form 1040). If you are using actual expenses, you must be able to prove to the IRS the total amount of your expenses and reimbursements for the entire year. If you are using the standard meal allowance or the standard mileage rate, you do not have to prove that amount. **Example 1.** In April, Jeremy takes a 2-day business trip to Denver. The federal rate for Denver is \$176 per day. As required by his employer's accountable plan, he accounts for the time (dates), place, and business purpose of the trip. His employer reimburses him \$176 a day (\$352 total) for living expenses. Jeremy's living expenses in Denver are not more than \$176 a day.

Jeremy's employer does not include any of the reimbursement on his Form W-2 and Jeremy does not deduct the expenses on his return.

Example 2. In June, Matt takes a 2-day business trip to Boston. Matt's employer uses the high-low method to reimburse employees. Since Boston is a high-cost area, Matt is given an advance of \$246 a day (\$492 total) for his lodging, meals, and incidental expenses. Matt's actual expenses totaled \$700.

Since Matt's \$700 of expenses are more than his \$492 advance, he includes the excess expenses when he itemizes his deductions. Matt completes Form 2106 (showing all of his expenses and reimbursements). He must also allocate his reimbursement between his meals and other expenses as discussed later under *Completing Forms 2106 and 2106-EZ.*

Example 3. Nicole drives 10,000 miles a year for business. Under her employer's accountable plan, she accounts for the time (dates), place, and business purpose of each trip. Her employer pays her a mileage allowance of 35 cents a mile.

Since Nicole's \$4,850 expenses computed under the standard mileage rate (10,000 miles \times 481/₂ cents) are more than her \$3,500 reimbursement (10,000 miles \times 35 cents), she itemizes her deductions to claim the excess expenses. Nicole completes Form 2106 (showing all of her expenses and reimbursements) and enters \$1,350 (\$4,850 - \$3,500) as an itemized deduction.

Allowance more than the federal rate. If your allowance is more than the federal rate, your employer must include the allowance amount up to the federal rate in box 12 of your Form W-2. This amount is not taxable. However, the excess allowance will be included in box 1 of your Form W-2. You must report this part of your allowance as if it were wage income.

If your actual expenses are less than or equal to the federal rate, you do not complete Form 2106 or claim any of your expenses on your return.

However, if your actual expenses are more than the federal rate, you can complete Form 2106 and deduct those excess expenses. You must report on Form 2106 your reimbursements up to the federal rate (as shown in box 12 of your Form W-2) and all your expenses. You should be able to prove these amounts to the IRS.

Example 1. Laura lives and works in Austin. Her employer sent her to Albuquerque for 2 days on business. Laura's employer paid the hotel directly for her lodging and reimbursed Laura \$65 a day (\$130 total) for meals and incidental expenses. Laura's actual meal expenses were not more than the federal rate for Albuquerque, which is \$49 per day.

Her employer included the \$32 that was more than the federal rate (($65 - 49 \times 2$) in

Table 6-1. Reporting Travel, Entertainment, Gift, and Car Expenses and Reimbursements

| IF the type of reimbursement (or other expense allowance) arrangement is under: | AND the employee reports on Form 2106: * | |
|---|---|---|
| An accountable plan with: | | |
| Actual expense reimbursement: Adequate accounting made and excess returned | No amount. | No amount. |
| Actual expense reimbursement: Adequate accounting and return of excess both required <u>but</u> excess not returned | The excess amount as wages in box 1. | No amount. |
| Per diem or mileage allowance up to the federal rate: Adequate accounting made <u>and</u> excess returned | No amount. | All expenses and reimbursements only if excess expenses are claimed. Otherwise, form is not filed. |
| Per diem or mileage allowance up to the federal rate: Adequate accounting and return of excess both required <u>but</u> excess not returned | The excess amount as wages in box 1. The amount up to the federal rate is reported only in box 12—it is not reported in box 1. | No amount. |
| Per diem or mileage allowance exceeds the federal rate: Adequate accounting up to the federal rate only <u>and</u> excess not returned | The excess amount as wages in box 1. The amount up to the federal rate is reported only in box 12—it is not reported in box 1. | All expenses (and reimbursements reported on Form W-2, box 12) only if expenses in excess of the federal rate are claimed. Otherwise, form is not filed. |
| A nonaccountable plan with: | | |
| Either adequate accounting or return of excess, or both, not required by plan | The entire amount as wages in box 1. | All expenses. |
| No reimbursement plan: | The entire amount as wages in box 1. | All expenses. |

* You may be able to use Form 2106-EZ. See Completing Forms 2106 and 2106-EZ.

box 1 of Laura's Form W-2. Her employer shows \$98 (\$49 a day \times 2) in box 12 of her Form W-2. This amount is not included in Laura's income. Laura does not have to complete Form 2106; however, she must include the \$32 in her gross income as wages (by reporting the total amount shown in box 1 of her Form W-2).

Example 2. Joe also lives in Austin and works for the same employer as Laura. In May the employer sent Joe to San Diego for 4 days and paid the hotel directly for Joe's hotel bill. The employer reimbursed Joe \$75 a day for his meals and incidental expenses. The federal rate for San Diego is \$64 a day.

Joe can prove that his actual meal expenses totaled \$380. His employer's accountable plan will not pay more than \$75 a day for travel to San Diego, so Joe does not give his employer the records that prove that he actually spent \$380. However, he does account for the time, place, and business purpose of the trip. This is Joe's only business trip this year.

Joe was reimbursed \$300 (575×4 days), which is \$44 more than the federal rate of \$256 (64×4 days). The employer includes the \$44

as income on Joe's Form W-2 in box 1. The employer also enters 256 in box 12 of Joe's Form W-2.

Joe completes Form 2106 to figure his deductible expenses. He enters the total of his actual expenses for the year (\$380) on Form 2106. He also enters the reimbursements that were not included in his income (\$256). His total deductible expense, before the 50% limit, is \$124. After he figures the 50% limit on his unreimbursed meals and entertainment, he will include the balance, \$62, as an itemized deduction.

Example 3. Debbie drives 10,000 miles for business. Under her employer's accountable plan, she gets reimbursed 55 cents a mile, which is more than the standard mileage rate. Her total reimbursement is \$5,500.

Debbie's employer must include the reimbursement amount up to the standard mileage rate, \$4,850, in box 12 of her Form W-2. That amount is not taxable. Her employer must also include \$650 (\$5,500 - \$4,850) in box 1 of her Form W-2. This is the reimbursement that is more than the standard mileage rate. If Debbie's expenses are equal to or less than the standard mileage rate, she would not complete Form 2106. If her expenses are more than the standard mileage rate, she would complete Form 2106 and report her total expenses and reimbursement (shown in box 12 of her Form W-2). She would then claim the excess expenses as an itemized deduction.

Returning Excess Reimbursements

Under an accountable plan, you are required to return any excess reimbursement or other expense allowances for your business expenses to the person paying the reimbursement or allowance. Excess reimbursement means any amount for which you did not adequately account within a reasonable period of time. For example, if you received a travel advance and you did not spend all the money on business-related expenses, or you do not have proof of all your expenses, you have an excess reimbursement.

"Adequate accounting" and "reasonable period of time" were discussed earlier in this chapter.

Travel advance. You receive a travel advance if your employer provides you with an expense allowance before you actually have the expense, and the allowance is reasonably expected to be no more than your expense. Under an accountable plan, you are required to adequately account to your employer for this advance and to return any excess within a reasonable period of time.

If you do not adequately account for or do not return any excess advance within a reasonable period of time, the amount you do not account for or return will be treated as having been paid under a nonaccountable plan (discussed later).

Unproved amounts. If you do not prove that you actually traveled on each day for which you received a per diem or car allowance (proving the elements described in Table 5-1), you must return this unproved amount of the travel advance within a reasonable period of time. If you do not do this, the unproved amount will be considered paid under a nonaccountable plan (discussed later).

Per diem allowance more than federal rate. If your employer's accountable plan pays you an allowance that is higher than the federal rate, you do not have to return the difference between the two rates for the period you can prove business-related travel expenses. However, the difference will be reported as wages on your Form W-2. This excess amount is considered paid under a nonaccountable plan (discussed later).

Example. Your employer sends you on a 5-day business trip to Phoenix in March 2007 and gives you a \$400 ($\0×5 days) advance to cover your meals and incidental expenses. The federal per diem for meals and incidental expenses for Phoenix is \$59. Your trip lasts only 3 days. Under your employer's accountable plan, you must return the \$160 ($\80×2 days) advance for the 2 days you did not travel. You do not have to return the \$63 difference between the allowance you received and the federal rate for Phoenix ((\$80 - \$59) × 3 days). However, the

\$39 will be reported on your Form W-2 as wages.

Nonaccountable Plans

A nonaccountable plan is a reimbursement or expense allowance arrangement that does not meet one or more of the three rules listed earlier under *Accountable Plans*.

In addition, even if your employer has an accountable plan, the following payments will be treated as being paid under a nonaccountable plan:

- Excess reimbursements you fail to return to your employer, and
- Reimbursement of nondeductible expenses related to your employer's business. See *Reimbursement of nondeductible expenses*, earlier, under *Accountable Plans*.

An arrangement that repays you for business expenses by reducing the amount reported as your wages, salary, or other pay will be treated as a nonaccountable plan. This is because you are entitled to receive the full amount of your pay whether or not you have any business expenses.

If you are not sure if the reimbursement or expense allowance arrangement is an accountable or nonaccountable plan, ask your employer.

Reporting your expenses under a nonaccountable plan. Your employer will combine the amount of any reimbursement or other expense allowance paid to you under a nonaccountable plan with your wages, salary, or other pay. Your employer will report the total in box 1 of your Form W-2.

You must complete Form 2106 or 2106-EZ and itemize your deductions to deduct your expenses for travel, transportation, meals, or entertainment. Your meal and entertainment expenses will be subject to the 50% limit discussed in chapter 2. Also, your total expenses will be subject to the 2%-of-adjustedgross-income limit that applies to most miscellaneous itemized deductions.

Example 1. Kim's employer gives her \$1,000 a month (\$12,000 total for the year) for her business expenses. Kim does not have to provide any proof of her expenses to her employer, and Kim can keep any funds that she does not spend.

Kim is being reimbursed under a nonaccountable plan. Her employer will include the \$12,000 on Kim's Form W-2 as if it were wages. If Kim wants to deduct her business expenses, she must complete Form 2106 or 2106-EZ and itemize her deductions.

Example 2. Kevin is paid \$2,000 a month by his employer. On days that he travels away from home on business, his employer designates \$50 a day of his salary as paid to reimburse his travel expenses. Because his employer would pay Kevin his monthly salary whether or not he was traveling away from home, the arrangement is a nonaccountable plan. No part of the \$50 a day designated by his employer is treated as paid under an accountable plan.

Rules for Independent Contractors and Clients

This section provides rules for independent contractors who incur expenses on behalf of a client or customer. The rules cover the reporting and substantiation of certain expenses discussed in this publication, and they affect both independent contractors and their clients or customers.

You are considered an independent contractor if you are self-employed and you perform services for a customer or client.

Accounting to Your Client

If you received a reimbursement or an allowance for travel, entertainment, or gift expenses that you incurred on behalf of a client, you should provide an adequate accounting of these expenses to your client. If you do not account to your client for these expenses, you must include any reimbursements or allowances in income. You must keep adequate records of these expenses whether or not you account to your client for these expenses.

If you do not separately account for and seek reimbursement for meals and entertainment in connection with providing services for a client, you are subject to the 50% limit on those expenses. See 50% Limit in chapter 2.

Adequate accounting. As a self-employed person, you adequately account by reporting your actual expenses. You should follow the recordkeeping rules in chapter 5.

How to report. For information on how to report expenses on your tax return, see *Self-employed* at the beginning of this chapter.

Required Records for Clients or Customers

If you are a client or customer, you generally do not have to keep records to prove the reimbursements or allowances you give, in the course of your business, to an independent contractor for travel or gift expenses incurred on your behalf. However, you must keep records if:

- You reimburse the contractor for entertainment expenses incurred on your behalf, and
- The contractor adequately accounts to you for these expenses.

Contractor adequately accounts. If the contractor adequately accounts to you for entertainment expenses, you (the client or customer) must keep records documenting each element of the expense, as explained in chapter 5. Use your records as proof for a deduction on your tax return. If entertainment expenses are accounted for separately, you are subject to the 50% limit on entertainment. If the contractor adequately accounts to you for reimbursed amounts, you do not have to report the amounts on an information return.

Contractor does not adequately account. If the contractor does not adequately account to you for allowances or reimbursements of entertainment expenses, you do not have to keep records of these items. You are not subject to the 50% limit on entertainment in this case. You can deduct the reimbursements or allowances as payment for services if they are ordinary and necessary business expenses. However, you must file Form 1099-MISC to report amounts paid to the independent contractor if the total of the reimbursements and any other fees is \$600 or more during the calendar year.

Completing Forms 2106 and 2106-EZ

This section briefly describes how employees complete Forms 2106 and 2106-EZ. Table 6-1 explains what the employer reports on Form W-2 and what the employee reports on Form 2106. The instructions for the forms have more information on completing them.

If you are self-employed, do not file Form 2106 or 2106-EZ. Report your expenses on Schedule C, C-EZ, or F (Form 1040). See the instructions for the form that you must file.

Form 2106-EZ. You may be able to use the shorter Form 2106-EZ to claim your employee business expenses. You can use this form if you meet all of the following conditions.

- You are an employee deducting expenses attributable to your job.
- You were not reimbursed by your employer for your expenses (amounts included in box 1 of your Form W-2 are not considered reimbursements).
- If you are claiming car expenses, you are using the standard mileage rate.

Car expenses. If you used a car to perform your job as an employee, you may be able to deduct certain car expenses. These are generally figured on Form 2106, Part II, and then claimed on Form 2106, Part I, line 1, Column A. Car expenses using the standard mileage rate can also be figured on Form 2106-EZ by completing Part II and Part I, line 1.

Information on use of cars. If you claim any deduction for the business use of a car, you must answer certain questions and provide information about the use of the car. The information relates to the following items.

- Mileage (total, business, commuting, and other personal mileage).
- Percentage of business use.
- Date placed in service.
- Use of other vehicles.
- After-work use.
- Whether you have evidence to support the deduction.
- Whether or not the evidence is written.

Employees must complete Form 2106, Part II, Section A, or Form 2106-EZ, Part II, to provide this information.

Standard mileage rate. If you claim a deduction based on the standard mileage rate instead of your actual expenses, you must complete Form 2106, Part II, Section B. The amount on line 22 (Section B) is carried to Form 2106, Part I, line 1. In addition, on Part 1, line 2, you can deduct parking fees and tolls that apply to the business use of the car. If you file Form 2106-EZ, complete Part I, line 1, for the standard mileage rate and line 2 for parking fees and tolls. See *Standard Mileage Rate* in chapter 4 for information on using this rate.

Actual expenses. If you claim a deduction based on actual expenses, you cannot use Form 2106-EZ. You must complete Form 2106, Part II, Section C. In addition, unless you lease your car, you must complete Section D to show your depreciation deduction and any section 179 deduction you can claim.

If you are still using a car that is fully depreciated, continue to complete Section C. Since you have no depreciation deduction, enter zero on line 28. In this case, do not complete Section D.

Car rentals. If you claim car rental expenses on Form 2106, line 24a, you may have to reduce that expense by an inclusion amount as described in chapter 4. If so, you can show your car expenses and any inclusion amount as follows.

- 1. Compute the inclusion amount without taking into account your business use percentage for the tax year.
- 2. Report the inclusion amount from (1) on Form 2106, Part II, line 24b.
- Report on line 24c the net amount of car rental expenses (total car rental expenses minus the inclusion amount computed in (1)).

The net amount of car rental expenses will be adjusted on Form 2106, Part II, line 27, to reflect the percentage of business use for the tax year.

Transportation expenses. Show your transportation expenses that did not involve overnight travel on Form 2106, line 2, Column A, or on Form 2106-EZ, Part I, line 2. Also include on this line business expenses you have for parking fees and tolls. Do not include expenses of operating your car or expenses of commuting between your home and work.

Employee business expenses other than meals and entertainment. Show your other employee business expenses on Form 2106, Column A, lines 3 and 4, or Form 2106-EZ, lines 3 and 4. Do not include expenses for meals and entertainment on those lines. Line 4 is for expenses such as gifts, educational expenses (tuition and books), office-in-the-home expenses, and trade and professional publications.



If line 4 expenses are the only ones you are claiming, you received no reimbursements (or the reimbursements

were all included in box 1 of your Form W-2), and the Special Rules discussed later do not apply to you, do not complete Form 2106 or 2106-EZ. Claim these amounts directly on Schedule A (Form 1040), line 21. List the type and amount of each expense on the dotted lines and include the total on line 21. **Meal and entertainment expenses.** Show the full amount of your expenses for business-related meals and entertainment on Form 2106, line 5, Column B. Include meals while away from your tax home overnight and other business meals and entertainment. Enter 50% of the line 8, Column B, meal and entertainment expenses on line 9, Column B.

If you file Form 2106-EZ, enter the full amount of your meals and entertainment on the line to the left of line 5 and multiply the total by 50%. Enter the result on line 5.

Hours of service limits. If you are subject to the Department of Transportation's "hours of service" limits (as explained earlier under *Individuals subject to "hours of service" limits* in chapter 2), use 75% instead of 50% for meals while away from your tax home.

Reimbursements. Enter on Form 2106, line 7 (you cannot use Form 2106-EZ) the amounts your employer (or third party) reimbursed you that were not reported to you in box 1 of your Form W-2. This includes any amount reported under code L in box 12 of Form W-2.

Allocating your reimbursement. If you were reimbursed under an accountable plan and want to deduct excess expenses that were not reimbursed, you may have to allocate your reimbursement. This is necessary when your employer pays your reimbursement in the following manner:

- Pays you a single amount that covers meals and/or entertainment, as well as other business expenses, and
- Does not clearly identify how much is for deductible meals and/or entertainment.

You must allocate that single payment so that you know how much to enter in Form 2106, Column A and Column B of line 7.

Example. Rob's employer paid him an expense allowance of \$12,000 this year under an accountable plan. The \$12,000 payment consisted of \$5,000 for airfare and \$7,000 for entertainment and car expenses. The employer did not clearly show how much of the \$7,000 was for the cost of deductible entertainment. Rob actually spent \$14,000 during the year (\$5,500 for airfare, \$4,500 for entertainment, and \$4,000 for car expenses).

Since the airfare allowance was clearly identified, Rob knows that \$5,000 of the payment goes in Column A, line 7, of Form 2106. To allocate the remaining \$7,000, Rob uses the worksheet from the instructions for Form 2106. His completed worksheet follows.

| 1. | Enter the total amount of reimbursements your employer gave you that were not reported | |
|----|--|---------|
| | to you in box 1 of Form W-2 | \$7,000 |
| 2. | Enter the total amount of your | |
| | expenses for the periods | |
| | covered by this reimbursement | 8,500 |
| 3. | Of the amount on line 2, enter | |
| | your total expense for meals | |
| | and entertainment | 4,500 |
| 4. | Divide line 3 by line 2. Enter the | |
| | result as a decimal (rounded to | |
| | at least three places) | .529 |
| | | |

On line 7 of Form 2106, Rob enters \$8,297 (\$5,000 airfare and \$3,297 of the \$7,000) in Column A and \$3,703 (of the \$7,000) in Column B.

After you complete the form. After you have completed your Form 2106 or 2106-EZ, follow the directions on that form to deduct your expenses on the appropriate line of your tax return. For most taxpayers, this is line 21 of Schedule A (Form 1040). However, if you are a government official paid on a fee basis, a performing artist, an Armed Forces reservist, or a disabled employee with impairment-related work expenses, see *Special Rules*, later.

Limits on employee business expenses. Your employee business expenses may be subject to any of the three limits described next. They are figured in the following order on the specified form.

1. Limit on meals and entertainment. Certain meal and entertainment expenses are subject to a 50% limit. If you are an employee, you figure this limit on line 9 of Form 2106 or line 5 of Form 2106-EZ. (See 50% Limit in chapter 2.)

2. Limit on miscellaneous itemized deductions. If you are an employee, deduct your employee business expenses (as figured on Form 2106 or 2106-EZ) on line 21 of Schedule A (Form 1040). Most miscellaneous itemized deductions, including employee business expenses, are subject to a 2%-of-adjustedgross-income limit. This limit is figured on line 26 of Schedule A (Form 1040).

3. Limit on total itemized deductions. If your adjusted gross income (line 38 of Form 1040) is more than \$156,400 (\$78,200 if you are married filing separately), the total of certain itemized deductions, including employee business expenses, may be limited. See your form instructions for information on how to figure this limit.

Special Rules

This section discusses special rules that apply only to Armed Forces reservists, government officials who are paid on a fee basis, performing artists, and disabled employees with impairment-related work expenses.

Armed Forces Reservists Traveling More Than 100 Miles From Home

If you are a member of a reserve component of the Armed Forces of the United States and you travel more than 100 miles away from home in connection with your performance of services as a member of the reserves, you can deduct your travel expenses as an adjustment to gross income rather than as a miscellaneous itemized deduction. The amount of expenses you can deduct as an adjustment to gross income is limited to the regular federal per diem rate (for lodging, meals, and incidental expenses) and the standard mileage rate (for car expenses) plus any parking fees, ferry fees, and tolls. See *Per Diem and Car Allowances* earlier for more information. Any expenses in excess of these amounts can be claimed only as a miscellaneous itemized deduction subject to the 2% limit.

Member of a reserve component. You are a member of a reserve component of the Armed Forces of the United States if you are in the Army, Naval, Marine Corps, Air Force, or Coast Guard Reserve, the Army National Guard of the United States, the Air National Guard of the United States, or the Reserve Corps of the Public Health Service.

How to report. If you have reserve-related travel that takes you more than 100 miles from home, you should first complete Form 2106 or Form 2106-EZ. Then include your expenses for reserve travel over 100 miles from home, up to the federal rate, from Form 2106, line 10, or Form 2106-EZ, line 6, in the total on Form 1040, line 24. Subtract this amount from the total on Form 2106, line 10, or Form 2106-EZ, line 6, and deduct the balance as an itemized deduction on Schedule A (Form 1040), line 21.

You cannot deduct expenses of travel that does not take you more than 100 miles from home as an adjustment to gross income. Instead, you must complete Form 2106 or 2106-EZ and deduct those expenses as an itemized deduction on Schedule A (Form 1040), line 21.

Officials Paid on a Fee Basis

Certain fee-basis officials can claim their employee business expenses whether or not they itemize their other deductions on Schedule A (Form 1040).

Fee-basis officials are persons who are employed by a state or local government and who are paid in whole or in part on a fee basis. They can deduct their business expenses in performing services in that job as an adjustment to gross income rather than as a miscellaneous itemized deduction.

If you are a fee-basis official, include your employee business expenses from Form 2106, line 10, or Form 2106-EZ, line 6, in the total on Form 1040, line 24.

Expenses of Certain Performing Artists

If you are a performing artist, you may qualify to deduct your employee business expenses as an adjustment to gross income rather than as a miscellaneous itemized deduction. To qualify, you must meet all of the following requirements.

- During the tax year, you perform services in the performing arts as an employee for at least two employers.
- 2. You receive at least \$200 each from any two of these employers.
- 3. Your related performing-arts business expenses are more than 10% of your gross income from the performance of those services.
- 4. Your adjusted gross income is not more than \$16,000 before deducting these business expenses.

Special rules for married persons. If you are married, you must file a joint return unless you lived apart from your spouse at all times during the tax year. If you file a joint return, you must figure requirements (1), (2), and (3) separately for both you and your spouse. However, requirement (4) applies to your and your spouse's combined adjusted gross income.

Where to report. If you meet all of the above requirements, you should first complete Form 2106 or 2106-EZ. Then you include your performing-arts-related expenses from Form 2106, line 10, or Form 2106-EZ, line 6, in the total on Form 1040, line 24.

If you do not meet all of the above requirements, you do not qualify to deduct your expenses as an adjustment to gross income. Instead, you must complete Form 2106 or 2106-EZ and deduct your employee business expenses as an itemized deduction on Schedule A (Form 1040), line 21.

Impairment-Related Work Expenses of Disabled Employees

If you are an employee with a physical or mental disability, your impairment-related work expenses are not subject to the 2%-of-adjusted-gross-income limit that applies to most other employee business expenses. After you complete Form 2106 or 2106-EZ, enter your impairment-related work expenses from Form 2106, line 10, or Form 2106-EZ, line 6, on Schedule A (Form 1040), line 28, and identify the type and amount of this expense on the dotted line next to line 28. Enter your employee business expenses that are unrelated to your disability from Form 2106, line 10, or Form 2106, line 10, or Form 2106-EZ, line 6, on Schedule A (Form 1040), line 21.

Impairment-related work expenses are your allowable expenses for attendant care at your workplace and other expenses in connection with your workplace that are necessary for you to be able to work.

You are disabled if you have:

- A physical or mental disability (for example, blindness or deafness) that functionally limits your being employed, or
- A physical or mental impairment (for example, a sight or hearing impairment) that substantially limits one or more of your major life activities, such as performing manual tasks, walking, speaking, breathing, learning, or working.

You can deduct impairment-related expenses as business expenses if they are:

- Necessary for you to do your work satisfactorily,
- For goods and services not required or used, other than incidentally, in your personal activities, and
- Not specifically covered under other income tax laws.

Example 1. You are blind. You must use a reader to do your work. You use the reader both during your regular working hours at your place of work and outside your regular working hours

away from your place of work. The reader's services are only for your work. You can deduct your expenses for the reader as business expenses.

Example 2. You are deaf. You must use a sign-language interpreter during meetings while you are at work. The interpreter's services are used only for your work. You can deduct your expenses for the interpreter as business expenses.

Illustrated Examples

The following examples illustrate the reporting of travel, entertainment, gift, and transportation expenses on Forms 2106 and 2106-EZ. Business use of a car is shown using actual car expenses in *Example 1* and the standard mileage rate in *Example 2*. Sample records that prove some of the claimed expenses are also shown.

Example 1. David Pine purchased a new car for \$24,500 (including sales tax) on January 5, 2007. In 2007, he used the car 70% for business purposes. A sample page from David's logbook is illustrated in Table 6-2. He records his business mileage (but not his personal miles) and expenses daily.

David uses Form 2106 to claim actual car expenses. He completes Part II, Section A, as shown later on his illustrated form. He does not claim the section 179 deduction. He uses the MACRS double declining balance method (200% DB) to determine his depreciation deduction.

David's total depreciation deduction would normally be \$3,430 (\$24,500 (unadjusted basis) \times 70% (business use) \times 20% (from table 4-1)). However, it is limited in the first year to \$2,142 (\$3,060 (from the *Maximum Depreciation Deduction for Cars* table shown in chapter 4) \times 70%). He enters these amounts in Part II, Section D.

His other car expenses included \$5,150 for gas, oil, repairs, and insurance. He enters this amount in Part II, Section C, and multiplies it by the 70% business use. He adds this amount (\$3,605) to the depreciation deduction (\$2,142) and reports the total (\$5,747) on Part I, line 1.

His other transportation expenses for parking fees, tolls, and taxis were \$1,320. He enters this amount on Part I, line 2. David's employer reimbursed him a total of \$4,800 for his car and transportation expenses. This amount was paid from an accountable plan and was not shown on David's Form W-2. However, since he is claiming expenses that are more than his reimbursements, he must show the entire reimbursement amount on Part I, Column A, line 7. Since David had no meal or entertainment expenses, he enters his excess deductible expenses (\$2,267) on Part I, line 10. He can deduct these expenses (subject to the 2%-of-adjusted-gross-income limit) on Schedule A (Form 1040), line 21, if he itemizes his deductions.

Example 2. Bill Wilson is an employee of Fashion Clothing Co. in Manhattan, NY. In a typical travel week, Bill leaves his home on Long Island on Monday morning and drives to Albany to exhibit the Fashion line for 3 days to prospective customers. Then he drives to Troy to show Fashion's new line of merchandise to Town Department Store, an old customer. While in Troy,

he talks with Tom Brown, purchasing agent for Town Department Store, to discuss the new line. He later takes John Smith of Attire Co. out to dinner to discuss Attire Co.'s buying Fashion's new line of clothing.

Bill purchased his car on January 3, 2004. He uses the standard mileage rate for car expense purposes. He records his total mileage, business mileage, parking fees, and tolls for the year. Bill records his expenses and other pertinent information in his *Weekly Traveling Expense and Entertainment Record*, shown in Table 6-3. He obtains receipts for his expenses for lodging and for any other expenses of \$75 or more.

During the year, Bill drove a total of 25,000 miles of which 20,000 miles were for business.

Following the instructions for Form 2106-EZ, Part II, he answers all the questions and figures his car expense to be \$9,700 (20,000 \times 48½ cents per mile).

His total employee business expenses are shown in the following table.

Amount

Type of Expense

| Total | \$36,299 |
|--------------------------------|----------|
| Gifts, education, etc | |
| Entertainment | 3,250 |
| Lodging, laundry, dry cleaning | 18,318 |
| Meals | 3,861 |
| Car expenses | 9,700 |
| Parking fees and tolls | \$ 520 |
| .) | |

Bill received an allowance of \$33,000 (\$2,750 per month) to help offset his expenses. Bill did not have to account to his employer for the reimbursement and the \$33,000 was included as income in box 1 of his Form W-2.

Because Bill's reimbursement was included in his income and he is using the standard mileage rate for his car expenses, he files Form 2106-EZ with his tax return.

| Table 6-2. Daily Business Mileage and Expense Log | Name: | David Pine |
|---|-------|------------|
|---|-------|------------|

| | | | C | Odometer Readings | | | ses |
|--------|---|--------------------------------|--|-------------------|--------------------|--|----------------|
| Date | Destination (City, Town, or Area) | Business Purpose | Start | Stop | Miles this trip | Type (Gas, oil, tolls, etc.) | Amount |
| 6/3/07 | | | | | | | |
| 6/4/07 | Local (St. Louis) | Sales calls Sales calls | 8,097 8,188 91 8,211 8,486 275 | 8,097 | 97 8,188 91 (| | \$ 34.50 |
| 6/5/07 | Indianapolis | | | 8,486 275 | 275 | | 6.50 |
| 6/6/07 | Louisville | See Bob Smith (Pot. Client) | 8,486 | 8,599 | 113 | Gas/Repair flat tire | 36.00 55.00 |
| 6/7/07 | Return to St. Louis | | 8,599 | 8,875 | 276 | Gas | 35.50 |
| 6/8/07 | Local (St. Louis) | Sales calls | 8,914 | 9,005 | 91 | | |
| 6/9/07 | | | | | | | |
| | Weekly Total | | 8,097 | 9,005 | 846 | | \$ 167.50 |
| Yea | Total ar-to-Date | | | | 6,236 | | \$2,313.00 |



Employee Business Expenses

See separate instructions.

OMB No. 1545-0074 1 Attachment

Sequence No. 54

Department of the Treasury Internal Revenue Service (99)

Your

► Attach to Form 1040 or Form 1040NR.

| name | Occupation in which you incurred expenses | Socia | al security number |
|------------|---|-------|--------------------|
| David Pine | Sales | 55 | 9 00 9559 |
| | | | |

Part I **Employee Business Expenses and Reimbursements**

| Cto | Step 1 Enter Your Expenses | | Column A | | | Column B | |
|-----|---|---|---------------------------------------|--|--|----------------------------|--|
| Sle | | | Other Than Meals and Entertainment | | | Meals and Entertainment | |
| 1 | Vehicle expense from line 22 or line 29. (Rural mail carriers: See instructions.) | 1 | 5,747 | | | | |
| 2 | Parking fees, tolls, and transportation, including train, bus, etc., that did not involve overnight travel or commuting to and from work | 2 | 1,320 | | | | |
| 3 | Travel expense while away from home overnight, including lodging, airplane, car rental, etc. Do not include meals and entertainment | 3 | | | | | |
| 4 | Business expenses not included on lines 1 through 3. Do not include meals and entertainment. | 4 | | | | | |
| 5 | Meals and entertainment expenses (see instructions) | 5 | | | | | |
| 6 | Total expenses. In Column A, add lines 1 through 4 and enter the result. In Column B, enter the amount from line 5 | 6 | 7,067 | | | | |

Note: If you were not reimbursed for any expenses in Step 1, skip line 7 and enter the amount from line 6 on line 8.

Step 2 Enter Reimbursements Received From Your Employer for Expenses Listed in Step 1

| 7 | Enter reimbursements received from your employer that were not | | | | |
|---|--|---|-------|--|--|
| | reported to you in box 1 of Form W-2. Include any reimbursements | | | | |
| | reported under code "L" in box 12 of your Form W-2 (see | | | | |
| | instructions) | 7 | 4,800 | | |

Step 3 Figure Expenses To Deduct on Schedule A (Form 1040 or Form 1040NR)

| a line 7 is greater than line 6 in Column A, report the excess as income on Form 1040, line 7 (or on Form 1040NR, line 8) Note: If both columns of line 8 are zero, you cannot deduct employee business expenses. Stop here and attach Form 2106 to your return. 9 In Column A, enter the amount from line 8. In Column B, multiply line 8 by 50% (.50). (Employees subject to Department of Transportation (DOT) hours of service limits: Multiply meal expenses incurred while away from home on business by 75% (.75) instead of 50%. For details, see instructions.) | | 07) |
|---|-------|-----|
| income on Form 1040, line 7 (or on Form 1040NR, line 8) Note: If both columns of line 8 are zero, you cannot deduct employee business expenses. Stop here and attach Form 2106 to your return. 9 In Column A, enter the amount from line 8. In Column B, multiply line 8 by 50% (.50). (Employees subject to Department of Transportation (DOT) hours of service limits: Multiply meal expenses incurred while away from home on business by 75% (.75) | 2,267 | |
| income on Form 1040, line 7 (or on Form 1040NR, line 8) 8 2,267 Note: If both columns of line 8 are zero, you cannot deduct employee business expenses. Stop here and attach Form 2106 to 8 2,267 | | |
| | | |
| 8 Subtract line 7 from line 6. If zero or less, enter -0 However, if line 7 is greater than line 6 in Column A, report the excess as | | |

Page 36 Chapter 6 How To Report

| Section A—General Information (You must complete this section if you are claiming vehicle expenses.) (a) Vehicle 1 (b) Vehicle 2 11 Enter the data the vehicle was placed in service 11 17 5 //// //// 12 Total miles the vehicle was driven during 2007 12 20.000 miles miles miles 14 Percent of business use. Divide line 12 14 7//// 3 14.000 miles miles 15 Average daily roundrip commuting distance. 15 10 miles miles 16 Commuting miles included on line 12. 16 2.4000 miles miles miles 16 Other miles. Add lines 13 and 16 and subtract the total from line 12. 17 0.600 miles miles miles 17 Other miles. Add lines 13 and 16 and subtract the total from line 12. 17 0.600 miles miles miles 18 Do you fave evidence to support your deduction of the during off-durines? 17 7 Ves No 20 Do you have evidence to support your deduction of . 10 Vescion of Support your deduction of . Vescion of Support your deduction of . Vescion of Support your deduction of . 24 | _ | 2106 (2007) | | | | | | | | Page 2 |
|---|------------|---|----------------|---------------------|--------|------------------|--------|-----------------------|----------------|---------------|
| are claiming vehicle expenses.) (a) vehicle 1 (b) vehicle 2 11 Enter the date the vehicle was placed in service 11 11 5 7 12 Total miles the vehicle was driven during 2007 13 14.000 miles miles 13 Business miles included on line 12 14 70 % % 14 Percent of business use. Notice line 13 by line 12. 14 70 % % 15 Commuting miles included on line 12. 15 10 miles miles 16 Dayou (or your spous) have another voltice available for personal use miles miles miles 16 Dayou (or your spous) expony have another voltice available for personal use miles miles miles 17 Other miles. Add lines 13 and 16 and subtract the total from line 12. 17 2,600 miles miles 18 Dayou (or your spous) expony have another voltice available for personal use? | | | <u> </u> | | | | | | | |
| 12 Total miles the vehicle was driven during 2007 12 20,000 miles miles 13 Business miles included on line 12 13 14,000 miles miles 15 Average daily roundrip commuting distance. 15 10 miles miles 16 Commuting miles included on line 12 17 3,600 miles miles miles 17 Other miles. Add lines 13 and 16 and subtract the total from line 12 17 3,600 miles miles miles 18 Do you (or your spouse) have another vehicle available for personal use 016 2,400 miles miles miles 19 Was your vehicle structions for Part II to find out whether to complete this section C. 17 3,600 miles 17 19 Was your vehicle structions for Part II to find out whether to complete this section C. 17 14 14 16 20 Do you (ne pouse) hyour elevalue hypercentage (a) Vehicle 1 (b) Vehicle 2 16 14 16 14 16 14 16 14 16 14 16 14 16 14 16 14 16 14 16 16 16 < | | | (You r | nust complete t | inis s | ection if you | | (a) Vehicle 1 | (b) Vehic | cle 2 |
| 12 Total miles the vehicle was driven during 2007 12 22.0200 miles miles miles 13 Business miles included on line 12 13 4/0.000 miles miles 14 Percent of business use. Divide line 13 by line 12 14 4/0.000 miles miles 15 Order miles. Add lines 13 and 16 and subtract the total from line 12. 17 7.600 miles miles 16 Do you (ry our spuce) subport you relice available for personal use? Yes No 10 Was your vehicle available for personal use? Yes No 10 Was your vehicle available for personal use? Yes No Section B-Standard Mileage Rate (See the instructions for Part II to find out whether to complete this section or Section C. <td< th=""><th></th><th></th><th>laced</th><th>in service</th><th></th><th></th><th>11</th><th>1/5/07</th><th>/</th><th>/</th></td<> | | | laced | in service | | | 11 | 1/5/07 | / | / |
| 13 Business miles included on line 12 11 14 40000 miles miles miles 14 Percent of business use. Divide line 13 by line 12 14 14 70 % % 15 Average daily round'ity commuting distance. 15 10 miles miles miles 16 Commuting miles included on line 12 16 2.4000 miles miles 17 Other miles. Add lines 13 and 16 and subtract the total from line 12. 17 3.6000 miles miles 18 Do you fave evidence to support your deductor? | | | | | | | | | - | miles |
| 14 Parcent of business use. Divide line 13 by line 12. 14 70 %s %s 15 Average daily roundring orimiting distance. 15 10 miles miles 16 Commuting miles included on line 12. 17 3.600 miles miles 17 Other miles. Add lines 13 and 16 and subtract the total from line 12. 17 3.600 miles miles 18 Do you (ry our spose) subport your deduction?. 17 Yes No No 19 Was your vehicle available for personal use? 17 17 3.600 miles miles 19 Was your vehicle available for personal use? 17 17 3.600 miles No 20 Do you (reve outper) your deduction?. 17 Yes No No No Section D-Standard Mileage Rate (See the instructions for Part II to find out whether to complete this section or Section C.) 24 | | | | | | | 13 | | | |
| 15 Average daily roundrip commuting distance. 15 10 miles miles 16 Commuting miles included on line 12. 16 2.400 miles miles 17 Other miles. Add lines 13 and 16 and subtract the total from line 12. 17 3.600 miles miles 18 Do you (re your spouse) have another vehicle available for personal use? 10 17 18 No 20 bo you have evidence to support your deductor? 11 16 10 17 18 No 20 bo you have evidence to support your deductor? 11 10 10 Ves No 20 Multiply ine 13 by 48.56 (485) 22 24 16 10 1 | | | | | | | 14 | 70 % | | % |
| 16 Commuting miles included on line 12 16 2.400 miles miles 17 Other miles. Add lines 13 and 16 and subtract the total from line 12. 17 3.600 miles miles 18 Do you (ry our spuce) have another vehicle available for personal use during off-duty hours? 2 Ves No 19 Was your vehicle available for personal use during off-duty hours? 2 Ves No 20 Do you (reveal off-available for personal use during off-duty hours? 2 Ves No 21 drives, "is the evidence written? 2 Ves No 22 Gasoline, oil, repairs, vehicle insurance, etc. 23 5,150 24 23 Value of employer-provided vehicle apriletion is excluon constructions 240 240 240 240 24 Value of employer-provided vehicle and late bare vehicle and are completing Section C for the vehicle. 25 26 5,150 24 23 Deprociation (see instructions). 24 24 24 24 24 24 24 24 24 24 24 24 24 24 24 24 24 24 24 | | | | • | | | 15 | 10 miles | | |
| 17 Other miles. Add lines 13 and 16 and subtract the total from line 12. 17 3.600 miles miles 18 Do you (or your spouse) have another vehicle available for personal use? | | | | | | | 16 | | | |
| 16 Do you (or your spouse) have another vehicle available for personal use? Image: Constraint of the spont of the vehicle available for personal use? Image: Constraint of the vehicle available for personal use? Image: Constraint of the vehicle available for personal use? Image: Constraint of the vehicle available for personal use? Image: Constraint of the vehicle available for personal use? Image: Constraint of the vehicle available for personal use? Image: Constraint of the vehicle available for personal use? Image: Constraint of the vehicle available for personal use? Image: Constraint of the vehicle available for personal use? Image: Constraint of the vehicle available for personal use? Image: Constraint of the vehicle available for personal use? Image: Constraint of the vehicle available for personal use? Image: Constraint of the vehicle available for personal use? Image: Constraint of the vehicle available for personal use? Image: Constraint of the vehicle available for personal use? Image: Constraint of the vehicle available for personal use? Image: Constraint of the vehicle available for personal use? Image: Constraint of the vehicle available for personal use? Image: Constraint of the vehicle available for personal use? Image: Constraint of the vehicle available for personal use? Image: Constraint of the vehicle available for personal use? Image: Constraint of the vehicle available for personal use? Image: Constraint of the vehicle available for personal use? Image: Constraint of the vehicle available for personal use? Image: Constraint of the vehicle available for personal use? | | | | | | | | | | |
| 19 Was your vehicle svallable for personal use during off-duty hours? Image: Construction of Section C. Image: Construction of Construction of Construction of Section C. Image: Construction of Construction of Construction of Section C. Image: Construction of Construction of Construction of Construction of Section C. Image: Construction of Co | | | | | | | · | , | | |
| 20 by you have evidence to support your deduction?. | | | | | | | | | | · |
| 21 ft "Vss." is the evidence writen? | | Do you have evidence to suppor | t vour | deduction? | | Juis: | • • | | | |
| Section B—Standard Mileage Rate (See the instructions for Part II to find out whether to complete this section or Section C.) 22 22 Multiply line 13 by 48.56 (A85) | | If "Yes," is the evidence written? | | | | | | | | |
| Section C—Actual Expenses (a) Vehicle 1 (b) Vehicle 2 23 Gasoline, oil, repairs, vehicle insurance, etc. 24 24a 5,150 24a 24a 25 Value of employer-provided vehicle (applies only if 100% of annual less value was included on Form W-2-asee instructions). 24c 26 Add lines 23, 24c, and 25 26 27 Multiply line 26 by the percentage on line 14 27 28 2,142 29 Add lines 27 ad 28. Enter total here and on line 1. 29 5.7477 28 29 5,747 Section D—Depreciation of Vehicles (Use this section only if you owned the vehicle and are completing Section C for the vehicle.) 30 Enter cost or other basis (see instructions). 30 244.500 31 31 32 32 17,150 33 200DB 20% 34 3,060 35 3,060 36 3,060 37 7,150 38 Enter other basis (see instructions) 31 34 3,060 35 3,060 | Sect | tion B-Standard Mileage Rate (| See th | ne instructions for | Part | II to find out w | /hethe | r to complete this se | | |
| 23 Gasoline, oil, repairs, vehicle insurance, etc. 23 5,150 | | | | | | | | | | |
| insurance, etc. 23 5,150 24a 24a 24b 25 Value of employer-provided vehicle (applies only if 100% of annual lease value was included on Form W-2—see instructions) 26 26 Add lines 23, 24c, and 25. 26 27 Multiply line 26 by the percentage on line 14 27 28 2,142 2 29 24,142 2 20 5,747 28 21 2,142 2 29 5,747 28 29 5,747 29 30 Enter cost or other basis (see instructions) . 31 31 24,500 31 32 Multiply line 30 by line 14 (see instructions) . 32 33 Enter cost or other basis (see instructions) . 31 34 200DB 20%. 34 33 200DB 20%. 34 34 3,060 3,430 35 3,060 3,430 36 3,060 3,060 | <u>Sec</u> | tion C—Actual Expenses | | (a) |) Vehi | icle 1 | | (b) Ve | hicle 2 | |
| a Vehicle rentals 24a b Inclusion amount (see instructions) 24b c Subtract line 24b from line 24a 24c 25 Value of employer-provided vehicle (applies only if 100% of annual lease value was included on Form W-2—see instructions) 24c 26 Add lines 23, 24c, and 25 26 27 Multiply line 26 by the percentage on line 14 27 28 Depreciation (see instructions) 28 29 Add lines 27 and 28. Chert otal here and on line 1. 29 30 Enter cost or other basis (see instructions) 30 24 Multiply line 30 by line 14 (see instructions) 30 24 Multiply line 30 by line 14 (see instructions) 31 31 Enter depreciation method and percentage (see instructions) 32 32 Add lines 31 and 34 35 33 Add lines 31 and 34 35 34 Add lines 31 and 34 35 35 Add lines 31 and 34 37 36 Enter the smaller oline 35 36 37 Multiply line 36 by the percentage on line 14 37 36 Enter the smaller oline 35 37 37 Multiply line 36 by the percentage on line 31, ry ou skipped lines 36 and 37, enter the amount from line 35. Also enter this 37 36 and 37, enter the amount from line 35. Also e | 23 | Gasoline, oil, repairs, vehicle | | | | 5450 | | | | |
| 24b 24b b Inclusion amount (see instructions). 24c c Subtract line 24b from line 24a 24c 25 Value of employer-provided vehicle (applies only if 100% of annual lease value was included on Form W-2—see instructions) 25 26 Add lines 23, 24c, and 25. 26 27 Multiply line 26 by the percentage on line 14. 27 28 Add lines 27 and 28. Enter total hier and on line 1. 29 30 Enter cost or other basis (see instructions). 28 31 Enter cost or other basis (see instructions). 31 32 Multiply line 30 by line 14 (see instructions). 31 33 Enter depreciation method and percentage (see instructions). 32 34 Multiply line 33 (see instructions). 34 35 Add lines 31 and 34. 35 36 Enter the aplicable limit explained in the line 36 instructions. 36 37 Multiply line 36 by the percentage on line 31. 35 36 and 37, enter the smaller of line 35 36 36 and 37, enter the smaller of line 35 37 37 Multiply line 35. Also enter this 36 36 and 37, enter the smaller of line 35 37 37 Multiply line 35. Also enter this 37 38 Enter the smaller of line 35 | | - | | 1 | | 5,150 | | | | |
| c Subtract line 24b from line 24a 24c 25 Value of employer-provided vehicle (applies only if 100% of annual lease value was include on Form W-2-see instructions) 26 26 Add lines 23, 24c, and 25 26 27 Multiply line 26 by the percentage on line 14 27 28 Depreciation (see instructions) 28 29 Add lines 27 and 28. Enter total here and on line 1 29 30 Enter cost or other basis (see instructions) 29 31 24,500 31 32 Multiply line 30 by line 14 (see instructions) 31 33 24,500 31 34 31 32 35 Add lines 31 and 34 35 36 Add lines 31 and 34 36 36 Add lines 31 and 34 36 36 Add lines 31 and 34 36 37 Multiply line 36 by the percentage on line 14 37 36 Add lines 31 and 34 36 36 Add lines 31 and 34 36 37 Multiply line 36 by the percentage on line 136 shy the percentage on line 136 shy the percentage on l | 24a | Vehicle rentals | | | _ | | | | | |
| 25 Value of employer-provided vehicle (applies only if 100% of annual lease value was included on Form W-2see instructions). 25 26 Add lines 23, 24c, and 25 26 27 Multiply line 26 by the percentage on line 14 27 28 Depreciation (see instructions). 28 29 Add lines 27 and 28. Enter total here and on line 1 29 20 Enter cost or other basis (see instructions). 29 30 Enter cost or other basis (see instructions). 21 31 | b | | | | _ | | | | | |
| vehicle (applies only if 100% of annual lease value was included on Form W-2-see instructions), 25 26 5,150 27 Multiply line 26 by the percentage on line 14 27 28 2,142 29 26 20 5,747 20 5,747 21 5,747 22 5,747 20 5,747 21 5,747 22 5,747 23 Enter cost or other basis (see instructions) (a) Vehicle 1 30 Enter section 179 deduction (see instructions) 30 24,500 31 32 Multiply line 30 by line 14 (see instructions if you claimed the section 179 deduction or special allowance) 32 33 Enter depreciation method and percentage (see instructions) 34 34 3,430 35 3,430 36 3,430 37 2,142 38 3,430 39 3,430 30 2,000B 31 3,430 32 2,142 | С | Subtract line 24b from line 24a . | 24c | | | | | | | |
| vehicle (applies only if 100% of annual lease value was included on Form W-2-see instructions), 25 26 5,150 27 Multiply line 26 by the percentage on line 14 27 28 2,142 29 26 20 5,747 20 5,747 21 5,747 22 5,747 20 5,747 21 5,747 22 5,747 23 Enter cost or other basis (see instructions) (a) Vehicle 1 30 Enter section 179 deduction (see instructions) 30 24,500 31 32 Multiply line 30 by line 14 (see instructions if you claimed the section 179 deduction or special allowance) 32 33 Enter depreciation method and percentage (see instructions) 34 34 3,430 35 3,430 36 3,430 37 2,142 38 3,430 39 3,430 30 2,000B 31 3,430 32 2,142 | 25 | Value of employer-provided | | | | | | | | |
| annual lease value was included on Form W-2—see instructions) 26 Add lines 23, 240, and 25 27 Multiply line 26 by the percentage on line 14 28 Depreciation (see instructions), 29 Add lines 27 and 28. Enter total here and on line 1 29 Add lines 27 and 28. Enter total 29 Source (a) Vehicle and are completing Section C for the vehicle. 29 Control (a) Vehicle 1 (b) Vehicle 2 30 Enter cost or other basis (see instructions) 31 Enter section 179 deduction (see instructions) 32 Multiply line 30 by line 14 (see instructions) 33 Enter depreciation method and percentage (see instructions) 34 Multiply line 32 by the percentage on line 33 (se instructions) 35 Add lines 31 and 34 36 Enter the spalicable limit explained in the line 36 instructions 37 Multiply line 36 by the percentage on line 14 36 Enter the smaller of line 35 or line 37. fry ou skipped lines 36 and 37, enter the amount from line 35. Also enter this | | | | | | | | | | |
| 26 Add lines 23, 24c, and 25 26 5,150 27 Multiply line 26 by the percentage on line 14 27 3,605 28 Depreciation (see instructions) . 28 27 2,142 29 Add lines 27 and 28. Enter total here and on line 1 | | | | | | | | | | |
| 20 Add lines 2.1, 240, and 25.1, 27 Multiply line 2.6 by the percentage on line 1.1,, 28 28 2,142 29 Add lines 2.7 and 28. Enter total here and on line 1.1,, 29 Section D—Depreciation of Vehicles (Use this section only if you owned the vehicle and are completing Section C for the vehicle.) (a) Vehicle 1 (b) Vehicle 2 30 Enter cost or other basis (see instructions),, 31 Enter section 179 deduction (see instructions) if you claimed the section 179 deduction or special allowance), 33 Enter depreciation method and percentage (see instructions), 34 32,000 B 35 Add lines 31 and 34,,, 36 Enter the applicable limit explained in the line 36 instructions,,,,,,, | | on Form W-2—see instructions) | 25 | | - | | | | | |
| percentage on line 14 27 28 2,142 29 Add lines 27 and 28. Enter total here and on line 1 10 -Depreciation of Vehicles (Use this section only if you owned the vehicle and are completing Section C for the vehicle.) 30 Enter cost or other basis (see instructions) 31 | 26 | Add lines 23, 24c, and 25 | 26 | | | 5,150 | | | | |
| 28 Depreciation (see instructions) 28 29 Add lines 27 and 28. Enter total here and on line 1. 29 5ection D—Depreciation of Vehicles (Use this section only if you owned the vehicle and are completing Section C for the vehicle.) (a) Vehicle 1 (b) Vehicle 2 30 Enter cost or other basis (see instructions) 30 24,500 31 31 Enter section 179 deduction (see instructions if you claimed the section 179 deduction or special allowance) 31 31 32 Multiply line 30 by line 14 (see instructions) 31 32 17,150 33 Enter depreciation method and percentage (see instructions) 33 200DB 20% 34 3,430 3,430 34 35 3,060 31 36 36 3,060 31 36 36 3,060 31 36 37 Quitply line 36 by the percentage on line 35, Also enter the smaller of line 35, or line 37, fly ou skipped lines 36 and 37, enter the amount from line 35. Also enter this 37 | 27 | Multiply line 26 by the | | | | | | | | |
| 20 Add lines 27 and 28. Enter total here and on line 1 | | percentage on line 14 | | | | | | | | |
| here and on line 1. 29 5,747 Section D—Depreciation of Vehicles (Use this section only if you owned the vehicle and are completing Section C for the vehicle.) (a) Vehicle 1 (b) Vehicle 2 30 Enter cost or other basis (see instructions) | 28 | Depreciation (see instructions) . | 28 | | | 2,142 | | | | |
| Section D—Depreciation of Vehicles (Use this section only if you owned the vehicle and are completing Section C for the vehicle.) 30 Enter cost or other basis (see instructions) (a) Vehicle 1 (b) Vehicle 2 31 Enter section 179 deduction (see instructions if you claimed the section 179 deduction or special allowance) 31 31 32 Multiply line 30 by line 14 (see instructions if you claimed the section 179 deduction or special allowance) 32 17,150 33 Enter depreciation method and percentage (see instructions) 32 200DB 20% 34 Multiply line 32 by the percentage on line 33 (see instructions) 34 35 3,430 36 Enter the applicable limit explained in the line 36 instructions 36 3,060 36 3,430 37 Multiply line 36 by the percentage on line 14 37 2,142 38 Enter the smaller of line 35 or line 37. If you skipped lines 36 or line 35. Also enter this 37 2,142 37 | 29 | Add lines 27 and 28. Enter total | | | | | | | | |
| (a) Vehicle 1 (b) Vehicle 2 30 Enter cost or other basis (see instructions) | | | | | | | | | | |
| 30 Enter cost or other basis (see instructions) 30 24,500 31 31 Enter section 179 deduction (see instructions) 31 31 31 32 Multiply line 30 by line 14 (see instructions if you claimed the section 179 deduction or special allowance) 32 17,150 32 33 Enter depreciation method and percentage (see instructions) 33 200DB 20% 33 32 34 Multiply line 32 by the percentage on line 33 (see instructions) 35 3,430 35 3,430 36 Enter the applicable limit explained in the line 36 instructions 36 3,060 37 37 Multiply line 36 by the percentage on line 14 36 3,060 37 37 Multiply line 36 by the percentage on line 37. If you skipped lines 36 and 37, enter the amount from line 35. Also enter this 37 2,142 | Sec | tion D—Depreciation of Vehicles | <u>(Use tł</u> | | | | le and | | | ehicle.) |
| instructions) 30 24,500 31 Enter section 179 deduction (see instructions) 31 32 Multiply line 30 by line 14 (see instructions if you claimed the section 179 deduction or special allowance) 31 33 Enter depreciation method and percentage (see instructions) 34 Multiply line 32 by the percentage on line 33 (see instructions) 35 Add lines 31 and 34 36 3,060 37 Multiply line 36 by the percentage on line 14 38 Enter the smaller of line 35 or line 37. If you skipped lines 36 and 37, enter the amount from line 35. Also enter this | | | | (a) |) Vehi | icle 1 | | (b) Ve | hicle 2 | |
| and reduction of y = 1 + 1 + 1 + 1 + 1 + 1 + 1 + 1 + 1 + 1 | 30 | | 30 | 24 500 | | | | | | |
| (see instructions) | 31 | , | | 21,000 | | | | | | |
| instructions if you claimed the section 179 deduction or special allowance) | 51 | | 31 | | | | | Г | | |
| instructions if you claimed the section 179 deduction or special allowance) | 32 | Multiply line 30 by line 14 (see | | | | | | | | |
| section 179 deduction or special allowance) 33 Enter depreciation method and percentage (see instructions) . 34 Multiply line 32 by the percentage on line 33 (see instructions) 35 Add lines 31 and 34 36 Enter the applicable limit explained in the line 36 instructions 37 Multiply line 36 by the percentage on line 14 38 Enter the smaller of line 35 or line 37. If you skipped lines 36 and 37, enter the amount from line 35. Also enter this | | | | | | | | | | |
| 33 Enter depreciation method and percentage (see instructions) 34 Multiply line 32 by the percentage on line 33 (see instructions) 35 Add lines 31 and 34 36 Enter the applicable limit explained in the line 36 instructions 37 Multiply line 36 by the percentage on line 14 38 Enter the smaller of line 35 or line 37. If you skipped lines 36 and 37, enter the amount from line 35. Also enter this | | | | 17150 | | | | | | |
| percentage (see instructions) 33 200DB 20% 34 Multiply line 32 by the percentage on line 33 (see instructions) 35 Add lines 31 and 34 36 Enter the applicable limit explained in the line 36 instructions 37 Multiply line 36 by the percentage on line 14 38 Enter the smaller of line 35 or line 37. If you skipped lines 36 and 37, enter the amount from line 35. Also enter this 30 200DB 20% 31 200DB 20% 32 3,430 34 35 3,430 35 3,430 36 3,060 37 Multiply line 36 by the percentage on line 14 37 2,142 | | . , | 32 | 17,150 | | | | | | |
| 34 Multiply line 32 by the percentage on line 33 (see instructions) . 35 Add lines 31 and 34 . 36 Enter the applicable limit explained in the line 36 instructions . 37 Multiply line 36 by the percentage on line 14 . 38 Enter the smaller of line 35 or line 37. If you skipped lines 36 and 37, enter the amount from line 35. Also enter this 37 | 33 | | | 000000 00 | | | | | | |
| on line 33 (see instructions) 35 Add lines 31 and 34 36 Enter the applicable limit explained in the line 36 instructions 37 Multiply line 36 by the percentage on line 14 38 Enter the smaller of line 35 or line 37. If you skipped lines 36 and 37, enter the amount from line 35. Also enter this | | | 33 | 20008 20 |)% | | | | | |
| 35 Add lines 31 and 34 35 3,430 36 Enter the applicable limit explained in the line 36 instructions 36 3,060 37 Multiply line 36 by the percentage on line 14 36 3,060 38 Enter the smaller of line 35 or line 37. If you skipped lines 36 and 37, enter the amount from line 35. Also enter this 37 2,142 | 34 | ,,,,,,,,,,,,,,,,,,,,,,,,,,,,,,,,,,,,,,, | | | | 7 470 | | | | |
| 36 Enter the applicable limit explained in the line 36 instructions 36 3,060 37 Multiply line 36 by the percentage on line 14 37 2,142 38 Enter the smaller of line 35 or line 37. If you skipped lines 36 and 37, enter the amount from line 35. Also enter this 37 2,142 | | | | | | | | | | |
| in the line 36 instructions | 35 | Add lines 31 and 34 | 35 | | _ | 3,430 | | | | |
| 37 Multiply line 36 by the percentage on line 14 37 38 Enter the smaller of line 35 or line 37. If you skipped lines 36 and 37, enter the amount from line 35. Also enter this 37 | 36 | | 36 | 3.060 | | | | | | |
| percentage on line 14 37 2,142 38 Enter the smaller of line 35 or line 37. If you skipped lines 36 and 37, enter the amount from line 35. Also enter this 1 | 27 | | | | | | | I | | |
| 38 Enter the smaller of line 35 or line 37. If you skipped lines 36 and 37, enter the amount from line 35. Also enter this | 31 | | 37 | | | 2.142 | | | | |
| or line 37. If you skipped lines 36 and 37, enter the amount from line 35. Also enter this | 20 | | | | | | | | | |
| 36 and 37, enter the amount from line 35. Also enter this | 30 | | | | | | | | | |
| from line 35. Also enter this | | | | | | | | | | |
| | | | | | | | | | | |
| | | | 38 | | | 2,142 | | | | |
| Form 2106 (2007) | | | 1 | | | , | 1 | | Form 21 | 06 (2007) |

THIS IS NOT AN OFFICIAL INTERNAL REVENUE FORM

Table 6-3. Weekly Traveling Expense and Entertainment Record

| Expense | es | Sunday | Monda | v | Tuesda | v | Wednesd | av | Thursda | v | Friday | | Saturday | Total | |
|--|--------------|-----------------|------------|-------|--------------------|----------|---------------------|------|-----------------|----------|----------|------|----------------|-------|---------------|
| 1. Travel Expe | | Cunday | monau | y | Tucouu | y | Weanesa | ay | maroaa | y | Thady | | Catalady | Total | Т |
| Airlines | | | | | | | | | | | | | | | |
| Excess bagg | age | | | | | | | | | | | | | | |
| Bus - Train | | | | | | | | | | | | | | | Τ |
| Cab and Lim | ousine | | | | | | | | | | | | | | T |
| Tips | | | | | | | | | | | | | | | t |
| Porter | | | | | | | | | | | | | | | t |
| 2. Meals and L | odging: | | | | | | | | | 0.5 | | | | | t |
| Breakfast | | | | | 8 | 75 | 8 | 00 | 8 | 25 | 9 | 00 | | 34 | 0 |
| Lunch | | | 9 | 75 | 10 | 00 | 10 | 25 | 10 | 25 | 10 | 50 | | 50 | |
| Dinner | | | 22 | 00 | 20 | 25 | 21 | 50 | | | | | | 63 | |
| Hotel and M | otel | | 103 | 00 | 103 | 00 | 103 | 00 | 83 | 00 | | | | 392 | t |
| (Detail in Scl | | ļ | 100 | 00 | 100 | 00 | 100 | 00 | 00 | 00 | | | | 032 | 4 |
| Entertainme (Detail in Sch | | | | | | | | | 75 | 00 | | | | 75 | 0 |
| 4. Other Exper | | | | | | | | | | | | | | | + |
| Postage | | | | | | | | | | | | | | | |
| Telephone & | Telegraph | | 5 | 50 | | | | | | | 4 | 00 | | 9 | 1 |
| Stationery & | Printing | | | | | | | | | | | | | | t |
| Stenographe | - | | - | | | | | | | | | | | | t |
| Sample Roo | | | | | 50 | 00 | 50 | 00 | | | | | | 100 | $\frac{1}{2}$ |
| Advertising | | | | | | | | | | | | | | 100 | t |
| Assistant(s) a | | | | | 100 | 00 | 100 | 00 | | | | | | 200 | \pm |
| Trade Shows | () | | | | 100 | 00 | 100 | 00 | | | | | | 200 | + |
| (Detail milea) Gas, oil, lube Repairs, part | e, wash | | | | | | | | | | | | | | - |
| Tires, supplie | | | | | | | | | | | | | | | t |
| Parking fees | | | 8 | 00 | | | | | 6 | 00 | 6 | 00 | | 20 | |
| 6. Other (Identi | | | | | | | | | | | | | | | f |
| Total | iy) | | 148 | 25 | 292 | 00 | 292 | 75 | 182 | 50 | 29 | 50 | | 945 | + |
| | ainted bille | | | - | | | | | | 50 | 23 | 50 | | 343 | 1 |
| Note: Attach red | - | S IOF (I) ALL I | ouging and | (2) 2 | any other e | sype | | 5.00 | o or more. | | | | | | |
| Schedule A - C | | | | | 57.0 | ~~ | 57.0 | 50 | 57.0 | 00 | | | | | _ |
| Mileage: End | a | | 57,6 | | 57,6 | | 57,6 | | 57,6 | | 57,8 | | | | _ |
| Start | | L | 57,4 | | 57,6 | | 57,6 | _ | 57,6 | | 57,6 | | | | |
| Total | | ļ | | 55 | | 20 | | 30 | | 10 | | 80 | | | 39 |
| Business Milea | - | | 1 | 55 | | 20 | | 30 | | 10 | 1 | 70 | | 3 | 38 |
| Schedule B - L | | | | | | | | | | | | | | | _ |
| or | | | Bay Hote | 9 | Bay Hote Albany | 1 | Bay Hotel Albany | | Modern Hotel | | | | | | |
| Motel Ci Schedule C - E | | | Albally | | Albally | | Albally | | Troy | | | | | | _ |
| | | | | | | | | | | | | | | | |
| Date | Item | Place | | | Amoun | | | | Purpose | | | | iness Relation | ship | |
| August 10, 2007 | Bar | John's Stea | ik House | | 25 | 00 | Discuss | pur | rcnases | | Smith-At | tire | C0. | | |
| | Dinner | Troy | | | 50 | 00 | | | | | | | | | |
| | | | | | | - | | | | | | | | | _ |
| | | | | | | | | | | | | | | | _ |
| | | | | | | | | | | | | | | | _ |

WEEKLY REIMBURSEMENTS:

Travel and transportation expenses ______N/A___

Other reimbursements . . . _ _ _ TOTAL _ _

| Form 2106-EZ |
|---------------------|
|---------------------|

Department of the Treasury Internal Revenue Service (99)

Unreimbursed Employee Business Expenses

OMB No. 1545-0074 Attachment Sequence No. 54A

Attach to Form 1040 or Form 1040NR.

| Your name | Occupation in which you incurred expenses | Social security number |
|-------------|---|------------------------|
| Bill Wilson | Sales | 555 00 5555 |

You May Use This Form Only if All of the Following Apply.

• You are an employee deducting ordinary and necessary expenses attributable to your job. An ordinary expense is one that is common and accepted in your field of trade, business, or profession. A necessary expense is one that is helpful and appropriate for your business. An expense does not have to be required to be considered necessary.

• You do not get reimbursed by your employer for any expenses (amounts your employer included in box 1 of your Form W-2 are not considered reimbursements for this purpose).

• If you are claiming vehicle expense, you are using the standard mileage rate for 2007.

Caution: You can use the standard mileage rate for 2007 only if: (a) you owned the vehicle and used the standard mileage rate for the first year you placed the vehicle in service, or (b) you leased the vehicle and used the standard mileage rate for the portion of the lease period after 1997.

| rt I Figure Your Expenses | | | |
|--|--|--|--|
| Vehicle expense using the standard mileage rate. Complete Part II and multiply line 8a by 48.5¢ (.485) | 1 | 9,700 | |
| Parking fees, tolls, and transportation, including train, bus, etc., that did not involve overnight travel or commuting to and from work | 2 | 520 | |
| Travel expense while away from home overnight, including lodging, airplane, car rental, etc. Do not include meals and entertainment | 3 | 18,318 | |
| Business expenses not included on lines 1 through 3. Do not include meals and | 4 | 650 | |
| Meals and entertainment expenses: $\frac{7,111}{2} \times 50\%$ (.50). (Employees subject to Department of Transportation (DOT) hours of service limits: Multiply meal expenses incurred | 5 | 3,556 | |
| Total expenses. Add lines 1 through 5. Enter here and on Schedule A (Form 1040), line 21 (or on Schedule A (Form 1040NR, line 9)). (Armed Forces reservists, fee-basis state or local government officials, qualified performing artists, and individuals with disabilities: See the | | 32 744 | |
| | Vehicle expense using the standard mileage rate. Complete Part II and multiply line 8a by 48.5¢ (.485) Parking fees, tolls, and transportation, including train, bus, etc., that did not involve overnight travel or commuting to and from work Travel expense while away from home overnight, including lodging, airplane, car rental, etc. Do not include meals and entertainment Business expenses not included on lines 1 through 3. Do not include meals and entertainment Meals and entertainment expenses: \$ | Vehicle expense using the standard mileage rate. Complete Part II and multiply line 8a by 48.5¢ (.485) | Vehicle expense using the standard mileage rate. Complete Part II and multiply line 8a by 48.5¢ (.485) |

Information on Your Vehicle. Complete this part only if you are claiming vehicle expense on line 1. Part II

| For F | r Paperwork Reduction Act Notice, see page 4. Cat. No. 20604Q Form 2106 | -EZ (2007 |
|-------|--|-----------|
| b | b If "Yes," is the evidence written? | s 🗌 No |
| 11a | a Do you have evidence to support your deduction? | s 🗆 No |
| 10 | Was your vehicle available for personal use during off-duty hours? | i 🗌 No |
| 9 | Do you (or your spouse) have another vehicle available for personal use? | S 🗌 No |
| | a Business 20,000 b Commuting (see instructions) 2,600 c Other 2,400 | |
| 8 | Of the total number of miles you drove your vehicle during 2007, enter the number of miles you used your vehicle | for: |
| 7 | When did you place your vehicle in service for business use? (month, day, year) | 1 |



How To Get Tax Help

You can get help with unresolved tax issues, order free publications and forms, ask tax questions, and get information from the IRS in several ways. By selecting the method that is best for you, you will have quick and easy access to tax help.

Contacting your Taxpayer Advocate. The Taxpayer Advocate Service (TAS) is an independent organization within the IRS whose employees assist taxpayers who are experiencing economic harm, who are seeking help in resolving tax problems that have not been resolved through normal channels, or who believe that an IRS system or procedure is not working as it should.

You can contact the TAS by calling the TAS toll-free case intake line at 1-877-777-4778 or TTY/TDD 1-800-829-4059 to see if you are eligible for assistance. You can also call or write to your local taxpayer advocate, whose phone number and address are listed in your local telephone directory and in Publication 1546, Taxpayer Advocate Service – Your Voice at the IRS. You can file Form 911, Request for Taxpayer Advocate Service Assistance (And Application for Taxpayer Assistance Order), or ask an IRS employee to complete it on your behalf. For more information, go to *www.irs.gov/advocate*.

Taxpayer Advocacy Panel (TAP). The TAP listens to taxpayers, identifies taxpayer issues, and makes suggestions for improving IRS services and customer satisfaction. If you have suggestions for improvements, contact the TAP, toll free at 1-888-912-1227 or go to *www.improveirs.org.*

Low Income Taxpayer Clinics (LITCs).

LITCs are independent organizations that provide low income taxpayers with representation in federal tax controversies with the IRS for free or for a nominal charge. The clinics also provide tax education and outreach for taxpayers with limited English proficiency or who speak English as a second language. Publication 4134, Low Income Taxpayer Clinic List, provides information on clinics in your area. It is available at *www. irs.gov* or at your local IRS office.

Free tax services. To find out what services are available, get Publication 910, IRS Guide to Free Tax Services. It contains a list of free tax publications and describes other free tax information services, including tax education and assistance programs and a list of TeleTax topics.

Accessible versions of IRS published products are available on request in a variety of alternative formats for people with disabilities.



Internet. You can access the IRS website at *www.irs.gov* 24 hours a day, 7 days a week to:

- *E-file* your return. Find out about commercial tax preparation and *e-file* services available free to eligible taxpayers.
- Check the status of your 2007 refund. Click on Where's My Refund. Wait at least 6 weeks from the date you filed your return (3 weeks if you filed electronically). Have your 2007 tax return available because you will need to know your social security number, your filing status, and the exact whole dollar amount of your refund.
- Download forms, instructions, and publications.
- Order IRS products online.
- Research your tax questions online.
- Search publications online by topic or keyword.
- View Internal Revenue Bulletins (IRBs) published in the last few years.
- Figure your withholding allowances using the withholding calculator online at www.irs.gov/individuals.
- Determine if Form 6251 must be filed using our Alternative Minimum Tax (AMT) Assistant.
- Sign up to receive local and national tax news by email.
- Get information on starting and operating a small business.

Phone. Many services are available by phone.

- Ordering forms, instructions, and publications. Call 1-800-829-3676 to order current-year forms, instructions, and publications, and prior-year forms and instructions. You should receive your order within 10 days.
- Asking tax questions. Call the IRS with your tax questions at 1-800-829-1040.
- Solving problems. You can get face-to-face help solving tax problems every business day in IRS Taxpayer Assistance Centers. An employee can explain IRS letters, request adjustments to your account, or help you set up a payment plan. Call your local Taxpayer Assistance Center for an appointment. To find the number, go to www.irs.gov/localcontacts or look in the phone book under United States Government, Internal Revenue Service.
- TTY/TDD equipment. If you have access to TTY/TDD equipment, call 1-800-829-4059 to ask tax questions or to order forms and publications.
- TeleTax topics. Call 1-800-829-4477 to listen to pre-recorded messages covering various tax topics.
- Refund information. To check the status of your 2007 refund, call 1-800-829-4477

and press 1 for automated refund information or call 1-800-829-1954. Be sure to wait at least 6 weeks from the date you filed your return (3 weeks if you filed electronically). Have your 2007 tax return available because you will need to know your social security number, your filing status, and the exact whole dollar amount of your refund.

Evaluating the quality of our telephone services. To ensure IRS representatives give accurate, courteous, and professional answers, we use several methods to evaluate the quality of our telephone services. One method is for a second IRS representative to listen in on or record random telephone calls. Another is to ask some callers to complete a short survey at the end of the call.



Walk-in. Many products and services are available on a walk-in basis.

- Products. You can walk in to many post offices, libraries, and IRS offices to pick up certain forms, instructions, and publications. Some IRS offices, libraries, grocery stores, copy centers, city and county government offices, credit unions, and office supply stores have a collection of products available to print from a CD or photocopy from reproducible proofs. Also, some IRS offices and libraries have the Internal Revenue Code, regulations, Internal Revenue Bulletins, and Cumulative Bulletins available for research purposes.
- Services. You can walk in to your local Taxpayer Assistance Center every business day for personal, face-to-face tax help. An employee can explain IRS letters, request adjustments to your tax account, or help you set up a payment plan. If you need to resolve a tax problem, have questions about how the tax law applies to your individual tax return, or you're more comfortable talking with someone in person, visit your local Taxpayer Assistance Center where you can spread out your records and talk with an IRS representative face-to-face. No appointment is necessary, but if you prefer, you can call your local Center and leave a message requesting an appointment to resolve a tax account issue. A representative will call you back within 2 business days to schedule an in-person appointment at your convenience. To find the number, go to www. irs.gov/localcontacts or look in the phone book under United States Government, Internal Revenue Service.

Mail. You can send your order for forms, instructions, and publications to the address below. You should receive a response within 10 days after your request is received.

National Distribution Center P.O. Box 8903 Bloomington, IL 61702-8903



CD/DVD for tax products. You can order Publication 1796, IRS Tax Products CD/DVD, and obtain:

- · Current-year forms, instructions, and publications.
- · Prior-year forms, instructions, and publications.
- · Bonus: Historical Tax Products DVD -Ships with the final release.
- Tax Map: an electronic research tool and finding aid.
- Tax law frequently asked questions.
- Tax Topics from the IRS telephone response system.
- · Fill-in, print, and save features for most tax forms.
- Internal Revenue Bulletins.
- Toll-free and email technical support.
- The CD which is released twice during the year.
 - The first release will ship the beginning of January 2008.
 - The final release will ship the beginning of March 2008.

Purchase the CD/DVD from National Technical Information Service (NTIS) at www.irs.gov/ cdorders for \$35 (no handling fee) or call 1-877-CDFORMS (1-877-233-6767) toll free to buy the CD/DVD for \$35 (plus a \$5 handling fee). Price is subject to change.



CD for small businesses. Publication 3207, The Small Business Resource Guide CD for 2007, is a must for every small business owner or any taxpayer about to

start a business. This year's CD includes: · Helpful information, such as how to pre-

- pare a business plan, find financing for your business, and much more.
- · All the business tax forms, instructions, and publications needed to successfully manage a business.
- Tax law changes for 2007.
- Tax Map: an electronic research tool and finding aid.
- · Web links to various government agencies, business associations, and IRS organizations.
- "Rate the Product" survey—your opportunity to suggest changes for future editions.
- A site map of the CD to help you navigate the pages of the CD with ease.
- · An interactive "Teens in Biz" module that gives practical tips for teens about starting their own business, creating a business plan, and filing taxes.

An updated version of this CD is available each year in early April. You can get a free copy by calling 1-800-829-3676 or by visiting www.irs. gov/smallbiz.

Appendices

There are sixteen appendices.

Appendices A-1 through A-6 show the lease inclusion amounts that you may need to report if you leased a car (other than a truck or van, or an electric car) for 30 days or more. The tables are numbered.

Appendices B-1 through B-5 show the lease inclusion amounts that you may need to report if you leased a truck or van.

Appendices C-1 through C-5 show the lease inclusion amounts that you may need to report if you leased an electric car before 2007.

If any of these apply to you, use the appendix for the year you first leased the car. (See chapter 4.)

| Appendix A-1 | . Inclusion | Amounts 1 | for Cars | First Lease | d in 199 | 98 through 2002 |
|--------------|-------------|-----------|----------|-------------|----------|-----------------|
|--------------|-------------|-----------|----------|-------------|----------|-----------------|

| | | Tax Year of Lease ¹ | | | | | | | |
|------------------|-------------------|-------------------------------------|-------------------------------------|-------------------------------------|-------------------------------------|------------------------------------|--|--|--|
| | Fair Market Value | For Lease Term Beginning in 1998 | For Lease Term Beginning in 1999 | For Lease Term Beginning in 2000 | For Lease Term Beginning in 2001 | For Lease Term Beginning in 200 | | | |
| Over | Not Over | 5th and Later | 5th and Later | 5th and Later | 5th and Later | 5th and Later | | | |
| 15,500 | \$ 15,800 | \$ 0 | \$ 6 | \$ 12 | \$ 11 | \$ 6 | | | |
| 15,800 | 16,100 | 14 | 14 | 23 | 22 | 13 | | | |
| 16,100 | 16,400 | 25 | 23 | 34 | 33 | 19 | | | |
| | | | | | 44 | | | | |
| 16,400 | 16,700 | 36 | 32 | 45 | | 26 | | | |
| 16,700 | 17,000 | 47 | 41 | 57 | 56 | 31 | | | |
| 17,000 | 17,500 | 62 | 53 | 72 | 70 | 40 | | | |
| 17,500 | 18,000 | 80 | 68 | 91 | 89 | 50 | | | |
| | | | | | | | | | |
| 18,000 | 18,500 | 99 | 82 | 109 | 107 | 61 | | | |
| 18,500 | 19,000 | 117 | 96 | 128 | 125 | 72 | | | |
| 19,000 | 19,500 | 136 | 111 | 147 | 143 | 82 | | | |
| 19,500 | 20,000 | 154 | 126 | 166 | 162 | 93 | | | |
| | | | | | | | | | |
| 20,000 | 20,500 | 173 | 140 | 185 | 181 | 103 | | | |
| 20,500 | 21,000 | 191 | 155 | 204 | 199 | 114 | | | |
| 21,000 | 21,500 | 209 | 169 | 222 | 217 | 123 | | | |
| | | 228 | 183 | 241 | 236 | 134 | | | |
| 21,500 | 22,000 | | | | | | | | |
| 22,000 | 23,000 | 255 | 206 | 269 | 263 | 150 | | | |
| 23,000 | 24,000 | 292 | 235 | 306 | 300 | 171 | | | |
| | | | | | | | | | |
| 24,000 | 25,000 | 329 | 264 | 345 | 337 | 192 | | | |
| 25,000 | 26,000 | 366 | 293 | 381 | 373 | 213 | | | |
| 26,000 | 27,000 | 403 | 322 | 419 | 410 | 234 | | | |
| 27,000 | 28,000 | 439 | 351 | 457 | 447 | 255 | | | |
| 21,000 | 20,000 | 100 | 001 | 107 | | 200 | | | |
| 28,000 | 29,000 | 477 | 380 | 494 | 484 | 276 | | | |
| 29,000 | 30,000 | 513 | 410 | 532 | 520 | 296 | | | |
| 30,000 | 31,000 | 550 | 439 | 570 | 557 | 318 | | | |
| | | | | | | | | | |
| 31,000 | 32,000 | 587 | 468 | 607 | 594 | 338 | | | |
| 32,000 | 33,000 | 624 | 497 | 645 | 631 | 360 | | | |
| 00.000 | 04.000 | 001 | 507 | 699 | 007 | 001 | | | |
| 33,000 | 34,000 | 661 | 527 | 683 | 667 | 381 | | | |
| 34,000 | 35,000 | 697 | 556 | 720 | 705 | 402 | | | |
| 35,000 | 36,000 | 735 | 585 | 757 | 741 | 422 | | | |
| 36,000 | 37,000 | 771 | 614 | 795 | 778 | 443 | | | |
| 37,000 | 38,000 | 808 | 643 | 833 | 815 | 464 | | | |
| 07,000 | 00,000 | | 010 | 000 | 010 | 101 | | | |
| 38,000 | 39,000 | 845 | 672 | 870 | 851 | 485 | | | |
| 39,000 | 40,000 | 882 | 702 | 908 | 888 | 506 | | | |
| 40,000 | 41,000 | 919 | 731 | 946 | 925 | 527 | | | |
| | | 955 | 760 | 983 | 962 | | | | |
| 41,000 | 42,000 | | | | | 549 | | | |
| 42,000 | 43,000 | 992 | 789 | 1,021 | 998 | 570 | | | |
| 43,000 | 44,000 | 1,028 | 819 | 1,058 | 1,036 | 590 | | | |
| | | | | | | | | | |
| 44,000 | 45,000 | 1,066 | 848 | 1,095 | 1,072 | 611 | | | |
| 45,000 | 46,000 | 1,102 | 877 | 1,133 | 1,108 | 632 | | | |
| 46,000 | 47,000 | 1,140 | 906 | 1,171 | 1,145 | 653 | | | |
| 47,000 | 48,000 | 1,176 | 935 | 1,208 | 1,183 | 674 | | | |
| | | | | - | | | | | |
| 48,000 | 49,000 | 1,213 | 964 | 1,246 | 1,219 | 695 | | | |
| 49,000 | 50,000 | 1,250 | 993 | 1,284 | 1,256 | 717 | | | |
| 50,000 | 51,000 | 1,286 | 1,023 | 1,321 | 1,293 | 737 | | | |
| 51,000 | 52,000 | 1,324 | 1,052 | 1,359 | 1,330 | 758 | | | |
| | | | | | | | | | |
| 52,000 | 53,000 | 1,360 | 1,081 | 1,396 | 1,366 | 779 | | | |
| 53,000 | 54,000 | 1,398 | 1,110 | 1,433 | 1,403 | 800 | | | |
| 54,000 | 55,000 | 1,434 | 1,140 | 1,400 | 1,439 | 821 | | | |
| | | | | | | | | | |
| 55,000 | 56,000 | 1,471 | 1,169 | 1,508 | 1,476 | 842 | | | |
| 56,000 | 57,000 | 1,508 | 1,198 | 1,546 | 1,514 | 863 | | | |
| 57,000 | 58,000 | 1,544 | 1,227 | 1,584 | 1,550 | 883 | | | |
| | | | | | | | | | |
| 58,000 | 59,000 | 1,582 | 1,256 | 1,621 | 1,586 | 905 | | | |
| 59,000 | 60,000 | 1,619 | 1,285 | 1,659 | 1,624 | 925 | | | |
| 60,000 | 62,000 | 1,674 | 1,329 | 1,715 | 1,678 | 957 | | | |
| 62,000 | 64,000 | 1,747 | 1,387 | 1,790 | 1,752 | 999 | | | |
| | | | | | | | | | |
| 64,000 | 66,000 | 1,821 | 1,446 | 1,865 | 1,825 | 1,041 | | | |
| 66,000 | 68,000 | 1,894 | 1,504 | 1,941 | 1,900 | 1,083 | | | |
| | | | | | | | | | |
| 68,000 | 70,000 | 1,968 | 1,563 | 2,016 | 1,972 | 1,125 | | | |
| | 70.000 | 2,042 | 1,621 | 2,092 | 2,047 | 1,166 | | | |
| 70,000 | 72,000 | | 1,021 | 2,002 | | | | | |
| 70,000 72,000 | 72,000 74,000 | 2,042 | 1,679 | 2,166 | 2,120 | 1,208 | | | |

¹ For the last tax year of the lease, use the dollar amount for the preceding year.
 ² If the fair market value of the car is more than \$76,000 or less than \$15,501, see the document listed for the first year of the lease. For 1998, Revenue Procedure 98-30 (1998-1 CB 930)
 For 1999, Revenue Procedure 90-14 (1999-5 IBB 56)
 For 2000, Revenue Procedure 2000-18 (2000-9 IRB 274)
 For 2001, Revenue Procedure 2001-19 (2001-9 IRB 732)
 For 2002, Revenue Procedure 2002-14 (2002-5 IRB 450)
 If you leased an electric car, use Appendix B.

| | Fair Market Value | | | Tax Year of Leas | Tax Year of Lease ¹ | | |
|--------|----------------------|-------|-------|------------------|--------------------------------|---------------|--|
| Over | Not Over | 1st | 2nd | 3rd | 4th | 5th and Later | |
| 18,000 | \$ 18,500 | \$ 10 | \$ 22 | \$ 33 | \$ 40 | \$ 45 | |
| 18,500 | 19,000 | 12 | 26 | 39 | 46 | 53 | |
| 19,000 | 19,500 | 14 | 30 | 44 | 53 | 61 | |
| 19,500 | | 15 | 34 | 50 | 59 | 69 | |
| 20,000 | | 17 | 37 | 56 | 66 | 77 | |
| | | | | | | | |
| 20,500 | | 19 | 41 | 61 | 73 | 85 | |
| 21,000 | | 21 | 45 | 66 | 80 | 92 | |
| 21,500 | | 22 | 49 | 72 | 87 | 100 | |
| 22,000 | | 25 | 54 | 81 | 97 | 111 | |
| 23,000 | 24,000 | 28 | 62 | 92 | 110 | 127 | |
| 24,000 | 25,000 | 32 | 70 | 103 | 123 | 143 | |
| 25,000 | | 35 | 77 | 115 | 137 | 158 | |
| 26,000 | | 39 | 85 | 125 | 151 | 174 | |
| 20,000 | | 42 | 92 | 137 | 165 | 189 | |
| | | | | | | | |
| 28,000 | 29,000 | 46 | 100 | 148 | 178 | 204 | |
| 29,000 | 30,000 | 49 | 108 | 159 | 191 | 221 | |
| 30,000 | 31,000 | 52 | 115 | 171 | 205 | 236 | |
| 31,000 | | 56 | 123 | 182 | 218 | 251 | |
| 32,000 | | 59 | 130 | 194 | 231 | 267 | |
| 33,000 | | 63 | 138 | 204 | 245 | 283 | |
| | | | | | | | |
| 34,000 | | 66 | 146 | 215 | 259 | 298 | |
| 35,000 | 36,000 | 70 | 153 | 227 | 272 | 314 | |
| 36,000 | 37,000 | 73 | 161 | 238 | 285 | 330 | |
| 37,000 | 38,000 | 77 | 168 | 249 | 299 | 346 | |
| 38,000 | 39,000 | 80 | 176 | 260 | 313 | 361 | |
| 20.000 | 40.000 | 00 | 104 | 272 | 2006 | 076 | |
| 39,000 | | 83 | 184 | | 326 | 376 | |
| 40,000 | | 87 | 191 | 283 | 340 | 391 | |
| 41,000 | | 90 | 199 | 294 | 353 | 407 | |
| 42,000 | | 94 | 206 | 306 | 366 | 423 | |
| 43,000 | 44,000 | 97 | 214 | 317 | 380 | 438 | |
| 44,000 | 45,000 | 101 | 221 | 328 | 394 | 454 | |
| 45,000 | | 104 | 229 | 339 | 407 | 470 | |
| 46,000 | | 108 | 236 | 351 | 420 | 486 | |
| 47,000 | | 111 | 244 | 362 | 434 | 501 | |
| 48,000 | | 115 | 251 | 374 | 447 | 516 | |
| | | | | | | | |
| 49,000 | | 118 | 259 | 385 | 460 | 532 | |
| 50,000 | 51,000 | 121 | 267 | 396 | 474 | 548 | |
| 51,000 | 52,000 | 125 | 274 | 407 | 488 | 563 | |
| 52,000 | | 128 | 282 | 418 | 502 | 578 | |
| 53,000 | | 132 | 289 | 430 | 515 | 594 | |
| | | | | | | | |
| 54,000 | | 135 | 297 | 441 | 528 | 610 | |
| 55,000 | | 139 | 304 | 452 | 542 | 626 | |
| 56,000 | | 142 | 312 | 463 | 556 | 641 | |
| 57,000 | | 146 | 320 | 474 | 569 | 656 | |
| 58,000 | 59,000 | 149 | 327 | 486 | 582 | 672 | |
| 59,000 | 60,000 | 152 | 335 | 497 | 596 | 688 | |
| 60,000 | | 158 | 346 | 514 | 616 | 711 | |
| 62,000 | | 165 | 361 | 537 | 642 | 743 | |
| | | | | | | | |
| 64,000 | | 171 | 377 | 559 | 670 | 773 | |
| 66,000 | | 178 | 392 | 581 | 697 | 805 | |
| 68,000 | | 185 | 407 | 604 | 724 | 835 | |
| 70,000 | | 192 | 422 | 626 | 751 | 867 | |
| 72,000 | | 199 | 437 | 649 | 778 | 898 | |
| 74,000 | | 206 | 452 | 672 | 804 | 930 | |
| 76,000 | | 213 | 467 | 694 | 832 | 960 | |
| | | | | | | | |
| 78,000 | | 220 | 483 | 716 | 859 | 991 | |
| 80,000 | | 232 | 509 | 756 | 906 | 1,046 | |
| 85,000 | 90,000 | 249 | 547 | 812 | 973 | 1,124 | |
| 90,000 | | 266 | 585 | 868 | 1,041 | 1,202 | |
| , - | 100,000 ² | 284 | 623 | 924 | 1,108 | 1,280 | |

Appendix A-2. Inclusion Amounts for Cars (Other Than Trucks, Vans, or Electric Cars) First Leased in 2003

¹ For the tax year of the lease, use the dollar amount for the preceding year. ² If the fair market value of the lease is more than \$100,000, see Revenue Procedure 2003-75 (2003-45 IRB 1018).

| | Fair Market Value | | | Tax Year of Lease | | |
|--------|-------------------|-------|-------|-------------------|-------|---------------|
| Over | Not Over | 1st | 2nd | 3rd | 4th | 5th and Later |
| 17,500 | \$ 18,000 | \$ 11 | \$ 23 | \$ 33 | \$ 42 | \$ 48 |
| 18,000 | 18,500 | 13 | 26 | 40 | 49 | 56 |
| 18,500 | 19,000 | 14 | 31 | 46 | 55 | 65 |
| 19,000 | | 16 | 35 | 51 | 63 | 73 |
| 19,500 | | 18 | 39 | 57 | 70 | 81 |
| | | | | | | |
| 20,000 | 20,500 | 20 | 43 | 63 | 77 | 89 |
| 20,500 | 21,000 | 22 | 47 | 69 | 84 | 97 |
| 21,000 | 21,500 | 23 | 51 | 75 | 91 | 106 |
| 21,500 | | 25 | 55 | 81 | 98 | 114 |
| | | | | 01 | | |
| 22,000 | 23,000 | 28 | 61 | 90 | 109 | 126 |
| 23,000 | 24,000 | 32 | 69 | 102 | 123 | 142 |
| 24,000 | 25,000 | 35 | 77 | 114 | 137 | 159 |
| 25,000 | | 39 | 85 | 126 | 151 | 176 |
| | | | | | | |
| 26,000 | | 43 | 93 | 137 | 166 | 192 |
| 27,000 | 28,000 | 46 | 101 | 149 | 180 | 209 |
| 28,000 | 29,000 | 50 | 109 | 161 | 194 | 225 |
| 29,000 | 30,000 | 54 | 116 | 174 | 208 | 242 |
| | | 57 | | | | |
| 30,000 | | | 125 | 185 | 223 | 257 |
| 31,000 | | 61 | 133 | 197 | 237 | 274 |
| 32,000 | 33,000 | 64 | 141 | 209 | 251 | 291 |
| 33,000 | 34,000 | 68 | 149 | 221 | 265 | 307 |
| | | | | | | |
| 34,000 | 35,000 | 72 | 157 | 232 | 280 | 323 |
| 35,000 | 36,000 | 75 | 165 | 244 | 294 | 340 |
| 36,000 | 37,000 | 79 | 173 | 256 | 308 | 357 |
| 37,000 | | 83 | 181 | 268 | 322 | 373 |
| 00.000 | 00.000 | 00 | 100 | 000 | 007 | 000 |
| 38,000 | | 86 | 189 | 280 | 337 | 389 |
| 39,000 | 40,000 | 90 | 197 | 292 | 351 | 405 |
| 40,000 | 41,000 | 94 | 204 | 304 | 365 | 423 |
| 41,000 | 42,000 | 97 | 213 | 316 | 379 | 438 |
| 42,000 | | 101 | 221 | 327 | 394 | 455 |
| | | | | | | |
| 43,000 | | 105 | 228 | 340 | 408 | 471 |
| 44,000 | 45,000 | 108 | 237 | 351 | 422 | 488 |
| 45,000 | 46,000 | 112 | 245 | 363 | 436 | 504 |
| 46,000 | | 115 | 253 | 375 | 451 | 520 |
| 47,000 | | 119 | 261 | 387 | 464 | 538 |
| | | | | | | |
| 48,000 | | 123 | 269 | 398 | 479 | 554 |
| 49,000 | 50,000 | 126 | 277 | 411 | 493 | 570 |
| 50,000 | 51,000 | 130 | 285 | 422 | 508 | 586 |
| 51,000 | | 134 | 292 | 435 | 522 | 603 |
| 52,000 | | 134 | 301 | 435 | 536 | 619 |
| | | | | | | |
| 53,000 | 54,000 | 141 | 309 | 458 | 550 | 636 |
| 54,000 | 55,000 | 145 | 316 | 471 | 564 | 652 |
| 55,000 | 56,000 | 148 | 325 | 482 | 578 | 669 |
| 56,000 | 57,000 | 152 | 333 | 493 | 593 | 685 |
| 56,000 | | 152 | 333 | 506 | 607 | 701 |
| | | | | | | |
| 58,000 | 59,000 | 159 | 349 | 517 | 622 | 718 |
| 59,000 | 60,000 | 163 | 357 | 529 | 636 | 734 |
| 60,000 | | 168 | 369 | 547 | 657 | 759 |
| | | | | | | |
| 62,000 | 64,000 | 176 | 384 | 571 | 686 | 792 |
| 64,000 | 66,000 | 183 | 401 | 594 | 714 | 825 |
| 66,000 | 68,000 | 190 | 417 | 618 | 743 | 857 |
| 68,000 | | 197 | 433 | 642 | 771 | 890 |
| 70,000 | 72,000 | 205 | 448 | 666 | 800 | 923 |
| | | | | | | |
| 72,000 | 74,000 | 212 | 465 | 689 | 828 | 956 |
| 74,000 | 76,000 | 219 | 481 | 713 | 856 | 990 |
| 76,000 | 78,000 | 227 | 496 | 738 | 884 | 1,022 |
| 78,000 | | 234 | 513 | 760 | 914 | 1,055 |
| 80,000 | | 247 | 540 | 803 | 963 | 1,112 |
| | | | | | | |
| 85,000 | 90,000 | 265 | 580 | 862 | 1,035 | 1,194 |
| 90,000 | 95,000 | 283 | 621 | 921 | 1,105 | 1,277 |
| | | | | | | |

Appendix A-3. Inclusion Amounts for Cars (Other Than Trucks, Vans, or Electric Cars) First Leased in 2004

¹ For the tax year of the lease, use the dollar amount for the preceding year. ² If the fair market value of the lease is more than \$100,000, see Revenue Procedure 2004-20 (2004-13 IRB 642).

| | Fair Market Value | | | Tax Year of Lease ¹ | | | | |
|------------------|--------------------------------|------------|------------|--------------------------------|----------------|----------------|--|--|
| Over | Not Over | 1st | 2nd | 3rd | 4th | 5th and Later | | |
| \$ 15,200 | \$ 15,500 | \$ 3 | \$ 6 | \$ 9 | \$ 11 | \$ 13 | | |
| 15,500 | 15,800 | 4 | 9 | 13 | 17 | 19 | | |
| 15,800 | 16,100 | 5 | 12 | 18 | 22 | 26 | | |
| 16,100 | 16,400 | 7 | 15 | 22 | 27 | 32 | | |
| 16,400 | 16,700 | 8 | 18 | 27 | 32 | 39 | | |
| 16,700 | 17,000 | 9 | 21 | 32 | 38 | 44 | | |
| 17,000 | 17,500 | 11 | 25 | 38 | 45 | 52 | | |
| 17,500 | 18,000 | 14 | 30 | 45 | 54 | 63 | | |
| 18,000 | 18,500 | 16 | 35 | 52 | 63 | 73 | | |
| 18,500 | 19,000 | 18 | 40 | 60 | 72 | 83 | | |
| 19,000 | 19,500 | 20 | 46 | 67 | 80 | 94 | | |
| 19,500 | 20,000 | 23 | 50 | 75 | 90 | 104 | | |
| 20,000 | 20,500 | 25 | 55 | 82 | 99 | 115 | | |
| 20,500 | 21,000 | 27 | 61 | 89 | 108 | 125 | | |
| 21,000 | 21,500 | 30 | 65 | 97 | 117 | 135 | | |
| 21,500 | 22,000 | 32 | 70 | 105 | 125 | 146 | | |
| 22,000 | 23,000 | 35 | 78 | 116 | 139 | 161 | | |
| 23,000 | 24,000 | 40 | 88 | 131 | 156 | 182 | | |
| 24,000 | 25,000 | 44 | 98 | 146 | 175 | 202 | | |
| 25,000 | 26,000 | 49 | 108 | 161 | 192 | 223 | | |
| 26,000 | 27,000 | 54 | 118 | 175 | 211 | 244 | | |
| 20,000 | 28,000 | 58 | 128 | 191 | 228 | 265 | | |
| 27,000 | 29,000 | 63 | 138 | 205 | 220 | 285 | | |
| 28,000 | 30,000 | 67 | 149 | 205 | 264 | 306 | | |
| 30,000 | 31,000 | 72 | 149 | 234 | 283 | 326 | | |
| 31,000 | 32,000 | 77 | 168 | 250 | 300 | 348 | | |
| 32,000 | 33,000 | 81 | 179 | 265 | 318 | 367 | | |
| 33,000 | 34,000 | 86 | 189 | 205 | 336 | 389 | | |
| 34,000 | 35,000 | 90 | 199 | 295 | 354 | 409 | | |
| 35,000 | 36,000 | 95 | 209 | 309 | 372 | 430 | | |
| | | | | | | | | |
| 36,000 | 37,000 | 99 | 219 | 325 | 389 | 451 | | |
| 37,000 | 38,000 | 104 | 229 | 339 | 408 | 471 | | |
| 38,000 | 39,000 | 109 | 239 | 354 | 426 | 491 | | |
| 39,000 | 40,000 | 113 | 249 | 370 | 443 | 512 | | |
| 40,000 | 41,000 | 118 | 259 | 384 | 462 | 533 | | |
| 41,000 | 42,000 | 122 | 269 | 400 | 479 | 554 | | |
| 42,000 | 43,000 | 127 | 279 | 414 | 497 | 575 | | |
| 43,000 | 44,000 | 132 | 289 | 429 | 515 | 595 | | |
| 44,000 | 45,000 | 136 | 299 | 444 | 533 | 616 | | |
| 45,000 | 46,000 | 141 | 309 | 459 | 551 | 636 | | |
| 46,000 | 47,000 | 145 | 320 | 473 | 569 | 657 | | |
| 47,000 | 48,000 | 150 | 329 | 489 | 587 | 678 | | |
| 48,000 | 49,000 | 154 | 340 | 504 | 604 | 699 | | |
| 49,000 | 50,000 | 159 | 350 | 518 | 623 | 719 | | |
| 50,000 | 51,000 | 164 | 360 | 533 | 640 | 740 | | |
| 51,000 | 52,000 | 168 | 370 | 548 | 659 | 760 | | |
| 52,000 | 53,000 | 173 | 380 | 563 | 676 | 781 | | |
| 53,000 | 54,000 | 177 | 390 | 578 | 694 | 802 | | |
| 54,000 | 55,000 | 182 | 400 | 593 | 712 | 823 | | |
| 55,000 | 56,000 | 186 | 410 | 609 | 729 | 844 | | |
| 56,000 | 57,000 | 191 | 420 | 623 | 748 | 864 | | |
| 57,000 | 58,000 | 196 | 430 | 638 | 766 | 884 | | |
| 58,000 | 59,000 | 200 | 440 | 653 | 784 | 905 | | |
| 59,000 | 60,000 | 205 | 450 | 668 | 802 | 925 | | |
| 60,000 | 62,000 | 212 | 465 | 691 | 828 | 957 | | |
| 62,000 | 64,000 | 221 | 485 | 721 | 864 | 998 | | |
| 64,000 | 66,000 | 230 | 506 | 750 | 900 | 1,039 | | |
| 66,000 | 68,000 | 239 | 526 | 780 | 935 | 1,081 | | |
| 68,000 | 70,000 | 248 | 546 | 810 | 971 | 1,123 | | |
| 70,000 | 72,000 | 258 | 566 | 839 | 1,008 | 1,163 | | |
| | | 267 | | | 1,044 | | | |
| 72,000 74,000 | 74,000 76,000 | 267 | 586 606 | 869 899 | 1,044 | 1,204 1,247 | | |
| 74,000 76,000 | 78,000 78,000 | 276 | 626 | 930 | 1,114 | 1,247 | | |
| 78,000 | 80,000 | 285 | 646 | 960 | 1,114 | 1,329 | | |
| 78,000 80,000 | 80,000 85,000 | 310 | 682 | 1,011 | 1,213 | 1,329 | | |
| | | | | | | | | |
| 85,000 | 90,000 | 333 | 732 | 1,086 | 1,303 | 1,504 | | |
| | | | | | | | | |
| 90,000 95,000 | 95,000 100,000 ² | 356 379 | 782 832 | 1,161 1,236 | 1,392 1,481 | 1,608 1,712 | | |

Appendix A-4. Inclusion Amounts for Cars (Other Than Trucks, Vans, or Electric Cars) First Leased in 2005

¹ For the last tax year of the lease, use the dollar amount for the preceding year. ² If the fair market value of the car is more than \$100,000, see Revenue Procedure 2005-13 (2005-12 IRB 759).

| | Fair Market Value | Tax Year of Lease ¹ | | | | | | |
|--------|--------------------------------|--------------------------------|-------|-------|-------|---------------|--|--|
| Over | Not Over | 1st | 2nd | 3rd | 4th | 5th and Later | | |
| 15,200 | \$ 15,500 | \$ 4 | \$ 6 | \$ 10 | \$ 10 | \$ 10 | | |
| 15,500 | 15,800 | 6 | 10 | 16 | 18 | 18 | | |
| 15,800 | 16,100 | 8 | 15 | 22 | 25 | 28 | | |
| 16,100 | 16,400 | 9 | 19 | 29 | 33 | 36 | | |
| 16,400 | 16,700 | 11 | 24 | 35 | 40 | 45 | | |
| 10,400 | 10,700 | | 24 | | 40 | +5 | | |
| 16,700 | 17,000 | 13 | 28 | 42 | 48 | 53 | | |
| 17,000 | 17,500 | 16 | 34 | 50 | 58 | 66 | | |
| 17,500 | 18,000 | 19 | 41 | 61 | 71 | 80 | | |
| 18,000 | 18,500 | 23 | 48 | 71 | 84 | 95 | | |
| 18,500 | 19,000 | 26 | 55 | 82 | 96 | 110 | | |
| | | | | | | | | |
| 19,000 | 19,500 | 29 | 62 | 93 | 109 | 125 | | |
| 19,500 | 20,000 | 32 | 70 | 103 | 122 | 139 | | |
| 20,000 | 20,500 | 36 | 76 | 114 | 135 | 154 | | |
| 20,500 | 21,000 | 39 | 84 | 124 | 148 | 168 | | |
| 21,000 | 21,500 | 42 | 91 | 135 | 160 | 184 | | |
| | | | | | | | | |
| 21,500 | 22,000 | 45 | 98 | 146 | 173 | 198 | | |
| 22,000 | 23,000 | 50 | 109 | 162 | 192 | 220 | | |
| 23,000 | 24,000 | 57 | 123 | 183 | 218 | 250 | | |
| 24,000 | 25,000 | 63 | 138 | 204 | 243 | 279 | | |
| 25,000 | 26,000 | 70 | 152 | 225 | 269 | 309 | | |
| | | | | | | | | |
| 26,000 | 27,000 | 76 | 166 | 247 | 294 | 339 | | |
| 27,000 | 28,000 | 83 | 181 | 268 | 319 | 368 | | |
| 28,000 | 29,000 | 90 | 195 | 289 | 345 | 397 | | |
| 29,000 | 30,000 | 96 | 209 | 311 | 371 | 426 | | |
| 30,000 | 31,000 | 103 | 223 | 332 | 397 | 455 | | |
| | | | | | | | | |
| 31,000 | 32,000 | 109 | 238 | 353 | 422 | 485 | | |
| 32,000 | 33,000 | 116 | 252 | 374 | 448 | 515 | | |
| 33,000 | 34,000 | 122 | 267 | 395 | 473 | 545 | | |
| 34,000 | 35,000 | 129 | 281 | 417 | 498 | 574 | | |
| 35,000 | 36,000 | 135 | 295 | 439 | 523 | 604 | | |
| | | | | | | | | |
| 36,000 | 37,000 | 142 | 309 | 460 | 549 | 633 | | |
| 37,000 | 38,000 | 148 | 324 | 481 | 575 | 662 | | |
| 38,000 | 39,000 | 155 | 338 | 502 | 601 | 691 | | |
| 39,000 | 40,000 | 161 | 353 | 523 | 626 | 721 | | |
| 40,000 | 41,000 | 168 | 367 | 545 | 651 | 750 | | |
| 40,000 | 41,000 | 100 | 307 | 545 | 001 | 750 | | |
| 41,000 | 42,000 | 175 | 381 | 566 | 677 | 780 | | |
| 42,000 | 43,000 | 181 | 396 | 587 | 702 | 810 | | |
| 43,000 | 44,000 | 188 | 410 | 608 | 728 | 839 | | |
| 44,000 | 45,000 | 194 | 424 | 630 | 753 | 869 | | |
| 45,000 | 46,000 | 201 | 438 | 651 | 779 | 898 | | |
| | | | | | | | | |
| 46,000 | 47,000 | 207 | 453 | 672 | 805 | 927 | | |
| 47,000 | 48,000 | 214 | 467 | 694 | 830 | 956 | | |
| 48,000 | 49,000 | 220 | 482 | 715 | 855 | 986 | | |
| 49,000 | 50,000 | 227 | 496 | 736 | 881 | 1,016 | | |
| 50,000 | 51,000 | 233 | 510 | 758 | 906 | 1,045 | | |
| | | | | | | | | |
| 51,000 | 52,000 | 240 | 525 | 778 | 932 | 1,075 | | |
| 52,000 | 53,000 | 246 | 539 | 800 | 958 | 1,104 | | |
| 53,000 | 54,000 | 253 | 553 | 821 | 984 | 1,133 | | |
| 54,000 | 55,000 | 259 | 568 | 842 | 1,009 | 1,163 | | |
| 55,000 | 56,000 | 266 | 582 | 864 | 1,034 | 1,192 | | |
| | | | | | | | | |
| 56,000 | 57,000 | 273 | 596 | 885 | 1,060 | 1,221 | | |
| 57,000 | 58,000 | 279 | 611 | 906 | 1,085 | 1,251 | | |
| 58,000 | 59,000 | 286 | 625 | 927 | 1,111 | 1,281 | | |
| 59,000 | 60,000 | 292 | 639 | 949 | 1,136 | 1,311 | | |
| 60,000 | 62,000 | 302 | 661 | 981 | 1,174 | 1,354 | | |
| | | | | | | | | |
| 62,000 | 64,000 | 315 | 690 | 1,023 | 1,225 | 1,413 | | |
| 64,000 | 66,000 | 328 | 718 | 1,066 | 1,276 | 1,473 | | |
| 66,000 | 68,000 | 341 | 747 | 1,108 | 1,328 | 1,531 | | |
| 68,000 | 70,000 | 354 | 776 | 1,151 | 1,378 | 1,590 | | |
| 70,000 | 72,000 | 367 | 804 | 1,194 | 1,429 | 1,649 | | |
| 10,000 | 12,000 | 507 | 004 | 1,134 | 1,423 | 1,049 | | |
| 72,000 | 74,000 | 380 | 833 | 1,236 | 1,481 | 1,707 | | |
| 74,000 | 76,000 | 393 | 862 | 1,278 | 1,532 | 1,767 | | |
| 74,000 | 78,000 | 407 | 890 | 1,321 | 1,583 | 1,825 | | |
| | | | | | | | | |
| 78,000 | 80,000 | 420 | 919 | 1,363 | 1,634 | 1,884 | | |
| 80,000 | 85,000 | 443 | 969 | 1,438 | 1,723 | 1,987 | | |
| 85,000 | 90,000 | 475 | 1,041 | 1,544 | 1,851 | 2,135 | | |
| | | | | | | | | |
| 90,000 | 95,000 100,000 ² | 508 | 1,112 | 1,651 | 1,978 | 2,282 | | |
| 95,000 | | 541 | 1,184 | 1,757 | 2,106 | 2,429 | | |

Appendix A-5. Inclusion Amounts for Cars (Other Than Trucks, Vans, or Electric Cars) First Leased in 2006

¹ For the last tax year of the lease, use the dollar amount for the preceding year. ² If the fair market value of the car is more than \$100,000, see Revenue Procedure 2006-18 (2006-12 IRB 645).

| Fai | r Market Value | Tax Year of Lease ¹ | | | | |
|-----------|--------------------------------|--------------------------------|----------------|-------|-------|---------------|
| Over | Not Over | 1st | 2nd | 3rd | 4th | 5th and Later |
| \$ 15,000 | \$ 15,800 | \$ 2 | \$ 5 | \$ 11 | \$ 11 | \$ 13 |
| 15,800 | 16,100 | 4 | 10 | 17 | 19 | 22 |
| 16,100 | 16,400 | 6 | 14 | 24 | 28 | 31 |
| 16,400 | 16,700 | 9 | 18 | 31 | 35 | 41 |
| 16,700 | 17,000 | 11 | 23 | 37 | 43 | 50 |
| | | 10 | | | | |
| 17,000 | 17,500 | 13 | 29 | 46 | 54 | 62 |
| 17,500 | 18,000 | 17 | 37 | 56 | 68 | 77 |
| 18,000 | 18,500 | 20 | 44 | 68 | 81 | 93 |
| 18,500 | 19,000 | 24 | 51 | 80 | 94 | 108 |
| 19,000 | 19,500 | 27 | 59 | 90 | 108 | 124 |
| 19,500 | 20,000 | 30 | 67 | 101 | 121 | 139 |
| 20,000 | 20,500 | 34 | 74 | 113 | 134 | 154 |
| 20,500 | 21,000 | 37 | 82 | 123 | 148 | 170 |
| 21,000 | 21,500 | 41 | 89 | 135 | 161 | 185 |
| 21,500 | 22,000 | 44 | 97 | 146 | 174 | 201 |
| | | | | | | |
| 22,000 | 23,000 | 49 | 108 | 163 | 194 | 224 |
| 23,000 | 24,000 | 56 | 123 | 185 | 221 | 255 |
| 24,000 | 25,000 | 63 | 138 | 207 | 248 | 285 |
| 25,000 | 26,000 | 70 | 153 | 229 | 275 | 316 |
| 26,000 | 27,000 | 77 | 168 | 251 | 302 | 347 |
| 27,000 | 28,000 | 83 | 183 | 274 | 328 | 378 |
| 28,000 | 29,000 | 90 | 198 | 296 | 355 | 409 |
| 29,000 | 30,000 | 97 | 213 | 318 | 382 | 409 |
| 30,000 | 30,000 | 104 | 213 | 318 | 408 | 439 |
| 30,000 | 32,000 | 104 | 228 | 363 | 408 | 501 |
| 31,000 | 32,000 | | 243 | | 435 | 501 |
| 32,000 | 33,000 | 118 | 258 | 385 | 461 | 532 |
| 33,000 | 34,000 | 125 | 273 | 407 | 488 | 563 |
| 34,000 | 35,000 | 131 | 288 | 430 | 515 | 593 |
| 35,000 | 36,000 | 138 | 303 | 452 | 542 | 624 |
| 36,000 | 37,000 | 145 | 318 | 474 | 568 | 656 |
| | | | | | | |
| 37,000 | 38,000 | 152 | 333 | 496 | 595 | 686 |
| 38,000 | 39,000 | 159 | 348 | 519 | 621 | 717 |
| 39,000 | 40,000 | 166 | 363 | 541 | 648 | 748 |
| 40,000 | 41,000 | 172 | 378 | 564 | 674 | 779 |
| 41,000 | 42,000 | 179 | 393 | 586 | 701 | 810 |
| 42,000 | 43,000 | 186 | 408 | 608 | 728 | 840 |
| 43,000 | 44,000 | 193 | 423 | 630 | 755 | 871 |
| 44,000 | 45,000 | 200 | 438 | 652 | 782 | 902 |
| 45,000 | 46,000 | 207 | 453 | 674 | 809 | 933 |
| 46,000 | 47,000 | 213 | 468 | 697 | 835 | 964 |
| | | | | | | |
| 47,000 | 48,000 | 220 | 483 | 719 | 862 | 995 |
| 48,000 | 49,000 | 227 | 498 | 742 | 888 | 1,025 |
| 49,000 | 50,000 | 234 | 513 | 764 | 915 | 1,056 |
| 50,000 | 51,000 | 241 | 528 | 786 | 942 | 1,087 |
| 51,000 | 52,000 | 278 | 543 | 808 | 969 | 1,117 |
| 52,000 | 53,000 | 254 | 558 | 831 | 995 | 1,148 |
| 53,000 | 54,000 | 261 | 573 | 853 | 1,022 | 1,179 |
| 54,000 | 55,000 | 268 | 588 | 875 | 1,049 | 1,210 |
| 55,000 | 56,000 | 275 | 603 | 897 | 1,076 | 1,241 |
| 56,000 | 57,000 | 282 | 618 | 920 | 1,102 | 1,271 |
| | | | | | | |
| 57,000 | 58,000 | 289 | 633 | 942 | 1,128 | 1,303 |
| 58,000 | 59,000 | 296 | 648 | 964 | 1,155 | 1,334 |
| 59,000 | 60,000 | 302 | 663 | 987 | 1,182 | 1,364 |
| 60,000 | 62,000 | 313 | 685 | 1,020 | 1,222 | 1,411 |
| 62,000 | 64,000 | 326 | 716 | 1,064 | 1,276 | 1,472 |
| 64,000 | 66,000 | 340 | 746 | 1,108 | 1,329 | 1,534 |
| 66,000 | 68,000 | 354 | 740 | 1,154 | 1,382 | 1,595 |
| 68,000 | 70,000 | 354 | 806 | 1,198 | 1,382 | 1,657 |
| 70,000 | 70,000 72,000 | 381 | 836 | 1,242 | 1,435 | 1,719 |
| | | 395 | 836 | 1,242 | 1,543 | 1,780 |
| 72,000 | 74,000 | | | | | 1,700 |
| 74,000 | 76,000 | 408 | 896 | 1,331 | 1,596 | 1,842 |
| 76,000 | 78,000 | 422 | 926 | 1,376 | 1,649 | 1,903 |
| 78,000 | 80,000 | 436 | 955 | 1,421 | 1,703 | 1,965 |
| 80,000 | 85,000 | 460 | 1,008 | 1,498 | 1,796 | 2,074 |
| 85,000 | 90,000 | 494 | 1,083 | 1,610 | 1,929 | 2,228 |
| | | | | | | |
| 90,000 | 95,000 100,000 ² | 528 | 1,158 1,233 | 1,721 | 2,063 | 2,382 |
| 95,000 | 100,000 ² | 562 | 1,233 | 1,833 | 2,196 | 2,536 |

Appendix A-6. Inclusion Amounts for Cars (Other Than Trucks and Vans) First Leased in 2007

¹ For the last tax year of the lease, use the dollar amount for the preceding year. ² If the fair market value of the car is more than \$100,000, see Revenue Procedure 2007-30 (2007-18 IRB 1104).

| Fair Market Value | | Tax Year of Lease ¹ | | | | | |
|-------------------|----------------------|--------------------------------|------------|------------|------------|---------------|--|
| Over | Not Over | 1st | 2nd | 3rd | 4th | 5th and Later | |
| 18,500 | \$ 19,000 | \$ 7 | \$ 14 | \$ 22 | \$ 24 | \$ 29 | |
| 19,000 | 19,500 | 8 | 18 | 27 | 32 | 36 | |
| 19,500 | 20,000 | 10 | 22 | 33 | 38 | 44 | |
| 20,000 | 20,500 | 12 | 26 | 38 | 45 | 52 | |
| 20,500 | 21,000 | 14 | 29 | 44 | 52 | 60 | |
| 21,000 | 21,500 | 15 | 34 | 49 | 59 | 67 | |
| 21,500 | 22,000 | 17 | 37 | 55 | 66 | 75 | |
| 22,000 | | 20 | 43 | 63 | 76 | 86 | |
| , | 23,000 | | | | | | |
| 23,000 | 24,000 | 23 | 51 | 74 | 89 | 102 | |
| 24,000 | 25,000 | 27 | 58 | 86 | 102 | 118 | |
| 25,000 | 26,000 | 30 | 66 | 97 | 116 | 133 | |
| 26,000 | 27,000 | 33 | 73 | 109 | 129 | 149 | |
| 27,000 | 28,000 | 37 | 81 | 119 | 143 | 165 | |
| 28,000 | 29,000 | 40 | 89 | 130 | 157 | 180 | |
| 29,000 | 30,000 | 44 | 96 | 142 | 170 | 196 | |
| 30,000 | 31,000 | 47 | 104 | 153 | 183 | 212 | |
| , | | | | | | | |
| 31,000 | 32,000 | 51 | 111 | 165 | 196 | 227 | |
| 32,000 | 33,000 | 54 | 119 | 176 | 210 | 242 | |
| 33,000 | 34,000 | 58 | 126 | 187 | 224 | 258 | |
| 34,000 | 35,000 | 61 | 134 | 198 | 238 | 273 | |
| 35,000 | 36,000 | 65 | 141 | 210 | 251 | 289 | |
| 36,000 | 37,000 | 68 | 149 | 221 | 264 | 305 | |
| 37,000 | 38,000 | 71 | 157 | 232 | 278 | 320 | |
| 38,000 | 39,000 | 75 | 164 | 243 | 292 | 336 | |
| 39,000 | | 78 | 172 | 243 | 305 | 352 | |
| 39,000 | 40,000 | 70 | 172 | 204 | 305 | 552 | |
| 40,000 | 41,000 | 82 | 179 | 266 | 318 | 367 | |
| 41,000 | 42,000 | 85 | 187 | 277 | 332 | 383 | |
| 42,000 | 43,000 | 89 | 194 | 289 | 345 | 398 | |
| 43,000 | 44,000 | 92 | 202 | 300 | 358 | 414 | |
| 44,000 | 45,000 | 96 | 209 | 311 | 373 | 429 | |
| 45,000 | 46,000 | 99 | 217 | 322 | 386 | 445 | |
| 46,000 | 47,000 | 102 | 225 | 333 | 400 | 460 | |
| 47,000 | 48,000 | 102 | 232 | 345 | 413 | 400 | |
| | | | | | | | |
| 48,000 | 49,000 | 109 | 240 | 356 | 426 | 492 | |
| 49,000 | 50,000 | 113 | 247 | 368 | 439 | 507 | |
| 50,000 | 51,000 | 116 | 255 | 379 | 453 | 523 | |
| 51,000 | 52,000 | 120 | 263 | 389 | 467 | 538 | |
| 52,000 | 53,000 | 123 | 270 | 401 | 480 | 554 | |
| 53,000 | 54,000 | 127 | 278 | 412 | 493 | 570 | |
| 54,000 | 55,000 | 130 | 285 | 424 | 507 | 585 | |
| | | 104 | | 40.4 | 504 | | |
| 55,000 | 56,000 | 134 | 293 | 434 | 521 | 601 | |
| 56,000 | 57,000 | 137 | 301 | 445 | 534 | 617 | |
| 57,000 | 58,000 | 140 | 308 | 457 | 548 | 632 | |
| 58,000 | 59,000 | 144 | 316 | 468 | 561 | 647 | |
| 59,000 | 60,000 | 147 | 323 | 480 | 575 | 663 | |
| 60,000 | 62,000 | 152 | 335 | 496 | 595 | 687 | |
| 62,000 | 64,000 | 159 | 350 | 519 | 622 | 717 | |
| 64,000 | 66,000 | 166 | 365 | 542 | 648 | 749 | |
| | | | | | | | |
| 66,000 68,000 | 68,000 70,000 | 173 180 | 380 395 | 564 587 | 676 702 | 780 811 | |
| | | | | | | | |
| 70,000 | 72,000 | 187 | 410 | 609 | 730 | 842 | |
| 72,000 | 74,000 | 194 | 426 | 631 | 757 | 873 | |
| 74,000 | 76,000 | 201 | 441 | 654 | 783 | 905 | |
| 76,000 | 78,000 | 208 | 456 | 676 | 811 | 935 | |
| 78,000 | 80,000 | 215 | 471 | 699 | 837 | 967 | |
| 80,000 | 85,000 | 227 | 497 | 739 | 885 | 1,021 | |
| | | | | | | | |
| 85,000 | 90,000 | 244 | 535 | 795 | 952 | 1,099 | |
| 90,000 | 95,000 | 261 | 573 | 851 | 1,020 | 1,177 | |
| 95,000 | 100,000 ² | 278 | 611 | 907 | 1,088 | 1,254 | |

Appendix B-1. Inclusion Amounts for Trucks and Vans First Leased in 2003

¹ For the tax year of the lease, use the dollar amount for the preceding year. ² If the fair market value of the lease is more than \$100,000, see Revenue Procedure 2003-75 (2003-45 IRB 1018).

| Fair Market Value Tax Year of Lease ¹ | | | | | | |
|--|----------------------|------|-------|-------|-------|---------------|
| Over | Not Over | 1st | 2nd | 3rd | 4th | 5th and Later |
| \$ 18,000 | \$ 18,500 | \$ 7 | \$ 15 | \$ 21 | \$ 26 | \$ 30 |
| 18,500 | 19,000 | 9 | 18 | 28 | 33 | 38 |
| 19,000 | 19,500 | 11 | 22 | 34 | 40 | 47 |
| 19,500 | 20,000 | 13 | 26 | 39 | 48 | 55 |
| 20,000 | 20,500 | 14 | 31 | 45 | 54 | 63 |
| | | | | | | |
| 20,500 | 21,000 | 16 | 35 | 51 | 61 | 72 |
| 21,000 | 21,500 | 18 | 38 | 58 | 68 | 80 |
| 21,500 | 22,000 | 20 | 42 | 63 | 76 | 88 |
| 22,000 | 23,000 | 23 | 48 | 72 | 87 | 100 |
| 23,000 | 24,000 | 26 | 57 | 83 | 101 | 117 |
| 24,000 | 25,000 | 30 | 64 | 96 | 115 | 133 |
| 25,000 | 26,000 | 34 | 72 | 108 | 129 | 149 |
| 26,000 | 27,000 | 37 | 81 | 119 | 143 | 166 |
| 27,000 | 28,000 | 41 | 88 | 132 | 157 | 183 |
| | | 41 | 97 | 143 | 172 | |
| 28,000 | 29,000 | 44 | 97 | 143 | 172 | 198 |
| 29,000 | 30,000 | 48 | 104 | 155 | 187 | 215 |
| 30,000 | 31,000 | 52 | 112 | 167 | 201 | 231 |
| 31,000 | 32,000 | 55 | 121 | 178 | 215 | 248 |
| 32,000 | 33,000 | 59 | 128 | 191 | 229 | 264 |
| 33,000 | 34,000 | 63 | 136 | 203 | 243 | 281 |
| 34,000 | 35.000 | 66 | 145 | 214 | 257 | 298 |
| 35,000 | 36,000 | 70 | 152 | 227 | 271 | 314 |
| | | | | | | |
| 36,000 | 37,000 | 74 | 160 | 238 | 286 | 330 |
| 37,000 | 38,000 | 77 | 169 | 249 | 301 | 346 |
| 38,000 | 39,000 | 81 | 176 | 262 | 314 | 364 |
| 39,000 | 40,000 | 84 | 185 | 273 | 329 | 379 |
| 40,000 | 41,000 | 88 | 192 | 286 | 343 | 396 |
| 41,000 | 42,000 | 92 | 200 | 298 | 357 | 412 |
| 42,000 | 43,000 | 95 | 209 | 309 | 371 | 429 |
| 43,000 | 44,000 | 99 | 216 | 322 | 385 | 445 |
| 11.000 | 45,000 | 100 | 004 | 333 | 400 | 400 |
| 44,000 | 45,000 | 103 | 224 | | 400 | 462 |
| 45,000 | 46,000 | 106 | 233 | 345 | 413 | 479 |
| 46,000 | 47,000 | 110 | 240 | 357 | 428 | 495 |
| 47,000 | 48,000 | 114 | 248 | 369 | 442 | 511 |
| 48,000 | 49,000 | 117 | 257 | 380 | 457 | 527 |
| 49,000 | 50,000 | 121 | 264 | 393 | 471 | 544 |
| 50,000 | 51,000 | 125 | 272 | 404 | 486 | 560 |
| 51,000 | 52,000 | 128 | 280 | 417 | 499 | 577 |
| 52,000 | 53,000 | 132 | 288 | 428 | 514 | 593 |
| 53,000 | 54,000 | 135 | 297 | 440 | 527 | 610 |
| | | | | | | |
| 54,000 | 55,000 | 139 | 304 | 452 | 542 | 626 |
| 55,000 | 56,000 | 143 | 312 | 464 | 556 | 643 |
| 56,000 | 57,000 | 146 | 321 | 475 | 571 | 659 |
| 57,000 | 58,000 | 150 | 328 | 488 | 585 | 675 |
| 58,000 | 59,000 | 154 | 336 | 499 | 600 | 691 |
| 59,000 | 60,000 | 157 | 345 | 511 | 613 | 708 |
| 60,000 | 62,000 | 163 | 356 | 529 | 635 | 733 |
| 62,000 | 64,000 | 170 | 372 | 553 | 663 | 766 |
| 64,000 | 66,000 | 177 | 389 | 576 | 692 | 798 |
| 66,000 | 68,000 | 185 | 404 | 600 | 720 | 832 |
| | | | | | | |
| 68,000 | 70,000 | 192 | 420 | 624 | 749 | 864 |
| 70,000 | 72,000 | 199 | 436 | 648 | 777 | 897 |
| 72,000 | 74,000 | 206 | 453 | 671 | 805 | 931 |
| 74,000 | 76,000 | 214 | 468 | 695 | 834 | 963 |
| 76,000 | 78,000 | 221 | 484 | 719 | 863 | 996 |
| 78,000 | 80,000 | 228 | 501 | 742 | 891 | 1,029 |
| 80,000 | 85,000 | 241 | 528 | 785 | 940 | 1,087 |
| 85,000 | 90,000 | 259 | 568 | 844 | 1,012 | 1,168 |
| 90,000 | 90,000 95,000 | 259 | 609 | 902 | 1,012 | 1,250 |
| | | | 648 | | | 1,333 |
| 95,000 | 100,000 ² | 296 | 040 | 962 | 1,155 | 1,000 |

Appendix B-2. Inclusion Amounts for Trucks and Vans First Leased in 2004

¹ For the last tax year of the lease, use the dollar amount for the preceding year. ² If the fair market value of the lease is more than \$100,000, see Revenue Procedure 2004-20 (2004-13 IRB 642).

| Fai | ir Market Value | | | Tax Year of Lease ¹ | | | |
|------------------|----------------------|------|------|--------------------------------|-------|---------------|--|
| Over | Not Over | 1st | 2nd | 3rd | 4th | 5th and Later | |
| \$ 16,700 | \$ 17,000 | \$ 3 | \$ 6 | \$ 8 | \$ 10 | \$ 11 | |
| 17,000 | 17,500 | 4 | 10 | 14 | 17 | 20 | |
| 17,500 | 18,000 | 7 | 15 | 21 | 26 | 30 | |
| 18,000 | 18,500 | 9 | 20 | 29 | 35 | 40 | |
| 18,500 | 19,000 | 11 | 25 | 37 | 43 | 51 | |
| | | | | | | | |
| 19,000 | 19,500 | 14 | 30 | 44 | 52 | 61 | |
| 19,500 | 20,000 | 16 | 35 | 51 | 62 | 71 | |
| 20,000 | 20,500 | 18 | 40 | 59 | 71 | 81 | |
| 20,500 | 21,000 | 20 | 45 | 67 | 79 | 92 | |
| 21,000 | 21,500 | 23 | 50 | 74 | 88 | 103 | |
| | | | | | | | |
| 21,500 | 22,000 | 25 | 55 | 81 | 98 | 113 | |
| 22,000 | 23,000 | 28 | 63 | 92 | 111 | 129 | |
| 23,000 | 24,000 | 33 | 73 | 107 | 129 | 149 | |
| 24,000 | 25,000 | 38 | 83 | 122 | 147 | 169 | |
| 25,000 | 26,000 | 42 | 93 | 137 | 165 | 190 | |
| 00.000 | 07 000 | 47 | 100 | 150 | 100 | 010 | |
| 26,000 | 27,000 | 47 | 103 | 152 | 183 | 210 | |
| 27,000 | 28,000 | 51 | 113 | 167 | 201 | 231 | |
| 28,000 | 29,000 | 56 | 123 | 182 | 218 | 253 | |
| 29,000 | 30,000 | 60 | 133 | 197 | 237 | 272 | |
| 30,000 | 31,000 | 65 | 143 | 212 | 254 | 294 | |
| 21.000 | 22,000 | 70 | 150 | 007 | 070 | 014 | |
| 31,000 | 32,000 | 70 | 153 | 227 | 272 | 314 | |
| 32,000 | 33,000 | 74 | 163 | 242 | 290 | 335 | |
| 33,000 | 34,000 | 79 | 173 | 257 | 308 | 355 | |
| 34,000 | 35,000 | 83 | 184 | 271 | 326 | 376 | |
| 35,000 | 36,000 | 88 | 193 | 287 | 344 | 397 | |
| 26.000 | 27 000 | 02 | 202 | 202 | 361 | 418 | |
| 36,000 | 37,000 | 93 | 203 | 302 | | | |
| 37,000 | 38,000 | 97 | 214 | 316 | 380 | 438 | |
| 38,000 | 39,000 | 102 | 223 | 332 | 397 | 459 | |
| 39,000 | 40,000 | 106 | 234 | 346 | 415 | 480 | |
| 40,000 | 41,000 | 111 | 244 | 361 | 433 | 500 | |
| 41,000 | 42,000 | 115 | 254 | 376 | 451 | 521 | |
| | | 115 | | | | | |
| 42,000 | 43,000 | 120 | 264 | 391 | 469 | 542 | |
| 43,000 | 44,000 | 125 | 274 | 406 | 487 | 562 | |
| 44,000 | 45,000 | 129 | 284 | 421 | 505 | 583 | |
| 45,000 | 46,000 | 134 | 294 | 436 | 523 | 603 | |
| 46,000 | 47,000 | 138 | 304 | 451 | 541 | 624 | |
| | | | | | | | |
| 47,000 | 48,000 | 143 | 314 | 466 | 558 | 645 | |
| 48,000 | 49,000 | 148 | 324 | 481 | 576 | 666 | |
| 49,000 | 50,000 | 152 | 334 | 496 | 594 | 687 | |
| 50,000 | 51,000 | 157 | 344 | 511 | 612 | 707 | |
| 51,000 | 52,000 | 161 | 355 | 525 | 630 | 728 | |
| 52,000 | 53,000 | 166 | 364 | 525 | 648 | 728 | |
| | | 170 | 375 | 555 | 666 | 748 | |
| 53,000 | 54,000 | | | | | | |
| 54,000 | 55,000 | 175 | 385 | 570 | 684 | 789 | |
| 55,000 | 56,000 | 180 | 394 | 586 | 701 | 811 | |
| 56,000 | 57,000 | 184 | 405 | 600 | 720 | 830 | |
| 57,000 | 58,000 | 189 | 415 | 615 | 737 | 852 | |
| 58,000 | 59,000 | 193 | 425 | 630 | 755 | 873 | |
| 59,000 | 60,000 | 198 | 435 | 645 | 773 | 893 | |
| 59,000 60,000 | 62,000 | 205 | 435 | 667 | 800 | 924 | |
| 00,000 | 02,000 | 200 | 400 | 007 | 000 | 524 | |
| 62,000 | 64,000 | 214 | 470 | 697 | 836 | 966 | |
| 64,000 | 66,000 | 223 | 490 | 727 | 872 | 1,007 | |
| 66,000 | 68,000 | 232 | 510 | 757 | 908 | 1,048 | |
| 68,000 | 70,000 | 241 | 531 | 786 | 944 | 1,089 | |
| 70,000 | 72,000 | 251 | 550 | 817 | 979 | 1,131 | |
| | | | | | | | |
| 72,000 | 74,000 | 260 | 571 | 846 | 1,015 | 1,172 | |
| 74,000 | 76,000 | 269 | 591 | 876 | 1,051 | 1,213 | |
| 76,000 | 78,000 | 278 | 611 | 906 | 1,087 | 1,254 | |
| 78,000 | 80,000 | 287 | 631 | 936 | 1,123 | 1,296 | |
| 80,000 | 85,000 | 303 | 666 | 989 | 1,185 | 1,368 | |
| 00,000 | 00,000 | | | 000 | | 1,000 | |
| 85,000 | 90,000 | 326 | 717 | 1,063 | 1,274 | 1,472 | |
| 90,000 | 95,000 | 349 | 767 | 1,137 | 1,365 | 1,575 | |
| 95,000 | 100,000 ² | 372 | 817 | 1,212 | 1,454 | 1,678 | |
| , | , | 2.2 | | .,=.= | ., | ., | |

Appendix B-3. Inclusion Amounts for Trucks and Vans First Leased in 2005

¹ For the last year of the lease, use the dollar amount for the preceding year. ² If the fair market value of the car is more than \$100,000, see Revenue Procedure 2005-13 (2005-12 IRB 759).

| 1 | | Fair Market Value | Tax Year of Lease ¹ | | | | |
|------|------------------|----------------------|--------------------------------|-------|-------|---------|---------------|
| | Over | Not Over | 1st | 2nd | 3rd | 4th | 5th and Later |
| \$. | 16,700 | \$ 17,000 | \$ 4 | \$ 8 | \$ 12 | \$ 14 | \$ 16 |
| | 17,000 | 17,500 | 6 | 14 | 20 | 24 | 29 |
| | 17,500 | 18,000 | 9 | 21 | 31 | 37 | 43 |
| | 18,000 | 18,500 | 13 | 28 | 42 | 49 | 58 |
| | 18,500 | 19,000 | 16 | 36 | 52 | 62 | 72 |
| | | | | | | | |
| | 19,000 | 19,500 | 19 | 43 | 63 | 75 | 87 |
| 1 | 19,500 | 20,000 | 23 | 50 | 73 | 88 | 102 |
| | 20,000 | 20,500 | 26 | 57 | 84 | 101 | 116 |
| | 20,500 | 21,000 | 29 | 64 | 95 | 113 | 131 |
| 2 | 21,000 | 21,500 | 32 | 72 | 105 | 126 | 146 |
| | 01 500 | 22,000 | 06 | 78 | 116 | 139 | 161 |
| | 21,500 | 22,000 | 36 | 89 | | | |
| | 22,000 | 23,000 | 41 | | 132 | 158 | 183 |
| | 23,000 | 24,000 | 47 | 104 | 153 | 183 | 213 |
| | 24,000 | 25,000 | 54 | 118 | 174 | 209 | 242 |
| 2 | 25,000 | 26,000 | 60 | 132 | 196 | 235 | 271 |
| | 26,000 | 27,000 | 67 | 146 | 217 | 261 | 300 |
| | 20,000 | 28,000 | 73 | 140 | 238 | 286 | 330 |
| | 28,000 | 29,000 | 80 | 175 | 260 | 311 | 359 |
| | | | | | | 336 | 389 |
| | 29,000 | 30,000 | 86 93 | 190 | 281 | | |
| | 30,000 | 31,000 | 93 | 204 | 302 | 362 | 418 |
| : | 31,000 | 32,000 | 99 | 219 | 323 | 388 | 447 |
| | 32,000 | 33,000 | 106 | 233 | 344 | 413 | 478 |
| | 33,000 | 34,000 | 112 | 247 | 366 | 439 | 506 |
| | 34,000 | 35,000 | 119 | 261 | 387 | 465 | 536 |
| | | 36,000 | 125 | 276 | 408 | 403 | 566 |
| ` | 35,000 | 30,000 | 125 | 270 | 400 | 490 | 000 |
| | 36,000 | 37,000 | 132 | 290 | 430 | 515 | 595 |
| | 37,000 | 38,000 | 139 | 304 | 451 | 541 | 624 |
| | 38,000 | 39,000 | 145 | 319 | 472 | 566 | 654 |
| | 39,000 | 40,000 | 152 | 333 | 493 | 592 | 684 |
| | 40,000 | 41,000 | 158 | 347 | 515 | 618 | 712 |
| | 40,000 | 41,000 | 150 | 547 | 515 | 010 | /12 |
| 4 | 41,000 | 42,000 | 165 | 362 | 536 | 642 | 743 |
| 4 | 42,000 | 43,000 | 171 | 376 | 557 | 669 | 772 |
| | 43,000 | 44,000 | 178 | 390 | 579 | 694 | 801 |
| | 44,000 | 45,000 | 184 | 405 | 600 | 719 | 831 |
| | 45,000 | 46,000 | 191 | 419 | 621 | 745 | 860 |
| - | 43,000 | 40,000 | 191 | 415 | 021 | 145 | 000 |
| 4 | 46,000 | 47,000 | 197 | 434 | 642 | 770 | 890 |
| 4 | 47,000 | 48,000 | 204 | 448 | 663 | 796 | 919 |
| 4 | 48,000 | 49,000 | 210 | 462 | 685 | 822 | 948 |
| | 49,000 | 50,000 | 217 | 476 | 707 | 847 | 977 |
| | 50,000 | 51,000 | 224 | 490 | 728 | 872 | 1,008 |
| | | | | | | | |
| | 51,000 | 52,000 | 230 | 505 | 749 | 898 | 1,037 |
| | 52,000 | 53,000 | 237 | 519 | 770 | 924 | 1,066 |
| 5 | 53,000 | 54,000 | 243 | 534 | 791 | 949 | 1,096 |
| 1 | 54,000 | 55,000 | 250 | 548 | 813 | 974 | 1,125 |
| | 55,000 | 56,000 | 256 | 563 | 833 | 1,000 | 1,155 |
| | | | | | | | |
| | 56,000 | 57,000 | 263 | 577 | 855 | 1,025 | 1,184 |
| | 57,000 | 58,000 | 269 | 591 | 877 | 1,051 | 1,213 |
| | 58,000 | 59,000 | 276 | 605 | 898 | 1,077 | 1,243 |
| 1 | 59,000 | 60,000 | 282 | 620 | 919 | 1,102 | 1,272 |
| 6 | 60,000 | 62,000 | 292 | 641 | 951 | 1,141 | 1,316 |
| . | 0.000 | | 005 | 070 | 004 | | 1.075 |
| | 62,000 | 64,000 | 305 | 670 | 994 | 1,191 | 1,375 |
| | 64,000 | 66,000 | 318 | 699 | 1,036 | 1,242 | 1,435 |
| | 66,000 | 68,000 | 331 | 728 | 1,078 | 1,293 | 1,494 |
| | 68,000 | 70,000 | 344 | 756 | 1,121 | 1,345 | 1,552 |
| | 70,000 | 72,000 | 358 | 784 | 1,164 | 1,395 | 1,612 |
| . | 70.000 | 74.000 | 071 | 010 | 1 000 | 1 4 4 7 | 1.070 |
| | 72,000 | 74,000 | 371 | 813 | 1,206 | 1,447 | 1,670 |
| | 74,000 | 76,000 | 384 | 842 | 1,249 | 1,497 | 1,729 |
| | 76,000 | 78,000 | 397 | 871 | 1,291 | 1,548 | 1,788 |
| | 78,000 | 80,000 | 410 | 899 | 1,334 | 1,600 | 1,846 |
| 8 | 80,000 | 85,000 | 433 | 949 | 1,409 | 1,688 | 1,950 |
| | 05 000 | 00.000 | 405 | 1.001 | 1.515 | 1 010 | 0.000 |
| ı 8 | 85,000 | 90,000 | 465 | 1,021 | 1,515 | 1,816 | 2,098 |
| | | 95,000 | 498 | 1,093 | 1,621 | 1,944 | 2,244 |
| 9 | 90,000 95,000 | 100,000 ² | 531 | 1,164 | 1,728 | 2,071 | 2,392 |

Appendix B-4. Inclusion Amounts for Trucks and Vans First Leased in 2006

¹ For the last year of the lease, use the dollar amount for the preceding year. ² If the fair market value of the car is more than \$100,000, see Revenue Procedure 2006-18 (2006-12 IRB 645).

| I | Fair Market Value | Tax Year of Lease ¹ | | | | |
|------------------|--------------------------------|--------------------------------|----------------|----------------|----------------|----------------|
| Over | Not Over | 1st | 2nd | 3rd | 4th | 5th and Later |
| \$ 16,400 | \$ 16,700 | \$ 2 | \$ 4 | \$ 8 | \$ 10 | \$ 11 |
| 16,700 | 17,000 | 4 | 9 | 15 | 17 | 21 |
| 17,000 | 17,500 | 6 | 15 | 24 | 28 | 33 |
| 17,500 | 18,000 | 10 | 22 | 35 | 42 | 48 |
| 18,000 | 18,500 | 13 | 30 | 46 | 55 | 64 |
| 18,000 | 18,500 | 15 | 30 | 40 | 55 | 04 |
| 18,500 | 19,000 | 17 | 37 | 57 | 69 | 79 |
| 19,000 | 19,500 | 20 | 45 | 68 | 82 | 94 |
| 19,500 | 20,000 | 24 | 52 | 80 | 95 | 109 |
| 20,000 | 20,500 | 27 | 60 | 90 | 109 | 125 |
| 20,500 | 21,000 | 30 | 67 | 102 | 122 | 141 |
| 20,500 | 21,000 | | 67 | 102 | 122 | 141 |
| 21,000 | 21,500 | 34 | 75 | 113 | 135 | 156 |
| 21,500 | 22,000 | 37 | 82 | 124 | 149 | 171 |
| 22,000 | 23,000 | 42 | 94 | 140 | 169 | 194 |
| 23,000 | 24,000 | 49 | 109 | 163 | 195 | 225 |
| 24,000 | 25,000 | 56 | 123 | 186 | 222 | 256 |
| 24,000 | 25,000 | 56 | 123 | 100 | 222 | 230 |
| 25,000 | 26,000 | 63 | 138 | 208 | 249 | 286 |
| 26,000 | 27,000 | 70 | 153 | 230 | 276 | 317 |
| 27,000 | 28,000 | 77 | 168 | 252 | 302 | 349 |
| 28,000 | 29,000 | 83 | 184 | 274 | 329 | 379 |
| | | | | | | |
| 29,000 | 30,000 | 90 | 199 | 296 | 356 | 410 |
| 30,000 | 31,000 | 97 | 214 | 318 | 383 | 440 |
| 31,000 | 32,000 | 104 | 228 | 342 | 408 | 472 |
| 32,000 | 32,000 | 104 | 228 | 364 | 408 | 503 |
| , | | | 1 | | | |
| 33,000 | 34,000 | 118 | 258 | 386 | 462 | 534 |
| 34,000 | 35,000 | 125 | 273 | 408 | 489 | 564 |
| 35,000 | 36,000 | 131 | 289 | 430 | 515 | 595 |
| 36,000 | 37,000 | 138 | 304 | 452 | 542 | 626 |
| | | | | | | |
| 37,000 | 38,000 | 145 | 318 | 475 | 569 | 657 |
| 38,000 | 39,000 | 152 | 333 | 497 | 596 | 688 |
| 39,000 | 40,000 | 159 | 348 | 520 | 622 | 718 |
| 40,000 | 41,000 | 166 | 363 | 542 | 649 | 749 |
| , | | | | 563 | 676 | 749 |
| 41,000 | 42,000 | 172 | 379 | | | |
| 42,000 | 43,000 | 179 | 397 | 586 | 702 | 811 |
| 43,000 | 44,000 | 186 | 409 | 608 | 729 | 842 |
| 44,000 | 45,000 | 193 | 423 | 631 | 756 | 872 |
| 45,000 | 46,000 | 200 | 438 | 653 | 783 | 903 |
| , | | | | | | |
| 46,000 | 47,000 | 207 | 453 | 675 | 810 | 934 |
| 47,000 | 48,000 | 213 | 469 | 697 | 836 | 965 |
| 48,000 | 49,000 | 220 | 484 | 719 | 863 | 996 |
| 49,000 | 50,000 | 227 | 499 | 741 | 890 | 1,026 |
| 50.000 | F1 000 | 024 | E14 | 764 | 016 | 1.057 |
| 50,000 | 51,000 | 234 | 514 | 764 | 916 | 1,057 |
| 51,000 | 52,000 | 241 | 528 | 787 | 943 | 1,088 |
| 52,000 | 53,000 | 248 | 543 | 809 | 969 | 1,119 |
| 53,000 | 54,000 | 254 | 559 | 831 | 996 | 1,150 |
| 54,000 | 55,000 | 261 | 574 | 853 | 1,023 | 1,180 |
| 55,000 | 56,000 | 268 | 589 | 875 | 1,050 | 1,211 |
| 56,000 | | | | | | |
| , | 57,000 | 275 | 604 | 897 | 1,076 | 1,243 |
| 57,000 | 58,000 | 282 | 618 | 920 | 1,103 | 1,273 |
| 58,000 | 59,000 | 289 | 633 | 943 | 1,129 | 1,304 |
| 59,000 | 60,000 | 296 | 648 | 965 | 1,156 | 1,335 |
| 60,000 | 62,000 | 306 | 671 | 998 | 1,196 | 1,381 |
| | | 319 | 701 | | | |
| 62,000 | 64,000 | | | 1,043 | 1,249 | 1,443 |
| 64,000 | 66,000 | 333 | 731 | 1,087 | 1,303 | 1,504 |
| 66,000 | 68,000 | 347 | 761 | 1,131 | 1,357 | 1,566 |
| 68,000 | 70,000 | 361 | 791 | 1,176 | 1,410 | 1,627 |
| 70,000 | 72,000 | 374 | 821 | 1,221 | 1,463 | 1,689 |
| 70,000 | 74,000 | 388 | 851 | 1,265 | 1,517 | 1,751 |
| | 76,000 | 402 | 881 | 1,309 | 1,570 | 1,813 |
| 74,000 | | | | | | |
| 76,000 | 78,000 | 415 | 911 | 1,354 | 1,624 | 1,874 |
| 78,000 | 80,000 | 429 | 941 | 1,399 | 1,676 | 1,936 |
| 80,000 | 85,000 | 453 | 994 | 1,476 | 1,770 | 2,044 |
| | | | | | | |
| 85,000 | 90,000 | 487 | 1,069 | 1,587 | 1,904 | 2,198 |
| 00.000 | | | | | | |
| 90,000 95,000 | 95,000 100,000 ² | 521 555 | 1,144 1,219 | 1,699 1,810 | 2,037 2,171 | 2,352 2,506 |

Appendix B-5. Inclusion Amounts for Trucks and Vans First Leased in 2007

¹ For the last tax year of the lease, use the dollar amount for the preceding year. ² If the fair market value of the car is more than \$100,000, see Revenue Procedure 2007-30 (2007-18 IRB 1104).

| Appendix C-1 | Inclusion Amounts | for Electric Cars First | Leased in 1998 through 2002 |
|--------------|-------------------|-------------------------|-----------------------------|
|--------------|-------------------|-------------------------|-----------------------------|

| | | | Tax Year of Lease ¹ | | | | |
|------|--------|---|--------------------------------|---------------|---------------|-------------------------------------|-------------------------------------|
| | Fai | Market Value For Lease Term Beginning in 1998 | | | | For Lease Term Beginning in 2001 | For Lease Term Beginning in 2002 |
| | Over | Not Over | 5th and Later | 5th and Later | 5th and Later | 5th and Later | 5th and Later |
| \$ 4 | 46,000 | \$ 47,000 | \$ 0 | \$ 0 | \$ 0 | \$ 0 | \$ 12 |
| 4 | 47,000 | 48,000 | 23 | 30 | 36 | 46 | 33 |
| 4 | 48,000 | 49,000 | 60 | 59 | 66 | 83 | 54 |
| 4 | 49,000 | 50,000 | 96 | 88 | 95 | 119 | 74 |
| 5 | 50,000 | 51,000 | 134 | 118 | 124 | 157 | 96 |
| 5 | 51,000 | 52,000 | 171 | 147 | 153 | 193 | 117 |
| 5 | 52,000 | 53,000 | 207 | 177 | 183 | 230 | 138 |
| 5 | 53,000 | 54,000 | 244 | 205 | 211 | 266 | 159 |
| 5 | 54,000 | 55,000 | 281 | 253 | 240 | 304 | 180 |
| 5 | 55,000 | 56,000 | 318 | 264 | 270 | 340 | 201 |
| 5 | 56.000 | 57,000 | 355 | 292 | 299 | 377 | 222 |
| 5 | 57,000 | 58,000 | 391 | 322 | 328 | 414 | 242 |
| 5 | 58,000 | 59,000 | 428 | 351 | 357 | 451 | 264 |
| 5 | 59,000 | 60,000 | 465 | 380 | 387 | 487 | 284 |
| 6 | 60,000 | 62,000 | 520 | 424 | 430 | 543 | 316 |
| 6 | 62,000 | 64,000 | 594 | 483 | 489 | 616 | 358 |
| 6 | 64,000 | 66,000 | 668 | 541 | 547 | 690 | 400 |
| 6 | 6,000 | 68,000 | 741 | 600 | 606 | 763 | 442 |
| 6 | 68,000 | 70,000 | 815 | 658 | 664 | 837 | 484 |
| 7 | 70,000 | 72,000 | 888 | 716 | 723 | 910 | 525 |
| 7 | 72,000 | 74,000 | 962 | 775 | 781 | 984 | 567 |
| 7 | 74,000 | 76,000 | 1,035 | 833 | 838 | 1,057 | 609 |
| 7 | 76,000 | 78,000 | 1,109 | 891 | 897 | 1,131 | 652 |
| 7 | 78,000 | 80,000 | 1,183 | 949 | 955 | 1,204 | 693 |
| 8 | 30,000 | 85,000 | 1,312 | 1,052 | 1,058 | 1,332 | 767 |
| 8 | 35,000 | 90,000 | 1,496 | 1,198 | 1,204 | 1,517 | 871 |
| g | 90,000 | 95,000 | 1,681 | 1,343 | 1,350 | 1,701 | 976 |
| g | 95,000 | 100,000 ² | 1,865 | 1,489 | 1,495 | 1,885 | 1,081 |

¹ For the last tax year of the lease, use the dollar amount for the preceding year.
 ² If the fair market value of the car is more than \$100,000, see the document listed for the first year of the lease. For 1998, Revenue Procedure 98-30 (1998-17 IRB 6)
 For 1999, Revenue Procedure 99-14 (1999-5 IRB 56)
 For 2000, Revenue Procedure 2000-18 (2000-9 IRB 274)
 For 2001, Revenue Procedure 2001-19 (2001-9 IRB 732)
 For 2002, Revenue Procedure 2002-14 (2002-5 IRB 450)

| Appendix C-2. Inclusion A | Amounts for Electric Car | 's First Leased in 2003 |
|---------------------------|--------------------------|-------------------------|
|---------------------------|--------------------------|-------------------------|

| Fair Market Value | | Tax Year of Lease ¹ | | | | |
|-------------------|----------------------|--------------------------------|-------|-------|--------|---------------|
| Over | Not Over | 1st | 2nd | 3rd | 4th | 5th and Later |
| \$ 53,000 | \$ 54,000 | \$ 28 | \$ 60 | \$ 90 | \$ 108 | \$ 124 |
| 54,000 | 55,000 | 31 | 68 | 101 | 121 | 140 |
| 55,000 | 56,000 | 35 | 76 | 112 | 134 | 156 |
| 56,000 | 57,000 | 38 | 83 | 124 | 148 | 171 |
| 57,000 | 58,000 | 42 | 91 | 134 | 162 | 187 |
| 58,000 | 59,000 | 45 | 98 | 146 | 175 | 203 |
| 59,000 | 60,000 | 49 | 106 | 157 | 188 | 218 |
| 60,000 | 62,000 | 54 | 117 | 174 | 209 | 241 |
| 62,000 | 64,000 | 61 | 132 | 197 | 235 | 273 |
| 64,000 | 66,000 | 68 | 147 | 219 | 263 | 304 |
| 66,000 | 68,000 | 75 | 163 | 241 | 290 | 334 |
| 68,000 | 70,000 | 81 | 178 | 264 | 317 | 366 |
| 70,000 | 72,000 | 88 | 193 | 287 | 343 | 397 |
| 72,000 | 74,000 | 95 | 208 | 309 | 371 | 428 |
| 74,000 | 76,000 | 102 | 223 | 332 | 397 | 460 |
| 76,000 | 78,000 | 109 | 239 | 353 | 425 | 491 |
| 78,000 | 80,000 | 116 | 254 | 376 | 452 | 521 |
| 80,000 | 85,000 | 128 | 280 | 416 | 499 | 576 |
| 85,000 | 90,000 | 145 | 318 | 472 | 566 | 655 |
| 90,000 | 95,000 | 162 | 356 | 528 | 634 | 732 |
| 95,000 | 100,000 ² | 180 | 394 | 584 | 701 | 810 |

Appendix C-3. Inclusion Amounts for Electric Cars First Leased in 2004

| Fai | ir Market Value | arket Value | | | Tax Year of Lease ¹ | | |
|-----------|----------------------|-------------|-------|--------|--------------------------------|---------------|--|
| Over | Not Over | 1st | 2nd | 3rd | 4th | 5th and Later | |
| \$ 53,000 | \$ 54,000 | \$ 33 | \$ 72 | \$ 106 | \$ 127 | \$ 147 | |
| 54,000 | 55,000 | 37 | 79 | 118 | 142 | 164 | |
| 55,000 | 56,000 | 40 | 88 | 130 | 155 | 180 | |
| 56,000 | 57,000 | 44 | 96 | 141 | 170 | 197 | |
| 57,000 | 58,000 | 48 | 103 | 154 | 184 | 213 | |
| 58,000 | 59,000 | 51 | 112 | 165 | 199 | 229 | |
| 59,000 | 60,000 | 55 | 120 | 177 | 213 | 245 | |
| 60,000 | 62,000 | 60 | 132 | 195 | 234 | 270 | |
| 62,000 | 64,000 | 68 | 147 | 219 | 263 | 303 | |
| 64,000 | 66,000 | 75 | 164 | 242 | 291 | 336 | |
| 66,000 | 68,000 | 82 | 180 | 266 | 320 | 369 | |
| 68,000 | 70,000 | 90 | 195 | 290 | 348 | 402 | |
| 70,000 | 72,000 | 97 | 211 | 314 | 377 | 435 | |
| 72,000 | 74,000 | 104 | 228 | 337 | 405 | 468 | |
| 74,000 | 76,000 | 111 | 244 | 361 | 434 | 500 | |
| 76,000 | 78,000 | 119 | 259 | 385 | 462 | 534 | |
| 78,000 | 80,000 | 126 | 275 | 409 | 491 | 566 | |
| 80,000 | 85,000 | 139 | 303 | 451 | 540 | 624 | |
| 85,000 | 90,000 | 157 | 343 | 510 | 612 | 706 | |
| 90,000 | 95,000 | 175 | 384 | 569 | 682 | 788 | |
| 95,000 | 100,000 ³ | 193 | 424 | 628 | 754 | 870 | |

¹ For the last tax year of the lease, use the dollar amount for the preceding year.
 ² If the fair market value of the car is more than \$100,000, see Revenue Procedure 2003-75 (2003-45 IRB 1018).
 ³ If the fair market value of the car is more than \$100,000, see Revenue Procedure 2004-20 (2004-13 IRB 642).

| Appendix C-4. Inclusion | Amounts for Electric | Cars First Leased in 2005 |
|-------------------------|----------------------|---------------------------|
|-------------------------|----------------------|---------------------------|

| Fai | r Market Value | | | Tax Year of Lease ¹ | | |
|--------------|----------------------|------|-------|--------------------------------|-------|---------------|
| Over | Not Over | 1st | 2nd | 3rd | 4th | 5th and Later |
| \$ 45,000 | \$ 46,000 | \$ 5 | \$ 11 | \$ 18 | \$ 21 | \$ 25 |
| 46,000 | 47,000 | 10 | 21 | 33 | 39 | 45 |
| 47,000 | 48,000 | 14 | 31 | 48 | 57 | 66 |
| 48,000 | 49,000 | 19 | 41 | 63 | 75 | 86 |
| 49,000 | 50,000 | 23 | 52 | 77 | 93 | 107 |
| 50,000 | 51,000 | 28 | 61 | 93 | 111 | 127 |
| 51,000 | 52,000 | 33 | 71 | 108 | 129 | 148 |
| 52,000 | 53,000 | 37 | 82 | 122 | 147 | 169 |
| 53,000 | 54,000 | 42 | 92 | 137 | 164 | 190 |
| 54,000 | 55,000 | 46 | 102 | 152 | 183 | 210 |
| 55,000 | 56,000 | 51 | 112 | 167 | 200 | 231 |
| 56,000 | 57,000 | 55 | 122 | 182 | 218 | 252 |
| 57,000 | 58,000 | 60 | 132 | 197 | 236 | 272 |
| 58,000 | 59,000 | 65 | 142 | 212 | 254 | 293 |
| 59,000 | 60,000 | 69 | 152 | 227 | 272 | 314 |
| 60,000 | 62,000 | 76 | 167 | 250 | 298 | 345 |
| 62,000 | 64,000 | 85 | 187 | 280 | 334 | 386 |
| 64,000 | 66,000 | 94 | 208 | 309 | 370 | 427 |
| 66,000 | 68,000 | 104 | 227 | 339 | 406 | 469 |
| 68,000 | 70,000 | 113 | 247 | 369 | 442 | 510 |
| 70,000 | 72,000 | 122 | 268 | 398 | 478 | 551 |
| 72,000 | 74,000 | 131 | 288 | 428 | 514 | 593 |
| 74,000 | 76,000 | 140 | 308 | 458 | 550 | 634 |
| 76,000 | 78,000 | 149 | 328 | 489 | 585 | 675 |
| 78,000 | 80,000 | 159 | 348 | 518 | 621 | 717 |
| 80,000 | 85,000 | 175 | 383 | 571 | 683 | 789 |
| 85,000 | 90,000 | 197 | 434 | 645 | 773 | 892 |
| 90,000 | 95,000 | 220 | 484 | 720 | 863 | 995 |
| 95,000 | 100,000 ² | 243 | 534 | 795 | 952 | 1,099 |

Appendix C-5. Inclusion Amounts for Electric Cars First Leased in 2006

| Fai | r Market Value | | | Tax Year of Lease ¹ | | |
|--------------|----------------------|------|------|--------------------------------|-------|---------------|
| Over | Not Over | 1st | 2nd | 3rd | 4th | 5th and Later |
| \$ 45,000 | \$ 46,000 | \$ 4 | \$ 8 | \$ 11 | \$ 12 | \$ 12 |
| 46,000 | 47,000 | 10 | 22 | 33 | 37 | 42 |
| 47,000 | 48,000 | 17 | 36 | 54 | 63 | 72 |
| 48,000 | 49,000 | 24 | 51 | 74 | 89 | 101 |
| 49,000 | 50,000 | 30 | 65 | 96 | 114 | 131 |
| 50,000 | 51,000 | 37 | 79 | 118 | 139 | 160 |
| 51,000 | 52,000 | 43 | 94 | 139 | 165 | 189 |
| 52,000 | 53,000 | 50 | 108 | 160 | 190 | 219 |
| 53,000 | 54,000 | 56 | 123 | 181 | 216 | 248 |
| 54,000 | 55,000 | 63 | 137 | 202 | 242 | 277 |
| 55,000 | 56,000 | 69 | 151 | 224 | 267 | 307 |
| 56,000 | 57,000 | 76 | 165 | 245 | 293 | 337 |
| 57,000 | 58,000 | 82 | 180 | 266 | 318 | 367 |
| 58,000 | 59,000 | 89 | 194 | 288 | 343 | 396 |
| 59,000 | 60,000 | 95 | 209 | 309 | 369 | 425 |
| 60,000 | 62,000 | 105 | 230 | 341 | 407 | 470 |
| 62,000 | 64,000 | 118 | 259 | 383 | 459 | 528 |
| 64,000 | 66,000 | 131 | 288 | 425 | 510 | 587 |
| 66,000 | 68,000 | 144 | 316 | 469 | 560 | 646 |
| 68,000 | 70,000 | 158 | 345 | 510 | 612 | 705 |
| 70,000 | 72,000 | 171 | 373 | 554 | 662 | 764 |
| 72,000 | 74,000 | 184 | 402 | 596 | 713 | 823 |
| 74,000 | 76,000 | 197 | 431 | 638 | 765 | 881 |
| 76,000 | 78,000 | 210 | 459 | 682 | 815 | 940 |
| 78,000 | 80,000 | 223 | 488 | 724 | 866 | 1,000 |
| 80,000 | 85,000 | 246 | 538 | 798 | 956 | 1,103 |
| 85,000 | 90,000 | 278 | 610 | 905 | 1,083 | 1,250 |
| 90,000 | 95,000 | 311 | 682 | 1,011 | 1,211 | 1,397 |
| 95,000 | 100,000 ³ | 344 | 753 | 1,118 | 1,338 | 1,544 |

¹ For the last tax year of the lease, use the dollar amount for the preceding year.
 ² If the fair market value of the car is more than \$100,000, see Revenue Procedure 2005-13 (2005-12 IRB 759).
 ³ If the fair market value of the car is more than \$100,000, see Revenue Procedure 2006-18 (2006-12 IRB 645).



Ì

To help us develop a more useful index, please let us know if you have ideas for index entries. See "Comments and Suggestions" in the "Introduction" for the ways you can reach us.

| "Hours of service" limits | 12 |
|---------------------------|-----|
| Form 2106 | 33 |
| 50% limit on meals | . 5 |

Δ

| A |
|------------------------------|
| Accountable plans 29-32 |
| Accounting to employer 29 |
| Adequate accounting 29 |
| Independent contractors 32 |
| Adequate records 25 |
| Advertising: |
| Car display 15 |
| Expenses 11 |
| Signs, display racks, or |
| promotional material to be |
| used on recipient's business |
| premises 13 |
| Airline clubs 13 |
| Allocating costs 4, 12, 27 |
| Allowance (See |
| Reimbursements) |
| Armed forces: |
| Assigned overseas 3 |
| Assistance (See Tax help) |
| Associated |
| entertainment 10 |
| Athletic clubs 13 |
| |

В

| Basis of car (See also |
|----------------------------|
| Depreciation of car) 18 |
| Bona fide business |
| purpose 5 |
| Box seats at entertainment |
| events 12 |
| Business travel 6 |
| Outside U.S 7 |
| Business use of car 16 |
| More-than-50%-use |
| test 18 |
| Qualified business use 18 |

С

| Canceled checks: |
|--------------------------------|
| As evidence of business |
| expenses 25 |
| Car expenses 15-24 |
| Actual expenses 16 |
| Allowances for 29-31 |
| Business and personal |
| use |
| Combining expenses 27 |
| Disposition of car 24 |
| Fixed and variable rate (FAVR) |
| allowance |
| Form 2106 32 |
| Leasing a car 24 |
| Mileage rate (See Standard |
| mileage rate) |
| Taxes paid on car 16 |
| Traffic tickets 16 |
| Car pools 15 |
| Car rentals 24 |
| Form 2106 33 |
| Car, defined 17 |

Casualty and theft losses:

| ·····, ····, |
|-----------------------------|
| Cars 16 |
| Depreciation 24 |
| Charitable organizations: |
| Benefit events for 12 |
| Sports events to benefit 12 |
| Clean-fuel cars |
| Club dues 13 |
| Comments on publication 2 |
| Commuting expenses 15 |
| Conventions |
| Country clubs 13 |
| Cruise ships |
| - |

Daily business mileage and

D

| expense log (Table |
|-------------------------------|
| 6-2) 35 |
| Depreciation of car (See also |
| Section 179 deductions) 16 |
| Adjustment for using standard |
| mileage rate 25 |
| Basis 18 |
| Sales taxes 16 |
| Unrecovered basis 23 |
| Casualty or theft, effect 24 |
| Deduction 16, 25 |
| Excess depreciation 23 |
| Modified Accelerated Cost |
| Recovery System |
| (MACRS) 20 |
| Section 179 deduction 22 |
| Trade-in, effect 19, 25 |
| Trucks and vans |
| Directly-related |
| entertainment 9 |
| Disabled employees: |
| Impairment-related work |
| expenses 34 |
| Documentary evidence 25 |

Ε

| _ Employer-provided |
|--------------------------------|
| vehicles |
| |
| Reporting requirements 28 |
| Entertainment |
| expenses |
| 50% limit 11 |
| Determination of applicability |
| (Figure A) 11 |
| Associated test 10 |
| Deductible 12-13 |
| Summary (Table 2-1) 12 |
| Directly-related test 9 |
| Entertainment, defined 12 |
| Form 2106 33 |
| Tickets (See Tickets) |
| Entertainment facilities: |
| Expenses for use of 13 |
| Estimates of expenses 25 |
| Exceptions to the 50% |
| Limit 11 |
| Excess reimbursements (See |
| Reimbursements) |
| Extravagant expenses 5, 12 |

F

| Fair market value of car 24 Farmers: Form 1040, Schedule F 27 Federal crime investigations or prosecutions: Federal employees engaged |
|--|
| in |
| Fee-basis officials 34 Fees you pay 15 Fixed and variable rate (FAVR) |
| allowance |
| Form 2106 17, 28, 32-35 Form 2106-EZ 32, 35 Form 4562 28 Form 4797 23 Form W-2: 24 |
| Employer-provided vehicles |
| G |
| Gifts |
| Purposes 27 Reporting requirements 28 Golf clubs 13 Gulf Opportunity Zone: |
| Qualified property 18 Special depreciation 18 allowance 18 |

Н

| Hauling tools | 15 |
|----------------------|----|
| Help (See Tax help) | |
| High-low rate method | 30 |
| Home office | 15 |
| Hotel clubs | 13 |
| | |

| 1 |
|-------------------------|
| Impairment-related work |
| expenses 34 |
| Incidental expenses: |
| Defined 5 |
| Gifts 13 |
| No meals, incidentals |
| only 5 |
| Income-producing |
| |
| property 28 |
| property |
| |
| Incomplete records 26 |
| Incomplete records |
| Incomplete records |

L

| Lavish or extravagant |
|-------------------------|
| expenses |
| Leasing a car 24 |
| Luxury private boxes at |
| entertainment events 12 |
| Luxury water travel 8 |

Μ

| MACRS (Modified Accelerated Cost Recovery |
|--|
| System) 20 |
| 2007 chart (Table 4-1) 21 |
| Main place of business or work 3 |
| Married taxpayers: Performing artists |
| Meal expenses 5 |
| 50% limit 11 |
| Determination of applicability |
| (Figure A) 11 |
| Exceptions 11 |
| Actual cost method 5 |
| Form 2106 33 |
| Major cities with higher |
| allowances 6 |
| Standard meal allowance5, |
| 6, 30 |
| Meals, |
| entertainment-related 12 |
| Mileage rate (See Standard |
| mileage rate) |
| Military (See Armed forces) |
| Missing children, photographs |
| of 2 |
| Modified Accelerated Cost |
| Recovery System |
| (MACRS) |
| 2007 chart (Table 4-1) 21 |
| More information (See Tax help) |
| |
| N |
| Nonaccountable plans 32 |
| 0 |

Office in the home 15 Officials paid on fee **basis** 34 Overseas travel: Conventions 9 Meal allowance 6 Part of trip outside U.S. 6

Ρ

| Parking fees 15, 16 Per diem allowances 29-31 Defined |
|---|
| Federal rate for 29 |
| Performing artists 34 |
| Personal property taxes 16 |
| Personal trips 6 |
| Outside U.S 8 |
| Placed in service, cars 18 |
| Probationary work period 4 |
| Proving business |
| purpose 26 |

Public transportation:

Outside of U.S. travel 7 Publications (See Tax help) ____

R

| Recordkeeping |
|------------------------------|
| requirements 25-27 |
| Adequate records |
| Daily business mileage and |
| expense log (Table |
| 6-2) 35 |
| Destroyed records 27 |
| How to prove expenses (Table |
| 5-1) 25 |
| Incomplete records |
| Reimbursed expenses 27 |
| Sampling to prove |
| expenses 27 |
| Separating and combining |
| expenses |
| Three-year period of |
| retention |
| Weekly travel expense and |
| entertainment record (Table |
| 6-3) 35 |
| Reimbursements |
| |
| Accountable plans |
| Excess |
| Form 2106 |
| Nonaccountable plans 32 |
| Nondeductible expenses 29 |
| Personal expenses |
| Recordkeeping 27 |
| Reporting (Table 6-1) 30 |
| Unclaimed 28 |
| Reporting |
| requirements 27-35 |
| Per diem or car |
| allowance 30 |
| Reimbursements 28-32 |
| Reservists: |
| Transportation |
| expenses 14 |
| |

| Traveling more than 100 miles from home |
|---|
| Returning excess reimbursements |
| Rural mail carriers 15 |
| S |

| Section 179 deduction: Amended return |
|---|
| Deduction |
| Self-employed persons 11 Reporting requirements 27 |
| Skyboxes 12 |
| Special depreciation |
| allowance 18 |
| Spouse, expenses for4, 13 |
| Standard meal allowance5, 6, 30 |
| Standard mileage rate 2, 15, 30 |
| Depreciation adjustment for |
| using 25 |
| Form 2106 33 |
| Statutory employees 28 |
| Suggestions for |
| publication 2 |
| |

| т |
|---------------------------------|
| Tables and figures: |
| 50% limit determination (Figure |
| A) |
| Daily business mileage and |
| expense log (Table |
| 6-2) 35 |
| Entertainment expenses, |
| determination of deductibility |
| (Table 2-1) |
| Modified Accelerated Cost |
| Recovery System (MACRS) |
| 2007 chart (Table 4-1) 21 |
| |

| Proving expenses (Table 5-1) |
|---|
| Tax home, determination |
| of 3 |
| Taxpayer Advocate |
| Temporary job |
| assignments 4 |
| Temporary work location 14 |
| Tickets |
| Season or series tickets 27 |
| Traffic violations |
| Tools: |
| Hauling tools |
| Trade association |
| meetings 12 |
| Trade-in of car 19, 25 |
| Traffic tickets |
| Transients |
| Transportation |
| expenses 14-25 |
| Car expenses 15-24 |
| Deductible (Figure B) 13, |
| 14 |
| five or more cars 16 |
| Form 2106 33 |
| Transportation workers6, |
| 12 |
| Travel advance (See also |
| Reimbursements) 28, 31 |
| ======================================= |

| Travel expenses 2-9 Another individual accompanying | |
|--|--|
| taxpayer | |
| 1-1) 5 Defined 3 Going home on days off 4 In U.S. 6 Lodging 6 Luxury water travel 8 Outside U.S. 7 Travel to family home 3 | |
| Trucks and vans: Depreciation 21 Transportation workers 12 Transportation workers' 6 TTY/TDD information 40 Two places of work 14 | |
| U Unclaimed reimbursements | |
| V Volunteers 2 | |
| W Weekly travel expense and entertainment record (Table 6-3) | |

Tax Publications for Individual Taxpayers

See How To Get Tax Help for a variety of ways to get publications, including by computer, phone, and mail.

General Guides

- 1 Your Rights as a Taxpayer
- 17 Your Federal Income Tax (For Individuals)
- 334 Tax Guide for Small Business (For Individuals Who Use Schedule C or C-EZ)
- 509 Tax Calendars for 2008
- 553 Highlights of 2007 Tax Changes
- 910 IRS Guide to Free Tax Services

Specialized Publications

- 3 Armed Forces' Tax Guide 54 Tax Guide for U.S. Citizens and **Resident Aliens Abroad**
- 225 Farmer's Tax Guide
- 463 Travel, Entertainment, Gift, and Car
- Expenses 501 Exemptions, Standard Deduction, and
- Filing Information 502 Medical and Dental Expenses (Including
- the Health Coverage Tax Credit)
- 503 Child and Dependent Care Expenses
- 504 Divorced or Separated Individuals
- 505 Tax Withholding and Estimated Tax
- 514 Foreign Tax Credit for Individuals 516 U.S. Government Civilian Employees
- Stationed Abroad
- 517 Social Security and Other Information for Members of the Clergy and **Religious Workers**
- 519 U.S. Tax Guide for Aliens
- 521 Moving Expenses
- 523 Selling Your Home
- 524 Credit for the Elderly or the Disabled
- 525 Taxable and Nontaxable Income
- 526 Charitable Contributions
- 527 Residential Rental Property (Including Rental of Vacation Homes)
- 529 Miscellaneous Deductions
- 530 Tax Information for First-Time Homeowners

Commonly Used Tax Forms

Form Number and Title

| 1040 U. | S. Individual Income Tax Return |
|----------------|--|
| Sch A | |
| | Ordinary Dividends |
| Sch C | Profit or Loss From Business |
| Sch C | -EZ Net Profit From Business |
| Sch D | Capital Gains and Losses |
| Sch D | -1 Continuation Sheet for Schedule D |
| Sch E | Supplemental Income and Loss |
| Sch E | C Earned Income Credit |
| Sch F | Profit or Loss From Farming |
| Sch H | Household Employment Taxes |
| Sch J | Income Averaging for Farmers and Fishermen |
| Sch R | Credit for the Elderly or the Disabled |
| Sch S | E Self-Employment Tax |
| 1040A ເ | J.S. Individual Income Tax Return |
| Sch 1 | Interest and Ordinary Dividends for |
| | Form 1040A Filers |
| Sch 2 | Child and Dependent Care |
| | Expenses for Form 1040A Filers |
| Sch 3 | Credit for the Elderly or the |
| | Disabled for Form 1040A Filers |
| 1040EZ | Income Tax Return for Single and |
| | Joint Filers With No Dependents |
| 1040-ES | Estimated Tax for Individuals |
| 1040X | Amended U.S. Individual Income Tax Return |

- 531 Reporting Tip Income
- 536 Net Operating Losses (NOLs) for Individuals, Estates, and Trusts
- Installment Sales 537
- 541 Partnerships
- 544 Sales and Other Dispositions of Assets
- Casualties, Disasters, and Thefts 547
- Investment Income and Expenses 550 (Including Capital Gains and Losses)
- 551 Basis of Assets
- 552 Recordkeeping for Individuals
- 554 Tax Guide for Seniors
- 555 Community Property
- 556 Examination of Returns, Appeal Rights, and Claims for Refund
- 559 Survivors, Executors, and Administrators
- 561 Determining the Value of Donated Property
- 564 Mutual Fund Distributions
- 570 Tax Guide for Individuals With Income From U.S. Possessions
- 571 Tax-Sheltered Annuity Plans (403(b) Plans) For Employees of Public Schools and Certain Tax-Exempt Organizations
- 575 Pension and Annuity Income
- 584 Casualty, Disaster, and Theft Loss Workbook (Personal-Use Property)
- 587 Business Use of Your Home (Including Use by Daycare Providers)
- Individual Retirement Arrangements 590 (IRAs)
- 593 Tax Highlights for U.S. Citizens and Residents Going Abroad
- 594 The IRS Collection Process
- Earned Income Credit (EIC) 596
- 721 Tax Guide to U.S. Civil Service **Retirement Benefits**
- U.S. Tax Treaties 901
- Tax Highlights for Persons with 907 Disabilities

- 908 Bankruptcy Tax Guide
- 915 Social Security and Equivalent
- Railroad Retirement Benefits
 - 919 How Do I Adjust My Tax Withholding?
 - 925 Passive Activity and At-Risk Rules
- Household Employer's Tax Guide For 926 Wages Paid in 2008
- Tax Rules for Children and 929 Dependents
- 936 Home Mortgage Interest Deduction
- 946 How To Depreciate Property Practice Before the IRS and 947
- Power of Attorney
- 950 Introduction to Estate and Gift Taxes The IRS Will Figure Your Tax 967
- Health Savings Accounts and Other 969 Tax-Favored Health Plans
- 970 Tax Benefits for Education
- 971 Innocent Spouse Relief
- 972 Child Tax Credit
- Per Diem Rates (For Travel Within the 1542 Continental United States)
- Reporting Cash Payments of Over 1544 \$10,000 (Received in a Trade or Business)
- 1546 Taxpayer Advocate Service - Your Voice at the IRS

Spanish Language Publications

- 1SP Derechos del Contribuyente
- 579SP Cómo Preparar la Declaración de Impuesto Federal
- Que es lo que Debemos Saber sobre 594SP el Proceso de Cobro del IRS
- 596SP Crédito por Ingreso del Trabajo 850 English-Spanish Glossary of Words and Phrases Used in Publications Issued by the Internal Revenue Service
- 1544SP Informe de Pagos en Efectivo en Exceso de \$10,000 (Recibidos en una Ocupación o Negocio)

See How To Get Tax Help for a variety of ways to get forms, including by computer, phone, and mail.

- 2106 Employee Business Expenses 2106-EZ Unreimbursed Employee Business Expenses Underpayment of Estimated Tax by 2210 Individuals, Estates, and Trusts 2441 Child and Dependent Care Expenses 2848 Power of Attorney and Declaration of Representative 3903 Moving Expenses 4562 Depreciation and Amortization 4868 Application for Automatic Extension of Time To File U.S. Individual Income Tax Return 4952 Investment Interest Expense Deduction 5329 Additional Taxes on Qualified Plans (Including IRAs) and Other Tax-Favored Accounts Alternative Minimum Tax-Individuals 6251 8283 Noncash Charitable Contributions 8582 Passive Activity Loss Limitations 8606 Nondeductible IBAs 8812 Additional Child Tax Credit 8822 Change of Address 8829 Expenses for Business Use of Your Home 8863 Education Credits (Hope and Lifetime Learning Credits)
 - 9465 Installment Agreement Request

Form Number and Title