


Publication 503

Cat. No. 15004M

Child and Dependent Care Expenses

For use in preparing **2010** Returns



Get forms and other information faster and easier by:

Internet IRS.gov

Contents

Reminders
Introduction
Tests To Claim the Credit
How To Figure the Credit9Figuring Total Work-Related Expenses9Earned Income Limit10Dollar Limit1Amount of Credit1
How To Claim the Credit
Employment Taxes for Household Employers
Examples 13
How To Get Tax Help 19
Index

Reminders

Taxpayer identification number needed for each qualifying person. You must include on line 2 of Form 2441, Child and Dependent Care Expenses, the name and taxpayer identification number (generally the social security number) of each qualifying person. See <u>Taxpayer identification number</u> under *Qualifying Person Test*, later.

You may have to pay employment taxes. If you pay someone to come to your home and care for your dependent or spouse, you may be a household employer who has to pay employment taxes. Usually, you are not a household employer if the person who cares for your dependent or spouse does so at his or her home or place of business. See Employment Taxes for Household Employers, later.

Photographs of missing children. The Internal Revenue Service is a proud partner with the National Center for Missing and Exploited Children. Photographs of missing children selected by the Center may appear in this publication on pages that would otherwise be blank. You can help bring these children home by looking at the photographs and calling 1-800-THE-LOST (1-800-843-5678) if you recognize a child.

Introduction

This publication explains the tests you must meet to claim the credit for child and dependent care expenses. It explains how to figure and claim the credit. You may be able to claim the credit if you pay someone to care for your dependent who is under age 13 or for your spouse or dependent who is not able to care for himself or herself. The credit can be up to 35% of your expenses. To qualify, you must pay these expenses so you can work or look for work.

This publication also discusses some of the employment tax rules for household employers.

Dependent care benefits. If you received any dependent care benefits from your employer during the year, you may be able to exclude from your income all or part of them. You must complete Part III of Form 2441 before you can figure the amount of your credit. See <u>Dependent Care Benefits</u> under *How To Figure the Credit*, later.

Comments and suggestions. We welcome your comments about this publication and your suggestions for future editions.

You can write to us at the following address:

Internal Revenue Service Individual Forms and Publications Branch SE:W:CAR:MP:T:I 1111 Constitution Ave. NW, IR-6526 Washington, DC 20224

We respond to many letters by telephone. Therefore, it would be helpful if you would include your daytime phone number, including the area code, in your correspondence.

You can email us at *taxforms@irs.gov. (The asterisk must be included in the address.) Please put "Publications Comment" on the subject line. You can also send us comments from www.irs.gov/formspubs/, select "Comment on Tax Forms and Publications" under "Information about."

Although we cannot respond individually to each comment received, we do appreciate your feedback and will consider your comments as we revise our tax products.

Ordering forms and publications. Visit <u>www.irs.gov/formspubs/</u> to download forms and publications, call 1-800-829-3676, or write to the address below and receive a response within 10 days after your request is received.

Internal Revenue Service 1201 N. Mitsubishi Motorway Bloomington, IL 61705-6613

Tax questions. If you have a tax question, check the information available on IRS.gov or call 1-800-829-1040. We cannot answer tax questions sent to either of the above addresses.

Useful Items

You may want to see:

Publication

- 501 Exemptions, Standard Deduction, and Filing Information
- ☐ 926 Household Employer's Tax Guide

Form (and Instructions)

- □ 2441 Child and Dependent Care Expenses
- ☐ Schedule H (Form 1040) Household Employment Taxes
- □ W-10 Dependent Care Provider's Identification and Certification

See <u>How To Get Tax Help</u>, near the end of this publication, for information about getting these publications and forms.

Tests To Claim the Credit

To be able to claim the credit for child and dependent care expenses, you must file Form 1040 or Form 1040A (or Form 1040NR), not Form 1040EZ (or Form 1040NR-EZ), and meet all the following tests.

- 1. The care must be for one or more qualifying persons who are identified on the form you use to claim the credit. (See *Qualifying Person Test.*)
- 2. You (and your spouse if filing jointly) must have earned income during the year. (However, see <u>Rule for student-spouse or spouse not able to care for self under Earned Income Test</u>, later.)
- 3. You must pay child and dependent care expenses so you (and your spouse if filing jointly) can work or look for work. (See *Work-Related Expense Test*, later.)
- 4. You must make payments for child and dependent care to someone you (and your spouse) cannot claim as a dependent. If you make payments to your child, he or she cannot be your dependent and must be age 19 or older by the end of the year. You cannot make payments to:
 - a. Your spouse, or
 - b. The parent of your qualifying person if your qualifying person is your child and under age 13.
 (See <u>Payments to Relatives or Dependents</u> under Work-Related Expense Test, later.)
- Your filing status must be single, head of household, qualifying widow(er) with dependent child, or married filing jointly. You must file a joint return if you are married, unless an exception applies to you. See *Joint Return Test*, later.
- 6. You must identify the care provider on your tax return. (See *Provider Identification Test*, later.)
- 7. If you exclude or deduct dependent care benefits provided by a dependent care benefit plan, the total amount you exclude or deduct must be less than the dollar limit for qualifying expenses (generally, \$3,000 if one qualifying person was cared for, or \$6,000 if two or more qualifying persons were cared for). (If two or more qualifying persons were cared for, the amount you exclude or deduct will always be less than the dollar limit, since the total amount you can exclude or deduct is limited to \$5,000. See Reduced Dollar Limit under How To Figure the Credit, later.)

These tests are presented in *Figure A* and are also explained in detail in this publication.

Qualifying Person Test

Your child and dependent care expenses must be for the care of one or more qualifying persons.

A qualifying person is:

- Your qualifying child who is your dependent and who was under age 13 when the care was provided (but see Note later),
- Your spouse who was not physically or mentally able to care for himself or herself and lived with you for more than half the year, or
- 3. A person who was not physically or mentally able to care for himself or herself, lived with you for more than half the year, and either:
 - a. Was your dependent, or
 - b. Would have been your dependent except that:
 - He or she received gross income of \$3,650 or more.
 - ii. He or she filed a joint return, or
 - iii. You, or your spouse if filing jointly, could be claimed as a dependent on someone else's 2010 return.

Note. If you are divorced or separated, see <u>Child of divorced or separated parents or parents living apart, later, to determine which parent may treat the child as a qualifying person.</u>

Dependent defined. A dependent is a person, other than you or your spouse, for whom you can claim an exemption. To be your dependent, a person must be your qualifying child (or your qualifying relative).

Qualifying child. To be your qualifying child, a child must live with you for more than half the year and meet other requirements.

More information. For more information about who is a dependent or a qualifying child, see Publication 501.

Physically or mentally not able to care for oneself. Persons who cannot dress, clean, or feed themselves because of physical or mental problems are considered not able to care for themselves. Also, persons who must have constant attention to prevent them from injuring themselves or others are considered not able to care for themselves.

Person qualifying for part of year. You determine a person's qualifying status each day. For example, if the person for whom you pay child and dependent care expenses no longer qualifies on September 16, count only those expenses through September 15. Also see <u>Yearly limit</u> under *Dollar Limit*, later.

Birth or death of otherwise qualifying person. In determining whether a person is a qualifying person, a person

who was born or died in 2010 is treated as having lived with you for all of 2010 if your home was the person's home the entire time he or she was alive in 2010.

Taxpayer identification number. You must include on your return the name and taxpayer identification number (generally the social security number) of the qualifying person(s). If the correct information is not shown, the credit may be reduced or disallowed.

Individual taxpayer identification number (ITIN) for aliens. If your qualifying person is a nonresident or resident alien who does not have and cannot get a social security number (SSN), use that person's ITIN. The ITIN is entered wherever an SSN is requested on a tax return. If the alien does not have an ITIN, he or she must apply for one. See Form W-7, Application for IRS Individual Taxpayer Identification Number, for details.

An ITIN is for tax use only. It does not entitle the holder to social security benefits or change the holder's employment or immigration status under U.S. law.

Adoption taxpayer identification number (ATIN). If your qualifying person is a child who was placed in your home for adoption and for whom you do not have an SSN, you must get an ATIN for the child. File Form W-7A, Application for Taxpayer Identification Number for Pending U.S. Adoptions.

Child of divorced or separated parents or parents living apart. Even if you cannot claim your child as a dependent, he or she is treated as your qualifying person if:

- The child was under age 13 or was not physically or mentally able to care for himself or herself,
- The child received over half of his or her support during the calendar year from one or both parents who are divorced or legally separated under a decree of divorce or separate maintenance, are separated under a written separation agreement, or lived apart at all times during the last 6 months of the calendar year,
- The child was in the custody of one or both parents for more than half the year, and
- You were the child's custodial parent. The custodial parent is the parent with whom the child lived for the greater number of nights in 2010. If the child was with each parent for an equal number of nights, the custodial parent is the parent with the higher adjusted gross income. For details and an exception for a parent who works at night, see Pub. 501.

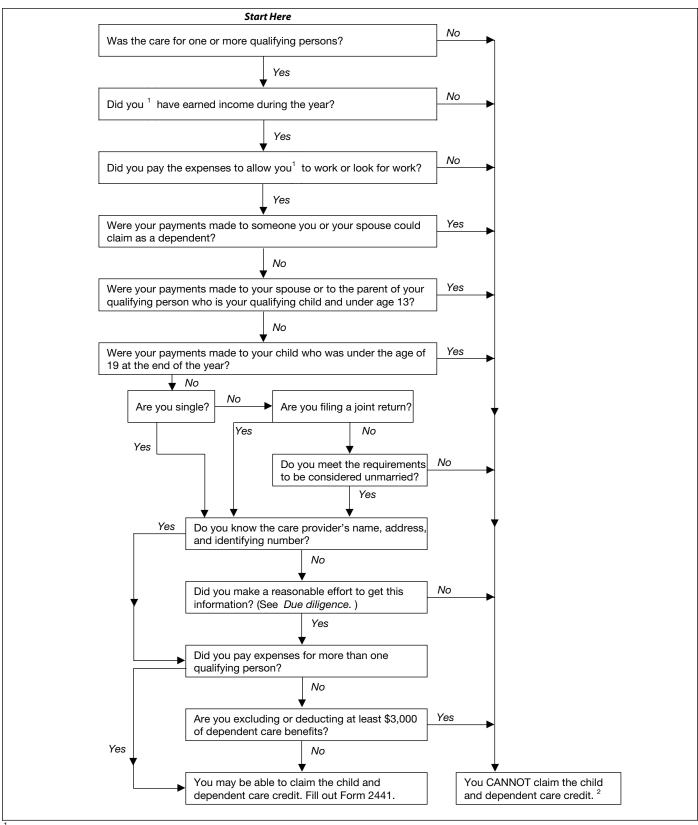
The noncustodial parent cannot treat the child as a qualifying person even if that parent is entitled to claim the child as a dependent under the special rules for a child of divorced or separated parents.

Earned Income Test

To claim the credit, you (and your spouse if filing jointly) must have earned income during the year.

Earned income. Earned income includes wages, salaries, tips, other taxable employee compensation, and net

Figure A. Can You Claim the Credit?



This also applies to your spouse, unless your spouse was disabled or a full-time student.

If you had expenses that met the requirements for 2009, except that you did not pay them until 2010, you may be able to claim those expenses in 2010. See Expenses not paid until the following year under How To Figure the Credit.

earnings from self-employment. When figuring your earned income from self-employment, you must add back any self-employed health insurance deduction (Form 1040 or Form 1040NR, line 29), you subtracted on Schedule SE, line 3. A net loss from self-employment reduces earned income. Earned income also includes strike benefits and any disability pay you report as wages.

Generally, only taxable compensation is included. However, you can elect to include nontaxable combat pay in earned income. If you are filing a joint return and both you and your spouse received nontaxable combat pay, you can each make your own election. Including this income will give you a larger credit only if your (or your spouse's) other earned income is less than the amount entered on line 3 of Form 2441. You should figure your credit both ways and make the election if it gives you a greater tax benefit.



You can choose to include your nontaxable combat pay in earned income when figuring your credit for child and dependent care expenses,

even if you choose not to include it in earned income for the earned income credit or the exclusion or deduction for dependent care benefits.

Members of certain religious faiths opposed to social security. This section is for persons who are members of certain religious faiths that are opposed to participation in Social Security Act programs and have an IRS-approved form that exempts certain income from social security and Medicare taxes. These forms are:

- Form 4361, Application for Exemption From Self-Employment Tax for Use by Ministers, Members of Religious Orders and Christian Science Practitioners, and
- Form 4029, Application for Exemption From Social Security and Medicare Taxes and Waiver of Benefits, for use by members of recognized religious groups.

Each form is discussed in this section in terms of what is or is not earned income for purposes of the child and dependent care credit. For information on the use of these forms, see Publication 517, Social Security and Other Information for Members of the Clergy and Religious Workers.

Form 4361. Whether or not you have an approved Form 4361, amounts you received for performing ministerial duties as an employee are earned income. This includes wages, salaries, tips, and other taxable employee compensation.

However, amounts you received for ministerial duties, but not as an employee, do not count as earned income. Examples include fees for performing marriages and honoraria for delivering speeches.

Any amount you received for work that is not related to your ministerial duties is earned income.

Form 4029. Whether or not you have an approved Form 4029, all wages, salaries, tips, and other taxable employee compensation are earned income.

However, amounts you received as a self-employed individual do not count as earned income.

What is not earned income? Earned income does not include:

- Pensions and annuities,
- Social security and railroad retirement benefits,
- Workers' compensation,
- Interest and dividends,
- Unemployment compensation,
- Scholarships or fellowship grants, except for those reported on Form W-2 and paid to you for teaching or other services,
- Nontaxable workfare payments,
- Child support payments received,
- Income of a nonresident alien that is not effectively connected with a U.S. trade or business, or
- Any amount received for work while an inmate in a penal institution.

Rule for student-spouse or spouse not able to care for self. Your spouse is treated as having earned income for any month that he or she is:

- 1. A full-time student, or
- Physically or mentally not able to care for himself or herself. (Your spouse also must live with you for more than half the year.)

Figure the earned income of the nonworking spouse, described under (1) or (2) above, as shown under <u>Earned</u> <u>Income Limit</u> under <u>How To Figure the Credit</u>, later.

This rule applies to only one spouse for any one month. If, in the same month, both you and your spouse do not work and are either full-time students or not physically or mentally able to care for yourselves, only one of you can be treated as having earned income in that month.

Full-time student. You are a full-time student if you are enrolled at a school for the number of hours or classes that the school considers full time. You must have been a full-time student for some part of each of 5 calendar months during the year. (The months need not be consecutive.)

School. The term "school" includes high schools, colleges, universities, and technical, trade, and mechanical schools. A school does not include an on-the-job training course, correspondence school, or school offering courses only through the Internet.

Work-Related Expense Test

Child and dependent care expenses must be work-related to qualify for the credit. Expenses are considered work-related only if both of the following are true.

- They allow you (and your spouse if filing jointly) to work or look for work.
- They are for a qualifying person's care.

Publication 503 (2010)

Working or Looking for Work

To be work-related, your expenses must allow you to work or look for work. If you are married, generally both you and your spouse must work or look for work. Your spouse is treated as working during any month he or she is a full-time student or is not physically or mentally able to care for himself or herself.

Your work can be for others or in your own business or partnership. It can be either full time or part time.

Work also includes actively looking for work. However, if you do not find a job and have no earned income for the year, you cannot take this credit. See <u>Earned Income Test</u>, earlier

An expense is not considered work-related merely because you had it while you were working. The purpose of the expense must be to allow you to work. Whether your expenses allow you to work or look for work depends on the facts.

Example 1. The cost of a babysitter while you and your spouse go out to eat is not normally a work-related expense.

Example 2. You work during the day. Your spouse works at night and sleeps during the day. You pay for care of your 5-year-old child during the hours when you are working and your spouse is sleeping. Your expenses are considered work-related.

Volunteer work. For this purpose, you are not considered to be working if you do unpaid volunteer work or volunteer work for a nominal salary.

Work for part of year. If you work or actively look for work during only part of the period covered by the expenses, then you must figure your expenses for each day. For example, if you work all year and pay care expenses of \$250 a month (\$3,000 for the year), all the expenses are work related. However, if you work or look for work for only 2 months and 15 days during the year and pay expenses of \$250 a month, your work-related expenses are limited to \$625 ($2\frac{1}{2}$ months \times \$250).

Temporary absence from work. You do not have to figure your expenses for each day during a short, temporary absence from work, such as for vacation or a minor illness, if you have to pay for care anyway. Instead, you can figure your credit including the expenses you paid for the period of absence.

An absence of 2 weeks or less is a short, temporary absence. An absence of more than 2 weeks may be considered a short, temporary absence, depending on the circumstances.

Example. You pay a nanny to care for your 2-year-old son and 4-year-old daughter so you can work. You become ill and miss 4 months of work but receive sick pay. You continue to pay the nanny to care for the children while you are ill. Your absence is not a short, temporary absence, and your expenses are not considered work-related.

Part-time work. If you work part-time, you generally must figure your expenses for each day. However, if you have to

pay for care weekly, monthly, or in another way that includes both days worked and days not worked, you can figure your credit including the expenses you paid for days you did not work. Any day when you work at least 1 hour is a day of work.

Example 1. You work 3 days a week. While you work, your 6-year-old child attends a dependent care center, which complies with all state and local regulations. You can pay the center \$150 for any 3 days a week or \$250 for 5 days a week. Your child attends the center 5 days a week. Your work-related expenses are limited to \$150 a week.

Example 2. The facts are the same as in *Example 1* except the center does not offer a 3-day option. The entire \$250 weekly fee may be a work-related expense.

Care of a Qualifying Person

To be work-related, your expenses must be to provide care for a qualifying person.

You do not have to choose the least expensive way of providing the care. The cost of a paid care provider may be an expense for the care of a qualifying person even if another care provider is available at no cost.

Expenses are for the care of a qualifying person only if their main purpose is the person's well-being and protection.

Expenses for household services qualify if part of the services is for the care of qualifying persons. See <u>Household Services</u>, later.

Expenses not for care. Expenses for care do not include amounts you pay for food, lodging, clothing, education, and entertainment. However, you can include small amounts paid for these items if they are incident to and cannot be separated from the cost of caring for the qualifying person. Otherwise, see the discussion of *Expenses partly work-related*, later.

Education. Expenses for a child in nursery school, pre-school, or similar programs for children below the level of kindergarten are expenses for care.

Expenses to attend kindergarten or a higher grade are not expenses for care. Do not use these expenses to figure your credit.

However, expenses for before- or after-school care of a child in kindergarten or a higher grade may be expenses for care.

Summer school and tutoring programs are not for care.

Example 1. You take your 3-year-old child to a nursery school that provides lunch and a few educational activities as part of its preschool childcare service. The lunch and educational activities are incident to the childcare, and their cost cannot be separated from the cost of care. You can count the total cost when you figure the credit.

Example 2. You place your 10-year-old child in a boarding school so you can work full time. Only the part of the boarding school expense that is for the care of your child is a work-related expense. You can count that part of the

expense in figuring your credit if it can be separated from the cost of education. You cannot count any part of the amount you pay the school for your child's education.

Care outside your home. You can count the cost of care provided outside your home if the care is for your dependent under age 13, or any other qualifying person who regularly spends at least 8 hours each day in your home.

Dependent care center. You can count care provided outside your home by a dependent care center only if the center complies with all state and local regulations, if any, that apply to these centers.

A dependent care center is a place that provides care for more than six persons (other than persons who live there) and receives a fee, payment, or grant for providing services for any of those persons, even if the center is not run for profit.

Camp. The cost of sending your child to an overnight camp is not considered a work-related expense.

The cost of sending your child to a day camp may be a work-related expense, even if the camp specializes in a particular activity, such as computers or soccer.

Transportation. If a care provider takes a qualifying person to or from a place where care is provided, that transportation is for the care of the qualifying person. This includes transportation by bus, subway, taxi, or private car. However, transportation not provided by a care provider is not for the care of a qualifying person. Also, if you pay the transportation cost for the care provider to come to your home, that expense is not for care of a qualifying person.

Fees and deposits. Fees you paid to an agency to get the services of a care provider, deposits you paid to an agency or pre-school, application fees, and other indirect expenses are work-related expenses if you have to pay them to get care, even though they are not directly for care. However, a forfeited deposit is not for the care of a qualifying person if care is not provided.

Example 1. You paid a fee to an agency to get the services of the nanny who cares for your 2-year-old daughter while you work. The fee you paid is a work-related expense.

Example 2. You placed a deposit with a pre-school to reserve a place for your 3-year-old child. You later sent your child to a different pre-school and forfeited the deposit. The forfeited deposit is not for care and so is not a work-related expense.

Household Services

Expenses you pay for household services meet the work-related expense test if they are at least partly for the well-being and protection of a qualifying person.

Definition. Household services are ordinary and usual services done in and around your home that are necessary to run your home. They include the services of a house-keeper, maid, or cook. However, they do not include the services of a chauffeur, bartender, or gardener.

Housekeeper. In this publication, the term house-keeper refers to any household employee whose services include the care of a qualifying person.

Expenses partly work-related. If part of an expense is work-related (for either household services or the care of a qualifying person) and part is for other purposes, you have to divide the expense. To figure your credit, count only the part that is work-related. However, you do not have to divide the expense if only a small part is for other purposes.

Example. You pay a housekeeper to care for your 9-year-old and 15-year-old children so you can work. The housekeeper spends most of the time doing normal household work and spends 30 minutes a day driving you to and from work. You do not have to divide the expenses. You can treat the entire expense of the housekeeper as work-related because the time spent driving is minimal. Nor do you have to divide the expenses between the two children, even though the expenses are partly for the 15-year-old child who is not a qualifying person, because the expense is also partly for the care of your 9-year-old child, who is a qualifying person. However, the dollar limit (discussed later) is based on one qualifying person, not two.

Meals and lodging provided for housekeeper. If you have expenses for meals that your housekeeper eats in your home because of his or her employment, count these as work-related expenses. If you have extra expenses for providing lodging in your home to the housekeeper, count these as work-related expenses also.

Example. To provide lodging to the housekeeper, you move to an apartment with an extra bedroom. You can count the extra rent and utility expenses for the housekeeper's bedroom as work-related. However, if your housekeeper moves into an existing bedroom in your home, you can count only the extra utility expenses as work-related.

Taxes paid on wages. The taxes you pay on wages for qualifying child and dependent care services are work-related expenses. For more information on a household employer's tax responsibilities, see <u>Employment Taxes for Household Employers</u>, later.

Payments to Relatives or Dependents

You can count work-related payments you make to relatives who are not your dependents, even if they live in your home. However, do not count any amounts you pay to:

- 1. A dependent for whom you (or your spouse if filing jointly) can claim an exemption,
- 2. Your child who was under age 19 at the end of the year, even if he or she is not your dependent,
- 3. A person who was your spouse any time during the year, or
- 4. The parent of your qualifying person if your qualifying person is your child and under age 13.

Joint Return Test

Generally, married couples must file a joint return to take the credit. However, if you are legally separated or living apart from your spouse, you may be able to file a separate return and still take the credit.

Legally separated. You are not considered married if you are legally separated from your spouse under a decree of divorce or separate maintenance. You are eligible to take the credit on a separate return.

Married and living apart. You are not considered married and are eligible to take the credit if all the following apply.

- 1. You file a return apart from your spouse.
- 2. Your home is the home of a qualifying person for more than half the year.
- 3. You pay more than half the cost of keeping up your home for the year.
- 4. Your spouse does not live in your home for the last 6 months of the year.

Costs of keeping up a home. The costs of keeping up a home normally include property taxes, mortgage interest, rent, utility charges, home repairs, insurance on the home, and food eaten at home.

The costs of keeping up a home do not include payments for clothing, education, medical treatment, vacations, life insurance, transportation, or mortgage principal.

They also do not include the purchase, permanent improvement, or replacement of property. For example, you cannot include the cost of replacing a water heater. However, you can include the cost of repairing a water heater.

Death of spouse. If your spouse died during the year and you do not remarry before the end of the year, you generally must file a joint return to take the credit. If you do remarry before the end of the year, the credit can be claimed on your deceased spouse's own return.

Provider Identification Test

You must identify all persons or organizations that provide care for your child or dependent. Use Part I of Form 2441 to show the information.

Information needed. To identify the care provider, you must give the provider's:

- 1. Name.
- 2. Address, and
- 3. Taxpayer identification number.

If the care provider is an individual, the taxpayer identification number is his or her social security number or individual taxpayer identification number. If the care provider is an organization, then it is the employer identification number (EIN).

You do not have to show the taxpayer identification number if the care provider is a tax-exempt organization (such as a church or school). In this case, enter

"Tax-Exempt" in the space where the tax form calls for the number.

If you cannot provide all of the information or the information is incorrect, you must be able to show that you used Due diligence (discussed later) in trying to furnish the necessary information.

Getting the information. You can use Form W-10, Dependent Care Provider's Identification and Certification, to request the required information from the care provider. If you do not use Form W-10, you can get the information from one of the other sources listed in the instructions for Form W-10, including:

- 1. A copy of the provider's social security card,
- 2. A copy of the provider's completed Form W-4, Employee's Withholding Allowance Certificate, if he or she is your household employee,
- A copy of the statement furnished by your employer. if the provider is your employer's dependent care plan, or
- 4. A letter or invoice from the provider if it shows the necessary information.



You should keep this information with your tax records. Do not send Form W-10 (or other document containing this information) to the Internal Revenue Service.

Due diligence. If the care provider information you give is incorrect or incomplete, your credit may not be allowed. However, if you can show that you used due diligence in trying to supply the information, you can still claim the credit.

You can show due diligence by getting and keeping the provider's completed Form W-10 or one of the other sources of information listed earlier. Care providers can be penalized if they do not provide this information to you or if they provide incorrect information.

Provider refusal. If the provider refuses to give you the identifying information, you should report whatever information you have (such as the name and address) on the form you use to claim the credit. Enter "See Attached Statement" in the columns calling for the information you do not have. Then attach a statement explaining that you requested the information from the care provider, but the provider did not give you the information. Be sure to enter your name and social security number on this statement. The statement will show that you used due diligence in trying to furnish the necessary information.

U.S. citizens and resident aliens living abroad. If you are living abroad, your care provider may not have, and may not be required to get, a U.S. taxpayer identification number (for example, an SSN or an EIN). If so, enter "LAFCP" (Living Abroad Foreign Care Provider) in the space for the care provider's taxpayer identification number.

Note. If you do not have any care providers and you are filing Form 2441 only to report taxable income in Part III, enter "none" in line 1, column (a).

How To Figure the Credit

Your credit is a percentage of your work-related expenses. Your expenses are subject to the earned income limit and the dollar limit. The percentage is based on your adjusted gross income.

Figuring Total Work-Related Expenses

To figure the credit for 2010 work-related expenses, count only those you paid by December 31, 2010.

Expenses prepaid in an earlier year. If you pay for services before they are provided, you can count the prepaid expenses only in the year the care is received. Claim the expenses for the later year as if they were actually paid in that later year.

Expenses not paid until the following year. Do not count 2009 expenses that you paid in 2010 as work-related expenses for 2010. You may be able to claim an additional credit for them on your 2010 return, but you must figure it separately. See *Payments for prior year's expenses* under *Amount of Credit*, later.



If you had expenses in 2010 that you did not pay until 2011, you cannot count them when figuring your 2010 credit. You may be able to claim a

credit for them on your 2011 return.

Expenses reimbursed. If a state social services agency pays you a nontaxable amount to reimburse you for some of your child and dependent care expenses, you cannot count the expenses that are reimbursed as work-related expenses.

Example. You paid work-related expenses of \$3,000. You are reimbursed \$2,000 by a state social services agency. You can use only \$1,000 to figure your credit.

Medical expenses. Some expenses for the care of qualifying persons who are not able to care for themselves may qualify as work-related expenses and also as medical expenses. You can use them either way, but you cannot use the same expenses to claim both a credit and a medical expense deduction.

If you use these expenses to figure the credit and they are more than the earned income limit or the dollar limit, discussed later, you can add the excess to your medical expenses. However, if you use your total expenses to figure your medical expense deduction, you cannot use any part of them to figure your credit. For information on medical expenses, see Publication 502, Medical and Dental Expenses.



Amounts excluded from your income under your employer's dependent care benefits plan cannot be used to claim a medical expense deduction.

Dependent Care Benefits

If you receive dependent care benefits, your dollar limit for purposes of the credit may be reduced. See <u>Reduced Dollar Limit</u>, later. But, even if you cannot take the credit, you may be able to take an exclusion or deduction for the dependent care benefits.

Dependent care benefits. Dependent care benefits include:

- Amounts your employer paid directly to either you or your care provider for the care of your qualifying person while you work,
- 2. The fair market value of care in a daycare facility provided or sponsored by your employer, and
- 3. Pre-tax contributions you made under a dependent care flexible spending arrangement.

Your salary may have been reduced to pay for these benefits. If you received benefits as an employee, they should be shown in box 10 of your Form W-2, Wage and Tax Statement. See <u>Statement for employee</u>, later. Benefits you received as a partner should be shown in box 13 of your Schedule K-1 (Form 1065) with code O.

Enter the amount of these benefits on Form 2441, line 12.

Exclusion or deduction. If your employer provides dependent care benefits under a qualified plan, you may be able to exclude these benefits from your income. Your employer can tell you whether your benefit plan qualifies. To claim the exclusion, you must complete Part III of Form 2441. You cannot use Form 1040EZ.

If you are self-employed and receive benefits from a qualified dependent care benefit plan, you are treated as both employer and employee. Therefore, you would not get an exclusion from wages. Instead, you would get a deduction on Form 1040, Schedule C, line 14; Schedule E, line 18 or 28; or Schedule F, line 17. To claim the deduction, you must use Form 2441.

The amount you can exclude or deduct is limited to the smallest of:

- 1. The total amount of dependent care benefits you received during the year,
- 2. The total amount of qualified expenses you incurred during the year,
- 3. Your earned income,
- 4. Your spouse's earned income, or
- 5. \$5,000 (\$2,500 if married filing separately).

Figuring earned income. The definition of earned income for the exclusion or deduction is the same as the definition used when figuring the credit except that:

- Earned income for the exclusion or deduction does not include any dependent care benefits you receive, and
- You can elect to include nontaxable combat pay in earned income for the exclusion or deduction even if you did not choose to include it in earned income for

Publication 503 (2010)

the credit for child and dependent care expenses or the earned income credit.

Statement for employee. Your employer must give you a Form W-2 (or similar statement), showing in box 10 the total amount of dependent care benefits provided to you during the year under a qualified plan. Your employer will also include any dependent care benefits over \$5,000 in your wages shown on your Form W-2 in box 1.

Effect of exclusion. If you exclude dependent care benefits from your income, the amount of the excluded benefits:

- 1. Is not included in your work-related expenses, and
- 2. Reduces the dollar limit, discussed later.

Earned Income Limit

The amount of work-related expenses you use to figure your credit cannot be more than:

- 1. Your earned income for the year, if you are single at the end of the year, or
- 2. The smaller of your or your spouse's earned income for the year, if you are married at the end of the year.

Earned income for the purposes of figuring the credit is defined under *Earned Income Test*, earlier.



For purposes of item (2), use your spouse's earned income for the entire year, even if you were married for only part of the year.

Example. You remarried on December 3. Your earned income for the year was \$18,000. Your new spouse's earned income for the year was \$2,000. You paid work-related expenses of \$3,000 for the care of your 5-year-old child and qualified to claim the credit. The amount of expenses you use to figure your credit cannot be more than \$2,000 (the smaller of your earned income or that of your spouse).

Separated spouse. If you are legally separated or married and living apart from your spouse (as described under *Joint Return Test*, earlier), you are not considered married for purposes of the earned income limit. Use only your income in figuring the earned income limit.

Surviving spouse. If your spouse died during the year and you file a joint return as a surviving spouse, you are not considered married for purposes of the earned income limit. Use only your income in figuring the earned income limit.

Community property laws. Disregard community property laws when you figure earned income for this credit.

Self-employment earnings. If you are self-employed, include your net earnings in earned income. For purposes of the child and dependent care credit, net earnings from self-employment generally means the amount from Schedule SE (either Section A or Section B), line 3, minus any deduction for self-employment tax on Form 1040, line 27.

You must also add back any self-employed health insurance deduction (Form 1040 or Form 1040NR, line 29), you subtracted on Schedule SE, line 3. Include your self-employment earnings in earned income, even if they are less than \$400 and you did not file Schedule SE.

Clergy or church employee. If you are a member of the clergy or a church employee, see the instructions for Form 2441 for details.

Statutory employee. If you filed Schedule C or C-EZ to report income as a statutory employee, also include as earned income the amount from line 1 of that Schedule C or C-EZ.

Net loss. You must reduce your earned income by any net loss from self-employment.

Optional method if earnings are low or a net loss. If your net earnings from self-employment are low or you have a net loss, you may be able to figure your net earnings by using an optional method instead of the regular method. Get Publication 334, Tax Guide for Small Business, for details. If you use an optional method to figure net earnings for self-employment tax purposes, include those net earnings in your earned income for this credit. In this case, subtract any deduction you claimed on Form 1040, line 27, from the total of the amounts on Schedule SE, Section B, lines 3 and 4b, to figure your net earnings. You must also add back any self-employed health insurance deduction (Form 1040 or Form 1040NR, line 29), you subtracted on Schedule SE, line 3.

Student-spouse or spouse not able to care for self. Your spouse who is either a full-time student or not able to care for himself or herself is treated as having earned income. His or her earned income for each month is considered to be at least \$250 if there is one qualifying person in your home, or at least \$500 if there are two or more.

Spouse works. If your spouse works during that month, use the higher of \$250 (or \$500) or his or her actual earned income for that month.

Spouse qualifies for part of month. If your spouse is a full-time student or not able to care for himself or herself for only part of a month, the full \$250 (or \$500) still applies for that month.

Both spouses qualify. If, in the same month, both you and your spouse are either full-time students or not able to care for yourselves, only one spouse can be considered to have this earned income of \$250 (or \$500) for that month.

Example. Jim works and keeps up a home for himself and his wife Sharon. Because of an accident, Sharon is not able to care for herself for 11 months during the tax year.

During the 11 months, Jim pays \$3,300 of work-related expenses for Sharon's care. These expenses also qualify as medical expenses. Their adjusted gross income is \$29,000 and the entire amount is Jim's earned income.

Jim and Sharon's earned income limit is the smallest of the following amounts.

Jim and Sharon's Earned Income Limit

1) Work-related expenses Jim paid \$ 3,300

2) Jim's earned income	\$ 29,000
Income considered earned by Sharon	
(11 × \$250)	\$ 2,750

Jim and Sharon can use \$2,750 to figure the credit and treat the balance of \$550 (\$3,300 - \$2,750) as a medical expense. However, if they use the \$3,300 first as a medical expense, they cannot use any part of that amount to figure the credit.

Dollar Limit

There is a dollar limit on the amount of your work-related expenses you can use to figure the credit. This limit is \$3,000 for one qualifying person, or \$6,000 for two or more qualifying persons.



If you paid work-related expenses for the care of two or more qualifying persons, the \$6,000 limit does not need to be divided equally among them.

For example, if your work-related expenses for the care of one qualifying person are \$3,200 and your work-related expenses for another qualifying person are \$2,800, you can use the total, \$6,000, when figuring the credit.

Yearly limit. The dollar limit is a yearly limit. The amount of the dollar limit remains the same no matter how long, during the year, you have a qualifying person in your household. Use the \$3,000 limit if you paid work-related expenses for the care of one qualifying person at any time during the year. Use \$6,000 if you paid work-related expenses for the care of more than one qualifying person at any time during the year.

Example 1. You pay \$500 a month for after-school care for your son. He turned 13 on May 1 and is no longer a qualifying person. You can use the \$2,000 of expenses for his care January through April to figure your credit because it is not more than the \$3,000 yearly limit.

Example 2. In July of this year, to permit your spouse to begin a new job, you enrolled your 3-year-old daughter in a nursery school that provides preschool childcare. You paid \$300 per month for the childcare. You can use the full \$1,800 you paid ($$300 \times 6$ months$) as qualified expenses because it is not more than the \$3,000 yearly limit.

Reduced Dollar Limit

If you received dependent care benefits that you exclude or deduct from your income, you must subtract that amount from the dollar limit that applies to you. Your reduced dollar limit is figured in Part III of Form 2441. See <u>Dependent Care Benefits</u>, earlier, for information on excluding or deducting these benefits.

Example. George is a widower with one child and earns \$24,000 a year. He pays work-related expenses of \$2,900 for the care of his 4-year-old child and qualifies to claim the credit for child and dependent care expenses. His employer pays an additional \$1,000 under a qualified dependent care benefit plan. This \$1,000 is excluded from George's income.

Although the dollar limit for his work-related expenses is \$3,000 (one qualifying person), George figures his credit on only \$2,000 of the \$2,900 work-related expenses he paid. This is because his dollar limit is reduced as shown next.

George's Reduced Dollar Limit

1)	Maximum allowable expenses for one	
	qualifying person	\$3,000
2)	Minus: Dependent care benefits George	
	excludes from income	-1,000
3)	Reduced dollar limit on expenses George	
	can use for the credit	\$2,000

Amount of Credit

To determine the amount of your credit, multiply your work-related expenses (after applying the earned income and dollar limits) by a percentage. This percentage depends on your adjusted gross income shown on Form 1040, line 38; Form 1040A, line 22; or Form 1040NR, line 37. The following table shows the percentage to use based on adjusted gross income.

IF your	adjusted	d gross income is:	THEN the
Over:		But not over:	percentage is:
\$ 0	_	\$15,000	35%
15,000	_	17,000	34%
17,000	_	19,000	33%
19,000	_	21,000	32%
21,000	_	23,000	31%
23,000	_	25,000	30%
25,000	_	27,000	29%
27,000	_	29,000	28%
29,000	_	31,000	27%
31,000	_	33,000	26%
33,000	_	35,000	25%
35,000	_	37,000	24%
37,000	_	39,000	23%
39,000	_	41,000	22%
41,000	_	43,000	21%
43,000	_	No limit	20%

To qualify for the credit, you must have 1 or more qualifying persons. You should show the expenses for each person in column (c) of line 2. However, it is possible a qualifying person could have no expenses and a second person could have expenses exceeding \$3,000. You should list -0- for the one person and the actual amount for the second person. The \$6,000 limit would still be used to compute your credit unless you already excluded or deducted, in Part III, certain dependent care benefits paid to you (or on your behalf) by your employer.

Example. Roger and Megan Paris have 2 qualifying children. They received \$1,000 of dependent care benefits from Megan's employer during 2010, but they incurred a total of \$19,500 of child and dependent care expenses. They complete Part III of Form 2441 to exclude the \$1,000 from their taxable income (offsetting \$1,000 of their expenses). Roger and Megan continue to line 27 to compute the amount for a credit against their tax from the remaining \$18,500 of expenses.

Line 30 tells them to complete line 2 without including any dependent care benefits. They proceed to enter the following on line 2.

(a) Qualifying pe	erson's name Last	(b) Qualifying person's social security number	(c) Qualified expenses you incurred and paid in 2010 for the person listed in column (a)
Susan	Paris	123-00-6789	-0-
James	Paris	987-00-4321	18,500.00

All of Susan's expenses were covered by the \$1,000 of employer provided dependent care benefits, however, their son James has special needs and his expenses have not been fully considered. Line 3 imposes a \$5,000 limit for two or more children (\$6,000 limit, minus \$1,000 already offset = \$5,000) and Roger and Megan continue to complete the form.

Note. Even though line 2 indicates one of the Paris's children did not have any dependent care expenses, it does not change the fact that they had 2 qualifying children for the purposes of Form 2441.

Payments for prior year's expenses. If you had work-related expenses in 2009 that you paid in 2010, you may be able to increase the credit on your 2010 return. Attach a statement to your form showing how you figured the additional amount from 2009. Then enter "CPYE" (Credit for Prior Year Expenses) and the amount of the credit on the dotted line next to line 9 on Form 2441. Also enter the name and taxpayer identification number of the person for whom you paid the prior year's expenses. Then add this credit to the amount on line 9, and replace the amount on line 9 with the total. See Worksheet A, later.

Example. In 2009, Sam and Kate had childcare expenses of \$2,600 for their 12-year-old child. Of the \$2,600, they paid \$2,000 in 2009 and \$600 in 2010. Their adjusted gross income for 2009 was \$30,000. Sam's earned income of \$14,000 was less than Kate's earned income. A credit for their 2009 expenses paid in 2010 is not allowed in 2009. It is allowed for the 2010 tax year, but they must use their adjusted gross income for 2009 to compute the amount. The worksheet they used to figure this credit is shown later.

Sam and Kate add the \$162 from line 13 of this worksheet to their 2010 credit and enter the total on their Form 2441, line 9. They enter "CPYE \$162" and their child's name and SSN in the space to the left of line 9.

How To Claim the Credit

To claim the credit, you can file Form 1040, Form 1040A, or Form 1040NR. You cannot claim the credit on Form 1040EZ or Form 1040NR-EZ.

Form 1040, Form 1040A, or Form 1040NR. You must complete Form 2441 and attach it to your Form 1040, Form 1040A, or Form 1040NR. Enter the credit on your Form 1040, line 48, Form 1040A, line 29, or Form 1040NR, line 46

Limit on credit. The amount of credit you can claim is limited to your regular tax (after reduction by any allowable

foreign tax credit) plus your alternative minimum tax, if any. For more information, see the instructions for Form 2441.

Tax credit not refundable. You cannot get a refund for any part of the credit that is more than this limit.



Recordkeeping. You should keep records of your work-related expenses. Also, if your dependent or spouse is not able to care for himself or

herself, your records should show both the nature and length of the disability. Other records you should keep to support your claim for the credit are described under <u>Provider Identification Test</u>, earlier.

Employment Taxes for Household Employers

If you pay someone to come to your home and care for your dependent or spouse, you may be a household employer. If you are a household employer, you will need an employer identification number (EIN) and you may have to pay employment taxes. If the individuals who work in your home are self-employed, you are not liable for any of the taxes discussed in this section. Self-employed persons who are in business for themselves are not household employees. Usually, you are not a household employer if the person who cares for your dependent or spouse does so at his or her home or place of business.

If you use a placement agency that exercises control over what work is done and how it will be done by a babysitter or companion who works in your home, the worker is not your employee. This control could include providing rules of conduct and appearance and requiring regular reports. In this case, you do not have to pay employment taxes. But, if an agency merely gives you a list of sitters and you hire one from that list, and pay the sitter directly, the sitter may be your employee.

If you have a household employee, you may be subject to:

- 1. Social security and Medicare taxes,
- 2. Federal unemployment tax, and
- 3. Federal income tax withholding.

Social security and Medicare taxes are generally withheld from the employee's pay and matched by the employer. Federal unemployment (FUTA) tax is paid by the employer only and provides for payments of unemployment compensation to workers who have lost their jobs. Federal income tax is withheld from the employee's total pay if the employee asks you to do so and you agree.

For more information on a household employer's tax responsibilities, see Publication 926 and Schedule H (Form 1040) and its instructions.

State employment tax. You may also have to pay state unemployment tax. Contact your state unemployment tax office for information. You should also find out whether you need to pay or collect other state employment taxes or carry worker's compensation insurance. A list of state unemployment tax agencies, including addresses and phone numbers, is in Publication 926.

Examples

The following examples show how to figure the credit for child and dependent care expenses. Filled-in Form 2441 (filed with Forms 1040A and 1040) that illustrates *Examples 1 and 2* are shown after the examples.

Example 1. Childcare — Two Children

Jerry and Ann Jones are married and keep up a home for their two preschool children, ages 2 and 4. They claim their children as dependents and file a joint return using Form 1040A. Their adjusted gross income (AGI) is \$27,500. Jerry earned \$12,500 and Ann earned \$15,000.

During the year, they pay work-related expenses of \$3,000 for childcare for their son Daniel at a neighbor's home and \$3,200 for childcare for their daughter Amy at Pine Street Nursery School.

They figure their credit on Form 2441 as follows.

1)	Childcare provided by their neighbor	\$ 3,000
2)	Childcare provided by the nursery school	+3,200
3)	Total work-related expenses	\$ 6,200
4)	Dollar limit	
5)	Lesser of expenses paid (\$6,200) or dollar limit	
,	(\$6,000)	\$ 6,000

6)	Percentage for AGI of \$27,500 (28%)	.28
7)	Multiply the amount on line 5 by the percentage on	
	line 6 (\$6,000 x .28)	\$ 1,680
8)	Enter the amount from line 28 of Form 1040A	\$ 151
9)	Credit (Enter the smaller of line 7 or line 8)	\$ 151

The amount of credit they can claim is limited to their tax, \$151.

Example 2. Dependent Care Benefits

Joan Thomas is divorced and has two dependent children, ages 3 and 9. She works at ACME Computers. Her adjusted gross income (AGI) (shown on her Form 1040, line 38) is \$29,000, and the entire amount is earned income.

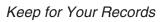
Joan's younger child (Susan) stays at her employer's on-site childcare center while she works. The benefits from this childcare center qualify to be excluded from her income. Her employer reports the value of this service as \$3,000 for the year. This \$3,000 is shown on her Form W-2 in box 10, but is not included in taxable wages in box 1.

A neighbor cares for Joan's older child (Seth) after school, on holidays, and during the summer. She pays her neighbor \$2,400 for this care.

Joan figures her credit on Form 2441 as follows.

1) 2)	Work-related expenses Joan paid \$ Dollar limit (2 or more qualified individuals) \$	
3)	Minus: Dependent care benefits excluded from	•
	Joan's income	_3,000
4)	Reduced dollar limit	3,000
5)	Lesser of expenses paid (\$2,400) or dollar limit	
,	(\$3,000)	2,400
6)	Percentage for AGI of \$29,000 (28%)	.28
7)	Multiply the amount on line 5 by the percentage on	
	line 6 (\$2,400 x .28)	672
8)	Enter the amount from Form 1040, line 46 \$	
9)	Enter the amount from Form 1040, line 47	0
1Ó)	Subtract line 9 from line 8 \$	973
11)	Credit (Enter the smaller of line 7 or line 10) \$	672

Worksheet A. Worksheet for 2009 Expenses Paid in 2010





Use this worksheet to figure the credit you may claim for 2009 expenses paid in 2010.

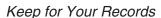
1.	Enter your 2009 qualified expenses paid in 2009	1.	
2.	Enter your 2009 qualified expenses paid in 2010	2.	
3.	Add the amounts on lines 1 and 2	3.	
4.	Enter \$3,000 if care was for one qualifying person (\$6,000 if for two or more)	4.	
5.	Enter any dependent care benefits received for 2009 and excluded from your income (from your	•	
	2009 Form 2441, line 28)	5.	
6.	Subtract the amount on line 5 from the amount on line 4 and enter the result	6.	
7.	Compare your earned income for 2009 and your spouse's earned income for 2009 and enter the		
	smaller amount	7.	
8.	Compare the amounts on lines 3, 6, and 7 and enter the smallest amount	8.	
9.	Enter the amount on which you figured the credit for 2009 (from line 6 of your 2009 Form 2441).	9.	
10.	Subtract the amount on line 9 from the amount on line 8 and enter the result. If zero or less, stop		
	here. You cannot increase your credit by any previous year's expenses	10.	
11.	Enter your 2009 adjusted gross income (from your 2009 Form 1040, line 38, Form 1040A, line		
	22, or Form 1040NR, line 36)	11.	
12.	Find your 2009 adjusted gross income in the table below and enter the corresponding decimal		
	amount here	12.	

IF your 2009	adjuste	d gross income is:	THEN the decimal
Over:		But not over:	amount is:
\$ 0		\$15,000	.35
15,000		17,000	.34
17,000		19,000	.33
19,000		21,000	.32
21,000		23,000	.31
23,000		25,000	.30
25,000	_	27,000	.29
27,000		29,000	.28
29,000		31,000	.27
31,000	_	33,000	.26
33,000	_	35,000	.25
35,000	_	37,000	.24
37,000	_	39,000	.23
39,000	_	41,000	.22
41,000	_	43,000	.21
43,000	_	No limit	.20

- 13. Multiply line 10 by line 12. Add this amount to your 2010 credit and enter the total on line 9 of your 2010 Form 2441. Enter the following on the dotted line next to line 9 of Form 2441:
 - "CPYE"
 - The amount of this credit for a prior year's expenses

Also, attach a statement to your tax return showing the name and taxpayer identification number of the person for whom you paid the prior year's expenses and how you figured the credit. 13.

Worksheet A. Filled-in Worksheet for 2009 Expenses Paid in 2010





Use this worksheet to figure the credit you may claim for 2009 expenses paid in 2010.

1	Enter your 2000 qualified expenses paid in 2000	1	\$2,000
1.	Enter your 2009 qualified expenses paid in 2009	1.	
2.	Enter your 2009 qualified expenses paid in 2010	2.	600
3.	Add the amounts on lines 1 and 2	3.	2,600
4.	Enter \$3,000 if care was for one qualifying person (\$6,000 if for two or more)	4.	3,000
5.	Enter any dependent care benefits received for 2009 and excluded from your income (from 2009 Form		
	2441, line 28)	5.	0
6.	Subtract the amount on line 5 from the amount on line 4 and enter the result	6.	3,000
7.	Compare your earned income for 2009 and your spouse's earned income for 2009 and enter the		
	smaller amount	7.	14,000
8.	Compare the amounts on lines 3, 6, and 7 and enter the smallest amount	8.	2,600
9.	Enter the amount on which you figured the credit for 2009 (from line 6 of your 2009 Form 2441)	9.	2,000
10.	Subtract the amount on line 9 from the amount on line 8 and enter the result. If zero or less, stop here.		
	You cannot increase your credit by any previous year's expenses	10.	600
11.	Enter your 2009 adjusted gross income (from your 2009 Form 1040, line 38, Form 1040A, line 22, or		
	Form 1040NR, line 36)	11.	30,000
12.	Find your 2009 adjusted gross income in the table below and enter the corresponding decimal amount		
	here here	12.	.27

IF your 2009	THEN the decima		
Over		But not over	amount is:
\$ 0	_	\$15,000	.35
15,000	_	17,000	.34
17,000	_	19,000	.33
19,000	_	21,000	.32
21,000	_	23,000	.31
23,000	_	25,000	.30
25,000	_	27,000	.29
27,000	_	29,000	.28
29,000	_	31,000	.27
31,000	_	33,000	.26
33,000	_	35,000	.25
35,000	_	37,000	.24
37,000	_	39,000	.23
39,000	_	41,000	.22
41,000	_	43,000	.21
43,000	_	No limit	.20

- 13. Multiply line 10 by line 12. Add this amount to your 2010 credit and enter the total on line 9 of your 2010 Form 2441. Enter the following on the dotted line next to line 9 of Form 2441:
 - "CPYE"
 - The amount of this credit for a prior year's expenses

Also, attach a statement to your tax return showing the name and taxpayer identification number of the person for whom you paid the prior year's expenses and how you figured the credit. 13.

\$162

Form **2441**

Child and Dependent Care Expenses

1040 1040A 1040NR 2441

OMB No. 1545-0074

2010
Attachment Sequence No. 21

Department of the Treasury Internal Revenue Service (99)

► Attach to Form 1040A, or Form 1040NR.

► See separate instructions.

Name(s) shown on returnYour social security numberJerry & Ann Jones246-00-2468

Jerry	& Ann Jones							246-00-2468	
Part				ovided the Care—You viders, see the instruction		olete this p	art.		
1	(a) Care provide name	ler's	(number, street, a	(b) Address pt. no., city, state, and ZIP code)	(c) Identifying r (SSN or El		(d) Amount pai (see instructions	
Sue S	imith		413 Maple Street, Any	 town PA 18605		132-00-54	167	3,000	
0400	1111211		110 1110 0 0 0 0 0 0 0 0 0 0 0 0 0 0 0	7,000,171,10000		102 00 0	107	2,200	
Pine S	Street Nurse	y School	706 Pine Street, Anyt	cown, PA 18605		10-67543	321	3,200	
see th	ne instruction	e was prov s for Form	1040, line 59, or Form		→ Comp	lete only Pa lete Part III o, you canno	on the ba	ack next.	etails,
Part			d and Dependent Ca	<u> </u>	116 1				
2	Information			If you have more than two				CUCTIONS. Qualified expenses	VOLL
	Firs	• • •	Qualifying person's name	Last	(b) Qualifying p security r		incur	red and paid in 2010 i	for the
_ Dani	iel		Jones		123-00-	9876		3,000	
Amy	,		Jones		123-00-	6789		3,200	
3		ounts in c		ot enter more than \$3,000				0,200	
	person or \$ from line 31	6,000 for	two or more persons.	If you completed Part III,		mount 3		6,000	
4			come. See instructions			4		12,500	
5				arned income (if your spo ers, enter the amount fron				15,000	
6 7	Enter the	amount f	line 3, 4, or 5 rom Form 1040, line rm 1040NR, line 37		27,500	6		6,000	
8				low that applies to the am					
	If line		Butter	If line 7 is:					
	Over	But not over	Decimal amount is	But not Over over	Decima amount				
	\$	0-15,000	.35	\$29,000—31,000	.27				
	15,00	0-17,000	.34	31,000-33,000	.26				
	17,00	0-19,000	.33	33,000-35,000	.25	8		Χ.	28
		0-21,000	.32	35,000—37,000	.24				
	21,00	0-23,000	.31	37,000—39,000	.23				
	•	0-25,000	.30	39,000-41,000	.22				
	•	0-27,000	.29	41,000—43,000	.21				
9	Multiply line	-	.28 decimal amount on line	43,000—No limit e 8. If you paid 2009 expe	.20 enses in 201				
40	the instruct					9		1,680	
10	Limit Works	sheet in the	ter the amount from the instructions	10	15				
11				nses. Enter the smaller of line 29; or Form 1040NR,			ı	151	

For Paperwork Reduction Act Notice, see your tax return instructions.

Cat. No. 11862M

Form **2441** (2010)

Form **2441**

Child and Dependent Care Expenses

1040A 1040A 1040NR 2441

OMB No. 1545-0074

2010

Department of the Treasury Internal Revenue Service (99) ► Attach to Form 1040, Form 1040A, or Form 1040NR.

► See separate instructions.

Attachment Sequence No. **21**

Name(s) shown on return Your social security number Joan Thomas 559-00-3436 Persons or Organizations Who Provided the Care—You must complete this part. Part I (If you have more than two care providers, see the instructions.) (a) Care provider's (b) Address (c) Identifying number (d) Amount paid (number, street, apt. no., city, state, and ZIP code) (SSN or EIN) (see instructions) 240-00-3811 Pat Green 12 Ash Avenue, Hometown, TX 75240 2,400 ACME Computers (See W-2) Complete only Part II below. Did you receive No dependent care benefits? Complete Part III on the back next. Yes Caution. If the care was provided in your home, you may owe employment taxes. If you do, you cannot file Form 1040A. For details, see the instructions for Form 1040, line 59, or Form 1040NR, line 58. Part II Credit for Child and Dependent Care Expenses Information about your qualifying person(s). If you have more than two qualifying persons, see the instructions. (c) Qualified expenses you (a) Qualifying person's name (b) Qualifying person's social incurred and paid in 2010 for the security number Last First person listed in column (a) Seth Thomas 559-00-1234 2.400 Susan Thomas 559-00-5678 Add the amounts in column (c) of line 2. Do not enter more than \$3,000 for one qualifying person or \$6,000 for two or more persons. If you completed Part III, enter the amount 3 2,400 Enter your **earned income**. See instructions 4 29.000 If married filing jointly, enter your spouse's earned income (if your spouse was a student or was disabled, see the instructions); all others, enter the amount from line 4 5 29,000 Enter the **smallest** of line 3, 4, or 5 6 2,400 7 Enter the amount from Form 1040, line 38; Form 1040A, line 22; or Form 1040NR, line 37. 7 29000 8 Enter on line 8 the decimal amount shown below that applies to the amount on line 7 If line 7 is: If line 7 is: **But not Decimal But not Decimal** Over amount is Over amount is over over \$0 - 15,000.35 \$29,000-31,000 .27 15,000-17,000 .34 31,000 - 33,000.26 Х. 28 17,000-19,000 .33 33,000-35,000 .25 8 19,000-21,000 .32 35,000 - 37,000.24 .31 21,000-23,000 37,000-39,000 .23 23,000-25,000 .30 39,000-41,000 .22 25,000-27,000 .29 41.000 - 43.000.21 27.000 - 29.000.28 43.000 - No limit .20 Multiply line 6 by the decimal amount on line 8. If you paid 2009 expenses in 2010, see 9 672 Tax liability limit. Enter the amount from the Credit 10 Limit Worksheet in the instructions. 10 Credit for child and dependent care expenses. Enter the smaller of line 9 or line 10 here and on Form 1040, line 48; Form 1040A, line 29; or Form 1040NR, line 46 . . . 11 672

For Paperwork Reduction Act Notice, see your tax return instructions.

Form **2441** (2010)

Cat. No. 11862M

Form 2441 (2010) Page **2**

Pai	t III Dependent Care Benefits			
12	Enter the total amount of dependent care benefits you received in 2010. Amounts you received as an employee should be shown in box 10 of your Form(s) W-2. Do not include amounts reported as wages in box 1 of Form(s) W-2. If you were self-employed or a partner, include amounts you received under a dependent care assistance program from your sole proprietorship or partnership	12	3,000	
13	Enter the amount, if any, you carried over from 2009 and used in 2010 during the grace period. See instructions	13	2,000	
15 16	Enter the amount, if any, you forfeited or carried forward to 2011. See instructions	14 15	3,000)
18	Enter the smaller of line 15 or 16	-		
	 If married filing jointly, enter your spouse's earned income (if your spouse was a student or was disabled, see the instructions for line 5). If married filing separately, see 	_		
20	• All others, enter the amount from line 18. Enter the smallest of line 17, 18, or 19			
21	Enter \$5,000 (\$2,500 if married filing separately and you were required to enter your spouse's earned income on line 19)			
22	Is any amount on line 12 from your sole proprietorship or partnership? (Form 1040A filers go to line 25.) No. Enter -0	-		
	☐ Yes. Enter the amount here	22	-0-	
23	Subtract line 22 from line 15		-	
	Deductible benefits. Enter the smallest of line 20, 21, or 22. Also, include this amount on the appropriate line(s) of your return. See instructions	24	-0-	
25	Excluded benefits. Form 1040 and 1040NR filers: If you checked "No" on line 22, enter the smaller of line 20 or 21. Otherwise, subtract line 24 from the smaller of line 20 or line 21. If zero or less, enter -0 Form 1040A filers: Enter the smaller of line 20 or line 21	25	3,000	
26	Taxable benefits. Form 1040 and 1040NR filers: Subtract line 25 from line 23. If zero or less, enter -0 Also, include this amount on Form 1040, line 7; or Form 1040NR, line 8. On the dotted line next to Form 1040, line 7; or Form 1040NR, line 8, enter "DCB." Form 1040A filers: Subtract line 25 from line 15. Also, include this amount on Form 1040A, line 7. In the space to the left of line 7, enter "DCB".			
	To claim the child and dependent care credit, complete lines 27 through 31 below.			
27 28	Enter \$3,000 (\$6,000 if two or more qualifying persons)	27	6,000 3,000	
29	Subtract line 28 from line 27. If zero or less, stop. You cannot take the credit. Exception. If you paid 2009 expenses in 2010, see the instructions for line 9	29	3,000	
	Complete line 2 on the front of this form. Do not include in column (c) any benefits shown on line 28 above. Then, add the amounts in column (c) and enter the total here Enter the smaller of line 29 or 30. Also, enter this amount on line 3 on the front of this form	30	2,400	
	and complete lines 4 through 11	31	2,400	(0040)

Form **2441** (2010)

How To Get Tax Help

You can get help with unresolved tax issues, order free publications and forms, ask tax questions, and get information from the IRS in several ways. By selecting the method that is best for you, you will have quick and easy access to tax help.

Contacting your Taxpayer Advocate. The Taxpayer Advocate Service (TAS) is an independent organization within the IRS. We help taxpayers who are experiencing economic harm, such as not being able to provide necessities like housing, transportation, or food; taxpayers who are seeking help in resolving tax problems with the IRS; and those who believe that an IRS system or procedure is not working as it should. Here are seven things every taxpayer should know about TAS:

- The Taxpayer Advocate Service is your voice at the IRS
- Our service is free, confidential, and tailored to meet your needs.
- You may be eligible for our help if you have tried to resolve your tax problem through normal IRS channels and have gotten nowhere, or you believe an IRS procedure just isn't working as it should.
- We help taxpayers whose problems are causing financial difficulty or significant cost, including the cost of professional representation. This includes businesses as well as individuals.
- Our employees know the IRS and how to navigate it.
 If you qualify for our help, we'll assign your case to an advocate who will listen to your problem, help you understand what needs to be done to resolve it, and stay with you every step of the way until your problem is resolved.
- We have at least one local taxpayer advocate in every state, the District of Columbia, and Puerto Rico. You can call your local advocate, whose number is in your phone book, in Pub. 1546, Taxpayer Advocate Service—Your Voice at the IRS, and on our website at www.irs.gov/advocate. You can also call our toll-free line at 1-877-777-4778 or TTY/TDD 1-800-829-4059.
- You can learn about your rights and responsibilities as a taxpayer by visiting our online tax toolkit at <u>www.taxtoolkit.irs.gov</u>. You can get updates on hot tax topics by visiting our YouTube channel at <u>www. youtube.com/tasnta</u> and our Facebook page at <u>www. facebook.com/YourVoiceAtIRS</u>, or by following our tweets at <u>www.twitter.com/YourVoiceAtIRS</u>.

Low Income Taxpayer Clinics (LITCs). The Low Income Taxpayer Clinic program serves individuals who have a problem with the IRS and whose income is below a certain level. LITCs are independent from the IRS. Most LITCs can provide representation before the IRS or in court on audits, tax collection disputes, and other issues

for free or a small fee. If an individual's native language is not English, some clinics can provide multilingual information about taxpayer rights and responsibilities. For more information, see Publication 4134, Low Income Taxpayer Clinic List. This publication is available at IRS.gov, by calling 1-800-TAX-FORM (1-800-829-3676), or at your local IRS office.

Free tax services. Publication 910, IRS Guide to Free Tax Services, is your guide to IRS services and resources. Learn about free tax information from the IRS, including publications, services, and education and assistance programs. The publication also has an index of over 100 TeleTax topics (recorded tax information) you can listen to on the telephone. The majority of the information and services listed in this publication are available to you free of charge. If there is a fee associated with a resource or service, it is listed in the publication.

Accessible versions of IRS published products are available on request in a variety of alternative formats for people with disabilities.

Free help with your return. Free help in preparing your return is available nationwide from IRS-trained volunteers. The Volunteer Income Tax Assistance (VITA) program is designed to help low-income taxpayers and the Tax Counseling for the Elderly (TCE) program is designed to assist taxpayers age 60 and older with their tax returns. Many VITA sites offer free electronic filing and all volunteers will let you know about credits and deductions you may be entitled to claim. To find the nearest VITA or TCE site, call 1-800-829-1040.

As part of the TCE program, AARP offers the Tax-Aide counseling program. To find the nearest AARP Tax-Aide site, call 1-888-227-7669 or visit AARP's website at www.aarp.org/money/taxaide.

For more information on these programs, go to IRS.gov and enter keyword "VITA" in the upper right-hand corner.



Internet. You can access the IRS website at IRS.gov 24 hours a day, 7 days a week to:

- E-file your return. Find out about commercial tax preparation and e-file services available free to eligible taxpayers.
- Check the status of your 2010 refund. Go to IRS.gov and click on Where's My Refund. Wait at least 72 hours after the IRS acknowledges receipt of your e-filed return, or 3 to 4 weeks after mailing a paper return. If you filed Form 8379 with your return, wait 14 weeks (11 weeks if you filed electronically). Have your 2010 tax return available so you can provide your social security number, your filing status, and the exact whole dollar amount of your refund.
- Download forms, including talking tax forms, instructions, and publications.
- Order IRS products online.
- Research your tax questions online.
- Search publications online by topic or keyword.

Publication 503 (2010)

- Use the online Internal Revenue Code, regulations, or other official guidance.
- View Internal Revenue Bulletins (IRBs) published in the last few years.
- Figure your withholding allowances using the withholding calculator online at www.irs.gov/individuals.
- Determine if Form 6251 must be filed by using our Alternative Minimum Tax (AMT) Assistant.
- Sign up to receive local and national tax news by email.
- Get information on starting and operating a small business.



Phone. Many services are available by phone.

- Ordering forms, instructions, and publications. Call 1-800-TAX -FORM (1-800-829-3676) to order current-year forms, instructions, and publications, and prior-year forms and instructions. You should receive your order within 10 days.
- Asking tax questions. Call the IRS with your tax questions at 1-800-829-1040.
- Solving problems. You can get face-to-face help solving tax problems every business day in IRS Taxpayer Assistance Centers. An employee can explain IRS letters, request adjustments to your account, or help you set up a payment plan. Call your local Taxpayer Assistance Center for an appointment. To find the number, go to www.irs.gov/localcontacts or look in the phone book under *United States Govern*ment, Internal Revenue Service.
- TTY/TDD equipment. If you have access to TTY/ TDD equipment, call 1-800-829-4059 to ask tax questions or to order forms and publications.
- TeleTax topics. Call 1-800-829-4477 to listen to pre-recorded messages covering various tax topics.
- Refund information. To check the status of your 2010 refund, call 1-800-829-1954 or 1-800-829-4477 (automated refund information 24 hours a day, 7 days a week). Wait at least 72 hours after the IRS acknowledges receipt of your e-filed return, or 3 to 4 weeks after mailing a paper return. If you filed Form 8379 with your return, wait 14 weeks (11 weeks if you filed electronically). Have your 2010 tax return available so you can provide your social security number, your filing status, and the exact whole dollar amount of your refund. If you check the status of your refund and are not given the date it will be issued, please wait until the next week before checking back.

• Other refund information. To check the status of a prior-year refund or amended return refund, call 1-800-829-1040.

Evaluating the quality of our telephone services. To ensure IRS representatives give accurate, courteous, and professional answers, we use several methods to evaluate the quality of our telephone services. One method is for a second IRS representative to listen in on or record random telephone calls. Another is to ask some callers to complete a short survey at the end of the call.



Walk-in. Many products and services are available on a walk-in basis.

- Products. You can walk in to many post offices, libraries, and IRS offices to pick up certain forms, instructions, and publications. Some IRS offices, libraries, grocery stores, copy centers, city and county government offices, credit unions, and office supply stores have a collection of products available to print from a CD or photocopy from reproducible proofs. Also, some IRS offices and libraries have the Internal Revenue Code, regulations, Internal Revenue Bulletins, and Cumulative Bulletins available for research purposes.
- Services. You can walk in to your local Taxpayer Assistance Center every business day for personal, face-to-face tax help. An employee can explain IRS letters, request adjustments to your tax account, or help you set up a payment plan. If you need to resolve a tax problem, have questions about how the tax law applies to your individual tax return, or you are more comfortable talking with someone in person, visit your local Taxpayer Assistance Center where you can spread out your records and talk with an IRS representative face-to-face. No appointment is necessary—just walk in. If you prefer, you can call your local Center and leave a message requesting an appointment to resolve a tax account issue. A representative will call you back within 2 business days to schedule an in-person appointment at your convenience. If you have an ongoing, complex tax account problem or a special need, such as a disability, an appointment can be requested. All other issues will be handled without an appointment. To find the number of your local office, go to www.irs.gov/localcontacts or look in the phone book under United States Government, Internal Revenue Service.



Mail. You can send your order for forms, instructions, and publications to the address below. You should receive a response within 10 days after your request is received.

Internal Revenue Service 1201 N. Mitsubishi Motorway Bloomington, IL 61705-6613

Page 20 Publication 503 (2010)



DVD for tax products. You can order Publication 1796, IRS Tax Products DVD, and obtain:

- Current-year forms, instructions, and publications.
- Prior-year forms, instructions, and publications.
- Tax Map: an electronic research tool and finding aid.
- Tax law frequently asked questions.
- Tax Topics from the IRS telephone response system.
- Internal Revenue Code—Title 26 of the U.S. Code.

- Fill-in, print, and save features for most tax forms.
- Internal Revenue Bulletins.
- Toll-free and email technical support.
- Two releases during the year.
 - The first release will ship the beginning of January 2011.
 - The final release will ship the beginning of March 2011.

Purchase the DVD from National Technical Information Service (NTIS) at www.irs.gov/cdorders for \$30 (no handling fee) or call 1-877-233-6767 toll free to buy the DVD for \$30 (plus a \$6 handling fee).

Index

Α



To help us develop a more useful index, please let us know if you have ideas for index entries. See "Comments and Suggestions" in the "Introduction" for the ways you can reach us.

Adoption:
Taxpayer identification
number
Aliens 3
Alternative minimum tax
(AMT) <u>12</u>
Amount of credit 11-12
Limit on <u>12</u>
Assistance (See Tax help)
C
Calculation of credit 9-12
Examples
Camp, overnight <u>7</u>
Care:
Dependent care benefits 2, 9,
<u>13</u>
Employer-provided benefits 9
Example calculation 13
Outside home <u>7</u>
Provider identification
Qualifying person <u>6</u>
Children:
Divorced or separated
parents <u>3</u>
Physically or mentally
disabled 3
Under age 13 <u>3</u>
Work-related expense payments to
relatives <u>7</u>
Church employee
Claiming of credit
Tests to claim credit
Clergy
Community property <u>10</u>

D
Death of spouse 8
Dependent care benefits2, 9
Earned income 9
Example calculation 13
Dependent care centers 7
Dependent defined 3
Dependents (See Qualifying person
test)
Deposits 7
Disabilities, persons with:
Dependents
Physically or mentally not able to
care for self
Spouse <u>3</u> , <u>5</u> , <u>6</u> , <u>10</u>
Divorced parents 3
Dollar limit11
Reduced dollar limit 2, 11
Domestic help 7
Due diligence 8
<u>_</u>
E
_
Earned income:
Dependent care benefits 9
For figuring credit
Not loss
Limit on 10 Net loss 10 Nonworking spouse 5
Self-employment earnings 10
Statutory employees 10
What is not5
Earned income test
Education expenses
Employer-provided dependent care benefits
Employment taxes 1, 7, 12

Exclusion from income: Employer-provided dependent care benefits
Fees 7 Figures 2 Figuring credit 9-12 Earned income 3 Examples 13 Filing status: Joint return test 8
Tests to claim credit \dots $\overline{2}$
Form 1040: Claiming the credit
Claiming the credit 2 Form 2441 12 Form 4029 5 Form 4361 5 Form W-10 8
Form W-2: Dependent care benefits 10 Form W-7 3 Free tax services 19
H Help (See Tax help)

Household services	Provider identification test $\underline{2}$, $\underline{8}$ Publications (See Tax help)	Taxes on wages (See Employment taxes)
Housekeepers <u>7</u>		Taxpayer Advocate
	Q	Taxpayer identification number (TINs)1,3
I destification of annual day	Qualifying child 3	Adoption
Identification of provider 8	Qualifying person:	Aliens
Individual taxpayer identification	Care for 6	Providers
numbers (ITINs):	Expenses not for care 6	Temporary absence
For aliens 3	Qualifying person test 3	Tests to claim credit 2-9
Inmate <u>5</u>	Tests to claim credit 2	Determination
		Earned income
J	R	Qualifying persons
Joint return test 8	Recordkeeping	Work-related expenses
Tests to claim credit \dots 2	requirements <u>12</u>	Transportation
	Reduced dollar limit 11	TTY/TDD information 19
L	Tests to claim credit2	111/100 information 13
Limits:	Refusal by provider to give	U
Amount of credit 12	information 8	•
Dollar 11	Reimbursed expenses 9	Unearned income
Earned income 10	Relatives, payments to $\dots 2, \overline{7}$	
Reduced dollar 2, 11	Religious faiths opposed to social	V
Looking for work6	security programs 5	Vacation
Losses 10		Volunteer work
	S	
M	School expenses 6	W
Married and living apart 8	Self-employed persons 10	Wages, taxes on (See Employment
Meals and lodging for	Separated parents3, 8	taxes)
housekeeper7		Withholding:
Medical expenses 9	Separated spouse	Federal income tax
Minister 10	Sick days <u>6</u>	Work-related expense test 5-7
 -	Social Security (See also	Partly work-related expenses
Missing children, photographs	Employment taxes)	Tests to claim credit
of	Religious faiths opposed to 5	Work-related expenses:
More information (See Tax help)	Social security numbers 8	Earned income limit
	Spouse:	Figuring of credit
N	Both spouses qualifying 10	Medical
Nonrefundability of credit $\underline{12}$	Death of	Paid following year 9, 12, 14
Not able to care for self:	Not able to care for self \dots 3, 5, 6,	_ <u> </u>
Qualifying person test 3	100 able to care for sell <u>5, 5, 6,</u>	Partly work-related expenses
Spouse <u>3, 5, 6, 10</u>	Qualifying person	Prepaid
	Separated 10	Recordkeeping 12
0	Student	Reimbursed
Outside of home care 7	Surviving <u>10</u>	Worksheets:
	Working 10	2009 expenses paid in 2010
P	Students:	(Worksheet A) <u>1</u> 4
Part of year:	Full-time 5	Filled in Worksheet A 15
Persons qualifying for	Spouse 5, 10	_
Work or looking for work 6	<u> </u>	
Part-time work 6	T	
Prepaid expenses 9	Tax help 19	
Prisoner 5	1 ax 11eip	
<u> </u>		

Page 22 Publication 503 (2010)

Tax Publications for Individual Taxpayers

See How To Get Tax Help for a variety of ways to get publications, including by computer, phone, and mail.

General Guides

- 1 Your Rights as a Taxpayer
- Your Federal Income Tax For Individuals
- 334 Tax Guide for Small Business (For Individuals Who Use Schedule C or C-F7
- 509 Tax Calendars for 2011
- 910 IRS Guide to Free Tax Services

Specialized Publications

- 3 Armed Forces' Tax Guide
- Tax Guide for U.S. Citizens and Resident Aliens Abroad
- 225 Farmer's Tax Guide
- 463 Travel, Entertainment, Gift, and Car Expenses
- 501 Exemptions, Standard Deduction, and Filing Information
- 502 Medical and Dental Expenses (Including the Health Coverage Tax Credit)
- 503 Child and Dependent Care Expenses
- 504 Divorced or Separated Individuals
- 505 Tax Withholding and Estimated Tax
- 514 Foreign Tax Credit for Individuals 516 U.S. Government Civilian Employees
- Stationed Abroad 517 Social Security and Other Information
- for Members of the Clergy and Religious Workers
- 519 U.S. Tax Guide for Aliens
- **521** Moving Expenses
- 523 Selling Your Home
- 524 Credit for the Elderly or the Disabled
- 525 Taxable and Nontaxable Income
- 526 Charitable Contributions
- 527 Residential Rental Property (Including Rental of Vacation Homes)
- Miscellaneous Deductions
- 530 Tax Information for Homeowners
- 531 Reporting Tip Income
- 535 Business Expenses

- 536 Net Operating Losses (NOLs) for Individuals, Estates, and Trusts
- 537 Installment Sales
- 541 Partnerships
- Sales and Other Dispositions of Assets
- 547 Casualties, Disasters, and Thefts
- 550 Investment Income and Expenses (Including Capital Gains and Losses)
- 551 Basis of Assets
- 552 Recordkeeping for Individuals
- 554 Tax Guide for Seniors
- Community Property
- Examination of Returns, Appeal Rights, 556 and Claims for Refund
- 559 Survivors, Executors, and Administrators
- 561 Determining the Value of Donated Property
- 570 Tax Guide for Individuals With Income From U.S. Possessions
- 571 Tax-Sheltered Annuity Plans (403(b) Plans) For Employees of Public Schools and Certain Tax-Exempt Organizations
- 575 Pension and Annuity Income
- Casualty, Disaster, and Theft Loss Workbook (Personal-Use Property)
- 587 Business Use of Your Home (Including Use by Daycare Providers)
- 590 Individual Retirement Arrangements (IRAs)
- 593 Tax Highlights for U.S. Citizens and Residents Going Abroad
- 594 The IRS Collection Process
- 596 Earned Income Credit (EIC)
- Tax Guide to U.S. Civil Service Retirement Benefits
- 901 U.S. Tax Treaties
- 907 Tax Highlights for Persons with Disabilities
- 908 Bankruptcy Tax Guide
- 915 Social Security and Equivalent Railroad Retirement Benefits

- 919 How Do I Adjust My Tax Withholding?
- 925 Passive Activity and At-Risk Rules
- Household Employer's Tax Guide For Wages Paid in 2011
- Tax Rules for Children and Dependents
- 936 Home Mortgage Interest Deduction
- 946 How To Depreciate Property
- 947 Practice Before the IRS and Power of Attorney
- Introduction to Estate and Gift Taxes
- The IRS Will Figure Your Tax
- Health Savings Accounts and Other Tax-Favored Health Plans
- 970 Tax Benefits for Education
- 971 Innocent Spouse Relief
- 972 Child Tax Credit
- 1542 Per Diem Rates (For Travel Within the Continental United States)
- 1544 Reporting Cash Payments of Over \$10,000 (Received in a Trade or Business)
- 1546 Taxpayer Advocate Service Your Voice at the IRS

Spanish Language Publications

- Derechos del Contribuyente 1SP 17(SP) El Impuesto Federal sobre los
- Ingresos Para Personas Fisicas 547(SP) Hechos Fortuitos Desastres y Robos
- 584(SP) Registro de Pérdidas por Hechos
 - Fortuitos (Imprevistos), Desastres y Robos (Propiedad de Uso Personal)
- 594SP El Proceso de Cobro del IRS 596SP Crédito por Ingreso del Trabajo
- 850(EN/SP) English-Spanish Glossary of Words and Phrases Used in Publications
 - Issued by the Internal Revenue Service
- Informe de Pagos en Efectivo en 1544(SP) Exceso de \$10.000 (Recibidos en una Ocupación o Negocio)

Commonly Used Tax Forms

See How To Get Tax Help for a variety of ways to get forms, including by computer, phone, and mail.

Form Number and Title

1040	U.S. Individual Income Tax Return
Sch A	Itemized Deductions

- Sch B Interest and Ordinary Dividends Sch C Profit or Loss From Business Sch C-EZ Net Profit From Business
- Sch D Capital Gains and Losses Continuation Sheet for Schedule D Sch D-1
- Sch E Supplemental Income and Loss
- Sch EIC Earned Income Credit Sch F Profit or Loss From Farming
- Sch H Household Employment Taxes Income Averaging for Farmers and Fishermen Sch J
- Sch L Standard Deduction for Certain Filers Sch M
- Making Work Pay Credit for the Elderly or the Disabled Sch R
- Sch SE Self-Employment Tax
- 1040A U.S. Individual Income Tax Return Income Tax Return for Single and 1040EZ Joint Filers With No Dependents
- 1040-ES Estimated Tax for Individuals
- 1040X Amended U.S. Individual Income Tax Return
- 2106 **Employee Business Expenses**
- 2106-EZ Unreimbursed Employee Business Expenses
 - 2210 Underpayment of Estimated Tax by Individuals, Estates, and Trusts

Form Number and Title

2441 Child and Dependent Care Expenses

2848 Power of Attorney and Declaration of Representative

2848(SP) Poder Legal y Declaración del Representante

3903 Moving Expenses

4868

4562 Depreciation and Amortization

Application for Automatic Extension of Time . To File U.S. Individual Income Tax Return

4868(SP) Solicitud de Prórroga Automática para Presentar la Declaración del Impuesto

sobre el Ingreso Personal de los Estados 4952 Investment Interest Expense Deduction

5329 Additional Taxes on Qualified Plans (Including IRAs) and Other Tax-Favored Accounts

6251 Alternative Minimum Tax-Individuals 8283 Noncash Charitable Contributions

8582 Passive Activity Loss Limitations 8606 Nondeductible IRAs

8812 Additional Child Tax Credit 8822 Change of Address 8829 Expenses for Business Use of Your Home

8863 Education Credits (American Opportunity, and Lifetime Learning Credits)

9465 Installment Agreement Request Solicitud para un Plan de Pagos a Plazos